


Pronomic PDI-20 passive Stereo DI-Box

Article number: 00058684







User Manual

Revision: *-09-2019



© 2019

This manual is protected by copyright. Any copying or reprint, even in excerpts, is only allowed with written consent of Musikhaus Kirstein GmbH. The same applies to reproduction or copying of images, even in altered form.

Content

| General safety instructions and warnings | |
|---|---|
| Product description | 3 |
| Delivery | 3 |
| Specification | 3 |
| Intended use | 4 |
| Important safety instructions | 4 |
| Usage | 4 |
| Maintenance | 5 |
| WEEE Declaration (Waste of Electrical and Electronic Equipment) | 5 |



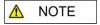
Thank you for purchasing the Pronomic PDI-20 passive DI-Box. To ensure you will be completely satisfied with this product, read and understand these manual carefully before use. Keep the manual in a safe place. The Operating Manual must be passed on to all subsequent users.



Follow the Operating Manual!




The signal word WARNING identifies hazards, which can result without precautions in serious injury.



The signal word NOTE indicates general precautions, which should be observed in handling the product.



Images used in this manual may differ slightly from the actual product, as long as it has no adverse effect on the properties and safety of the product.



All personal formulations in these instructions are to be considered gender neutral.

These operating instructions apply to persons who have been supervised or instructed in the operation of the device by a person responsible for their safety and who have proven to be able to handle the device.

⚠ WARNING

Children should be supervised to ensure that they do not play with the appliance. Do not leave the children unattended.

All information contained in this Operating Manual is accurate to the best of our knowledge and belief. Neither the author nor the publisher, however, can be held liable for damages or losses that arise in connection with the use of this Operating Manual.

Other product, brand or company designations specified in this document are possibly the trademarks of their respective owners. Compliance with all applicable copyright laws is the responsibility of the user of this document.



General safety instructions and warnings



NOTE

Place of storage and for usage:

Do not expose the instrument to the following conditions to avoid deformation, discoloration or major damage:

- Direct sunlight
- Extreme temperature or humidity
- Excessively dusty or dirty place
- Strong vibrations or shocks
- In the vicinity of magnetic fields

Interference with other electrical devices, radios and TVs nearby may experience interference cause. Operate this device in a suitable Distance to radios and televisions.



NOTE

Cleaning:

Only clean it with a soft, dry cloth.

Do not use paint thinner, solvent, cleaning fluids or chemically impregnated wipes.



NOTE

Handling:

Do not apply excessive force to the switches or controls off.

Do not put paper, metal or other objects in the device.

Then leave the device to qualified check service personnel.

Disconnect all cables before moving the instrument.



Attention:

The normal function of the product can be disturbed due to strong electromagnetic interferences. In this case, simply reset the product, to resume normal operation by following the instruction manual. If the function still does not continue smoothly you can use the product on another place.



Product description

With the PDI-20, you can turn high-impedance, unsymmetrical audio signals into symmetrical, low-impedance signals. You have the option to input from sound sources with jacks - such as an electric guitar, electric bass or keyboard - and transfer them to devices with a symmetrical XLR input like a mixer.

In addition to the symmetrical XLR output, the passive stereo DI Box from Pronomic allows you to connect an amplifier over an asymmetrical output jack. Here the asymmetrical input signal is directly passed to the asymmetrical output jack.

Delivery

- 1x Pronomic PDI-20 passive stereo DI-Box

Specification

| Pronomic PDI-20 | passive stereo DI-Box |
|-------------------|---|
| Frequency Range | 15Hz - 30kHz |
| Input Impedance | 50kΩ |
| Output Impedance | 600Ω symmetrisch |
| Connectors | two 6.35mm Jack Inputs, two 6.35mm Jack Outputs (through), two symmetric XLR- Outputs (male) |
| Ground-Lift | Ground-Lift AN/AUS |
| Stereo/Mono | Stereo/Mono button |
| Input level adapt | 2x (0dB - 20dB - 40dB) |
| Dimensions | 135 (W) x 120 (L) x 45 (H) mm |
| Weight | 670 g |



Intended use

Important safety instructions

- This electrical appliance complies with technical safety and electromagnetic compatibility standards.
- Never touch it with wet hands.
- Switch off your appliance: after use; in the event of malfunction; before cleaning it.
- Never operate your appliance when it has fallen.
- Never dismantle your appliance. An incorrectly repaired appliance can be dangerous for the user. If you encounter any problems, contact one of the Approved Service Centers in our customer service network.
- The warranty expires in case of damage caused when the product is not used as intended.
- Never use this device near bathtubs, showers or pools.

Usage

Signal Adjustment of the Input level

Input signals with high levels like keyboards can be lowered to between 20-40 dB with a selector switch.

Stereo/Mono operation

In the Stereo mode, both signals run separately through the device. Switch it on Mono, both signals will be combined.

Ground-Lift-switch

With the ground lift switch, you can disconnect the ground connection of the XLR signal, in order to avoid ground loops.

Passive DI-Box

Passive DI-Boxes need no supply voltage and do not have any preamp. With that they have a better audio signal than their active relatives.



Maintenance

Your appliance does not require any particular maintenance. However, in the event of a malfunction, **contact an Approved Service Center**.

WEEE Declaration (Waste of Electrical and Electronic Equipment)

Your product has been designed and manufactured using quality materials and components that are recyclable and reusable. The symbol means that your product must be disposed separately from household waste at the end of its service life.

Dispose of this equipment at your local collection point or recycling center.

Please help to protect the environment in which we all live.

All specifications and appearances are subject to change without notice. All information was correct at time of printing. Musikhaus Kirstein GmbH does not guarantee for the accuracy or completeness of any description, photograph or statement contained in this manual. Printed colors and specifications may vary slightly from product. Products from Musikhaus Kirstein GmbH are only sold through authorized dealer. Distributors and dealers are not agents of Musikhaus Kirstein GmbH and have no authority to bind Musikhaus Kirstein GmbH legally in any way.

්ක් KIRSTEIN.de

Musikhaus Kirstein GmbH Bernbeurener Str. 11 86956 Schongau – Germany

Telefon/Phone: 0049-8861-909494-0 Telefax/Fax: 0049-8861-909494-19

