# CLASSIC CANTABILE

# **GP-A 810**



# **User Manual**

ArtNr 00055903, 00055904 Version 01/2019

# **INFORMATION FOR YOUR SAFETY!**

#### CAUTION

The normal function of the product may be disturbed by Strong Electro Magnetic Interference. If so, simply reset the product to resume normal operation by following the owner's manual. In case the function could not resume, please use the product in other location.

Unauthorized changes or modification to this system can void the user's authority to operate this equipment.

#### PRECAUTIONS

#### PLEASE READ CAREFULLY BEFORE PROCEEDING

Please keep this manual in a safe place for future reference.

#### **Power Supply**

Please connect the designated Power Cord to an AC outlet of the correct voltage.

Do not connect it to an AC outlet of voltage other than that for which your instrument is intended.

Unplug the Power Cord when not using the instrument, or during electrical storms.

#### Connections

Before connecting the instrument to other devices, turn off the power to all units. This will help prevent malfunction and / or damage to other devices.

#### Location

Do not expose the instrument to the following conditions to avoid deformation, discoloration, or more serious damage:

- Direct sunlight
- Extreme temperature or humidity
- Excessive dusty or dirty location
- Strong vibrations or shocks
- Close to magnetic fields

#### Interference with other electrical devices

Radios and televisions placed nearby may experience reception interference. Operate this unit at a suitable distance from radios and televisions.

#### Cleaning

Clean only with a soft, dry cloth. Do not use paint thinners, solvents, cleaning fluids, or chemical-impregnated wiping cloths.

#### Handling

Do not apply excessive force to the switches or controls.

Do not let paper, metallic, or other objects into the instrument. If this happens, remove the electric plug from the outlet. Then have the instrument inspected by qualified service personnel.

Disconnect all cables before moving the instrument.

# Contents

#### Setup

Setup Guide	.4
Panel & Display Description	
Front Panel	.9
LCD Display	10
Connections	11
Power Supply	13
Adjusting the Master Volume	13
Adjusting the Brilliance	14
Playing the Demos	14
Playing the Voices	
Playing a Voice	
Playing Two Voices Simultaneously	
Playing Different Voices with Both Hands	16
Transpose	17
Piano Mode	17
Twinova1	18
Auto Accompaniment	
Auto Accompaniment Playing Only the Rhythm Tracks	19
•	
Playing Only the Rhythm Tracks	19
Playing Only the Rhythm Tracks Playing All Tracks of a Style	19 20
Playing Only the Rhythm Tracks Playing All Tracks of a Style Accompaniment Variations	19 20 20
Playing Only the Rhythm Tracks Playing All Tracks of a Style Accompaniment Variations Chord Basics	19 20 20 21
Playing Only the Rhythm Tracks.         Playing All Tracks of a Style.         Accompaniment Variations.         Chord Basics.         Adjusting the Tempo.	19 20 20 21 22
Playing Only the Rhythm Tracks.       Playing All Tracks of a Style.         Playing All Tracks of a Style.       Playing All Tracks of a Style.         Accompaniment Variations.       Playing All Tracks of a Style.         Chord Basics.       Playing the Tempo.         One Touch Setting.       Playing All Tracks of a Style.	19 20 21 22 22
Playing Only the Rhythm Tracks.       Playing All Tracks of a Style.         Playing All Tracks of a Style.       Playing All Tracks of a Style.         Accompaniment Variations.       Playing All Tracks of a Style.         Chord Basics.       Playing the Tempo.         One Touch Setting.       Playing All Tracks of a Style.         Metronome.       Playing All Tracks of a Style.	19 20 21 22 22 22
Playing Only the Rhythm Tracks.       Playing All Tracks of a Style.         Playing All Tracks of a Style.       Playing All Tracks of a Style.         Accompaniment Variations.       Playing All Tracks of a Style.         Adjusting the Tempo.       Playing All Tracks of a Style.         One Touch Setting.       Playing All Tracks of a Style.         Metronome       Playing All Tracks of a Style.         Metronome Beat.       Playing All Tracks of a Style.	19 20 21 22 22 22 23
Playing Only the Rhythm Tracks.       Playing All Tracks of a Style.         Playing All Tracks of a Style.       Playing All Tracks of a Style.         Accompaniment Variations.       Playing All Tracks of a Style.         Chord Basics.       Playing All Tracks of a Style.         Adjusting the Tempo.       Playing All Tracks of a Style.         One Touch Setting.       Playing All Tracks of a Style.         Metronome.       Playing All Tracks of a Style.         Mixer.       Playing All Tracks of a Style.	19 20 21 22 22 22 23 24
Playing Only the Rhythm Tracks.       Playing All Tracks of a Style.         Accompaniment Variations.       Playing All Tracks of a Style.         Adjusting the Tempo.       Playing All Tracks of a Style.         One Touch Setting.       Playing All Tracks of a Style.         Metronome.       Playing All Tracks of a Style.         Metronome Beat.       Playing All Tracks of a Style.         DSP Effect.       Playing All Tracks of a Style.	19 20 21 22 22 22 23 24
Playing Only the Rhythm Tracks.   Playing All Tracks of a Style.   Accompaniment Variations.   Chord Basics.   Adjusting the Tempo.   One Touch Setting.   Metronome Beat.   Mixer.   DSP Effect.   Harmony.	19 20 21 22 22 23 24 25
Playing Only the Rhythm Tracks.   Playing All Tracks of a Style.   Accompaniment Variations.   Chord Basics.   Adjusting the Tempo.   One Touch Setting.   Metronome Beat.   Mixer.   DSP Effect.   Harmony.   Function Menu	19 20 21 22 22 23 24 25 27
Playing Only the Rhythm Tracks.       Playing All Tracks of a Style.         Accompaniment Variations.       2         Chord Basics.       2         Adjusting the Tempo.       2         One Touch Setting.       2         Metronome.       2         Metronome Beat.       2         DSP Effect.       2         Harmony.       2         Function Menu       2         Tune.       2	19 20 21 22 22 23 24 25 27 27
Playing Only the Rhythm Tracks.   Playing All Tracks of a Style.   Accompaniment Variations.   Chord Basics.   Adjusting the Tempo.   One Touch Setting.   Metronome.   Metronome Beat.   Mixer.   DSP Effect.   Harmony.   Zune.   Octave.	19 20 21 22 22 23 24 25 27 27 27 27
Playing Only the Rhythm Tracks.   Playing All Tracks of a Style.   Accompaniment Variations.   Chord Basics.   Adjusting the Tempo.   One Touch Setting.   Metronome   Metronome Beat.   Mixer.   DSP Effect.   Harmony.   Z   Octave.   Touch Response.	19 20 21 22 22 23 24 25 27 27 27 27 27
Playing Only the Rhythm Tracks.   Playing All Tracks of a Style.   Accompaniment Variations.   Chord Basics.   Adjusting the Tempo.   One Touch Setting.   Metronome Beat.   Mixer.   DSP Effect.   Harmony.   Z   Octave.   Touch Response.   Chord Type.	19         20         21         22         23         24         25         27         27         27         27         27         27         27         27         27         27         27         27         27         27
Playing Only the Rhythm Tracks.   Playing All Tracks of a Style.   Accompaniment Variations.   Chord Basics.   Adjusting the Tempo.   One Touch Setting.   Metronome   Metronome Beat.   Mixer.   DSP Effect.   Harmony.   Zune.   Octave.   Touch Response.   Chord Type.   Lower Split Point.	19         20         21         22         23         24         25         27          27
Playing Only the Rhythm Tracks.   Playing All Tracks of a Style.   Accompaniment Variations.   Chord Basics.   Adjusting the Tempo.   One Touch Setting.   Metronome   Metronome Beat.   Mixer.   DSP Effect.   Harmony.   Z   Octave.   Touch Response.   Chord Type.   Lower Split Point.   Twinova Split Point / Octave.	19         20         21         22         23         24         25         27         27         27         27         27         27         27         27         27         27         27         28

Soft Pedal	
	28
Freeze	
Metronome Beat	29
Fade Time	29
MIDI Out Channel	29
Song Looping	29
Auto Power Off	29
System Time	
Bluetooth Auto Link	
Factory Reset	30
Performance Memory	24
Registering the Panel Settings	
Recalling the Memory Settings	
Selecting a Memory Bank Freezing Specific Settings	
Freezing Specific Settings	
Song Recording	
MIDI Recording	32
Prepare Recording	
Start Recording	
Stop Recording	
Play Back Recording	
Recording Settings	
· · · · · · · · · · · · · · · · · · ·	
Audio Recording	33
0	
Song	24
Play the Songs.	
Control the Song Playback	
Practice the Songs	
Bluetooth	35
Connecting USB Flash Drive	
	36
Playing	36
Saving	36
Saving Loading Formatting	36
Saving Loading Formatting	36 36
Saving Loading Formatting	36 36
Saving Loading Formatting MIDI What's MIDI?	36 36 37
Saving Loading Formatting	36 36 37
Saving Loading Formatting MIDI What's MIDI?	36 36 37 37
SavingSavingSavingSavingSodingSodingSodingSpecificationsSpecifications	36 36 37 37
SavingSaving	36 36 37 37
Saving Loading Formatting MIDI What's MIDI? Troubleshooting Specifications Appendices Voice List	36 36 37 37 37
Saving	36 36 37 37 37 38 40 40
Saving	36 36 37 37 37 38 40 51 53
Saving	36 36 37 37 37 38 40 51 53 53
Saving	36 36 37 37 38 38 40 51 53 53 54
Saving	36 36 37 37 38 38 40 51 53 53 54

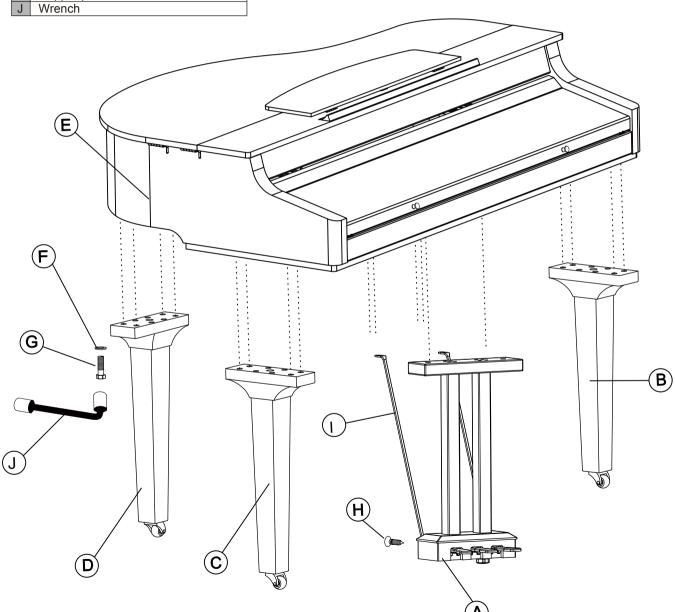
# Setup

This section contains information about setting up your instrument and preparing to play. Please read through this section carefully before turning the power on.

# Setup Guide

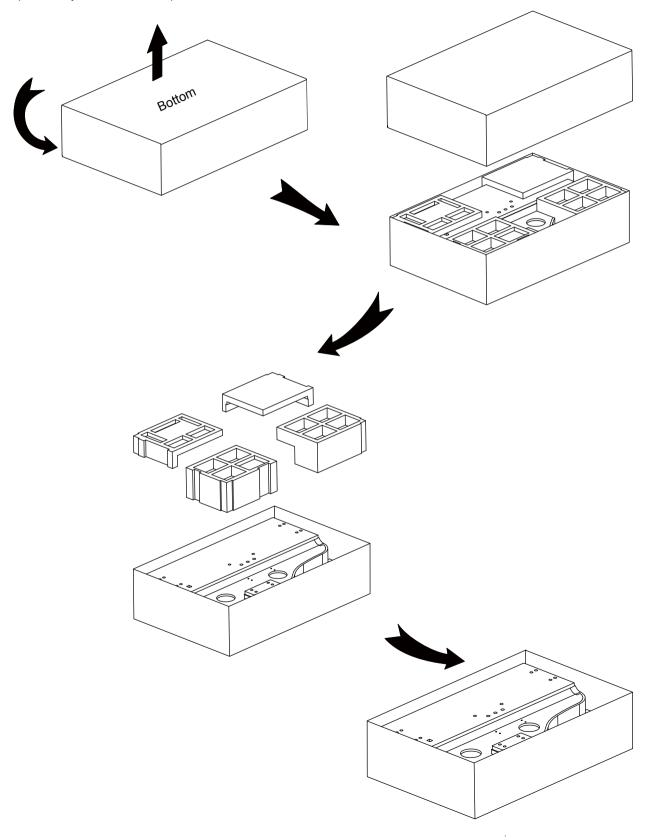
**1.** Before proceeding to assemble the stand, check that all the parts listed below are included:

	1 0 ,
Α	Pedal component
В	Right leg component
С	Left leg component
D	Rear leg component
Е	Piano body
F	Washer
G	M 12X45mm hexagonal bolt
Η	Ø 3x15mm screw
Ι	Copper pole
	Wrench



- 2. Follow the steps below to assemble the stand. You will need a Phillip's screwdriver (not supplied).
- A. Reverse the carton upside down and then place it horizontally on the floor.

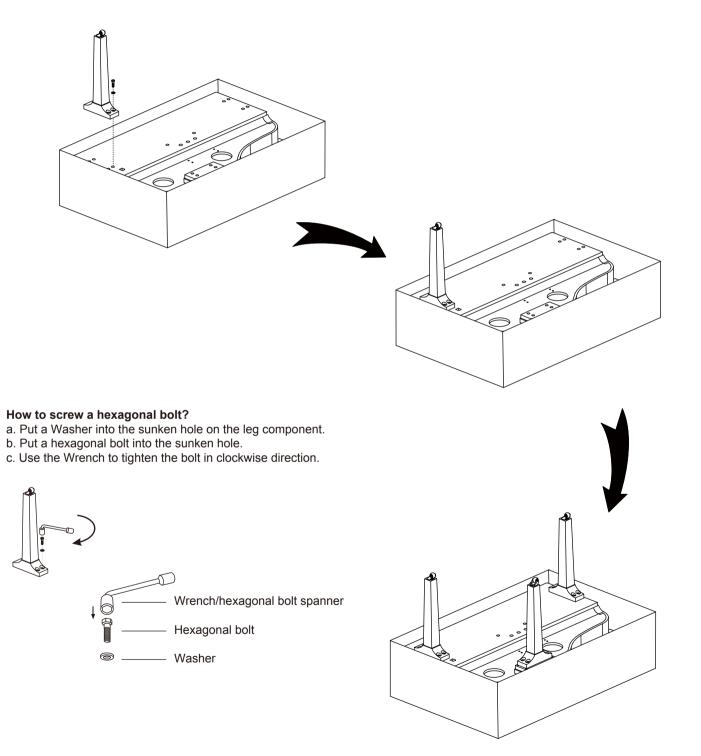
(Make sure the bottom surface is on the upside.) Then open the box, and remove the foams which are used to protect the piano body, as shown in the picture.



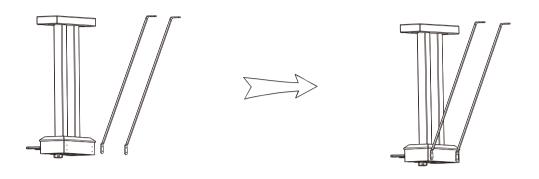
**B.** Put the Left leg component (C) on the left side of the Piano body (E). Then align the sunken hole on the Leg component to that on the Piano body.

Place a washer into this sunken hole, then use the Wrench (J) to securely tighten the Hexagonal bolt (G)(2 on each side) in clockwise direction, as shown in the picture. (Make sure the direction of the components is correct before screwing)

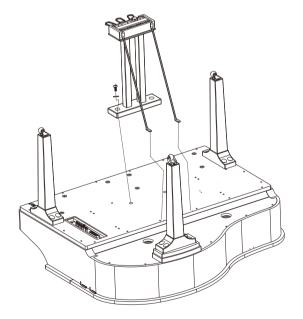
Affix the Right leg component (B) and Rear leg component (D) to the Piano body (E) in the same way.

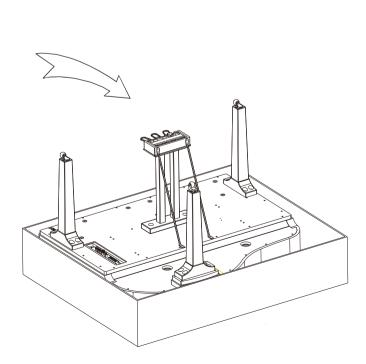


**C.** Use Screws (H) to affix the two Copper poles (I) onto the back of the Pedal component (A), as shown in the picture. (Make sure the direction of the components is correct before screwing.)



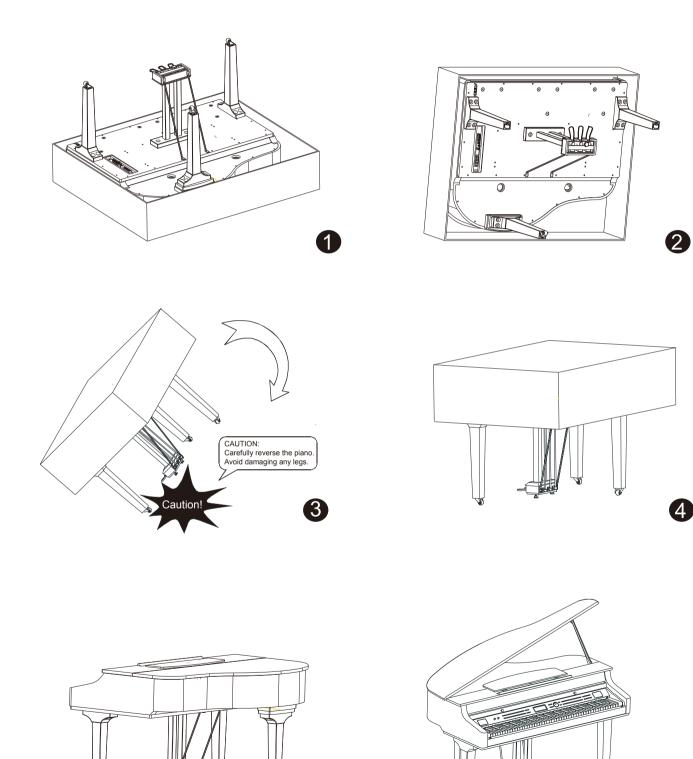
**D.** Carefully reverse the Pedal component, then affix the Pedal component and the Copper poles to the Piano body with Hexagonal bolts (G).





E. Set the piano upright, as shown in the picture. Carefully reverse the piano. Avoid damaging any legs or the pedal component.

At this point the Piano is fully assembled.

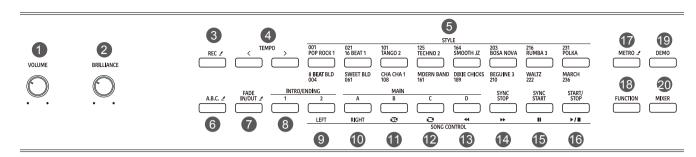


5

6

LAS

# Front Panel



#### 1. [VOLUME] Knob

Adjust the master volume.

#### 2. [BRILLIANCE] Knob

Adjust the brilliance.

#### 3. [REC] Button

USB flash drive inserted: press the button to enter Audio Recording.

USB flash drive not inserted: press the button to enter MIDI Recording.

Press and hold the button to enter the recording setting menu.

#### 4. [TEMPO +/-] Buttons

Press to edit the tempo value.

#### 5. STYLE Select Buttons

Directly set a preset style. Press a button once to select the first preset style, press it again to select the second preset style.

#### 6. [A.B.C.] Button

Press it to turn the A.B.C. function on or off. Press and hold it to enter the Chord setting menu.

#### 7. [FADE IN/OUT] Button

Press it to turn the Fade In or Fade Out on or off. Press and hold it to enter the Fade Time setting menu.

#### 8. [INTRO/ENDING 1] Button

Play the Intro or Ending pattern 1.

#### 9. [INTRO/ENDING 2] Button

In style mode: play the Intro or Ending pattern 2. In song mode: mute/activate the left hand part.

#### 10. [MAIN A] Button

In style mode: play the Main pattern A. In song mode: mute/activate the right hand part.

#### 11. [MAIN B] Button

In style mode: play the Main pattern B. In song mode: play the current song in a loop.

#### 12. [MAIN C] Button

In style mode: play the Main pattern C. In song mode: play all songs in a loop.

#### 13. [MAIN D] Button

In style mode: play the Main pattern D. In song mode: rewind the song playback. In Bluetooth mode: play the previous Bluetooth song.

#### 14. [SYNC STOP] Button

In style mode: turn the Sync Stop function on or off. In song mode: fast forward the song playback. In Bluetooth mode: play the next Bluetooth song.

#### 15. [SYNC START] Button

In style mode: turn the Sync Start function on or off. In song mode: pause the song playback. In Bluetooth mode: pause playing the Bluetooth song.

#### 16. [START/STOP] Button

Start or stop playing a song or a style. Start or stop playing a Bluetooth song.

#### 17. [METRO] Button

Press it to turn the Metronome on or off. Press and hold it to enter the Metronome setting menu.

#### 18. [FUNCTION] Button

Press it to enter the Function menu.

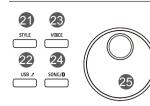
#### 19. [DEMO] Button

Press it to enter Demo mode.

#### 20. [MIXER] Button

Press it to enter the Mixer menu.

# Panel & Display Description



#### 21. [STYLE] Button

Press it to enter Style mode.

#### 22. [USB] Button

Press it to enter the USB Play menu. Press and hold it to enter the USB menu.

#### 23. [VOICE] Button

Press it to enter Voice mode.

#### 24. [SONG/ 3] Button

When Bluetooth is disabled, press it to enter Song mode. When Bluetooth is connected, press it once to enter Bluetooth mode, press it again to switch to Song mode.

#### 25. Data Dial

Adjust the parameters.

#### 26. [+/YES] Button

Increase the value. Press [+/YES] and [-/NO] together to restore default settings.

#### 27. [-/NO] Button

Decrease the value. Press [+/YES] and [-/NO] together to restore default settings.

#### 28. [BANK] Button

085 CHUR ORG

30

29

001 GRAND PN 1

28

Select a memory bank.

168 HARMNIC 1

#### 29. [FREEZE] Button

Press it to turn the Freeze function on or off. Press and hold it to enter the Freeze setting menu.

31

A NE TOUCH SET

388 STRINGS 1

TRUMPET

193 STEEL GT 1 549 BRASS 1 613 SW PAN FLU

32

#### 30. [STORE] Button

Save current panel settings to one of the memories. Press [STORE] and [M1] together to save the settings to M1.

#### **31. VOICE Select Buttons**

Directly select a preset voice. Press a button once to select the first preset voice, press it again to select the second preset voice.

#### 32. [M1]-[M6] Buttons

In memory mode: recall panel settings from one of the memories. In O.T.S. mode: recall voice settings that match the current style.

#### 33. [O.T.S.] Button

Press it to turn the One Touch Setting function on or off.

#### 34. [DUAL] Button

0.T.S.

Press it to turn the Dual function on or off.

VOICE CONTROL

HARMONY .

DSP 🖌

LOWER 🖌

37

#### 35. [PIANO] Button

Press it to enter Piano Mode.

#### 36. [LOWER] Button

Press it to turn the Lower function on or off. Press and hold it to enter the Split Point setting menu.

#### 37. [TWINOVA] Button

Press it to turn the Twinova function on or off. Press and hold it to enter the Twinova Split setting menu.

#### 38. [HARMONY] Button

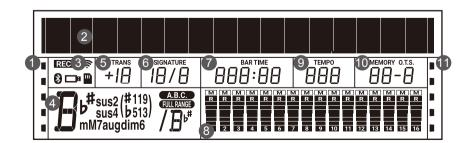
Press it to turn the Harmony function on or off. Press and hold it to enter the Harmony setting menu.

#### **39. [TRANSPOSE +/-] Buttons** Adjust the transpose value.

#### 40. [DSP] Button

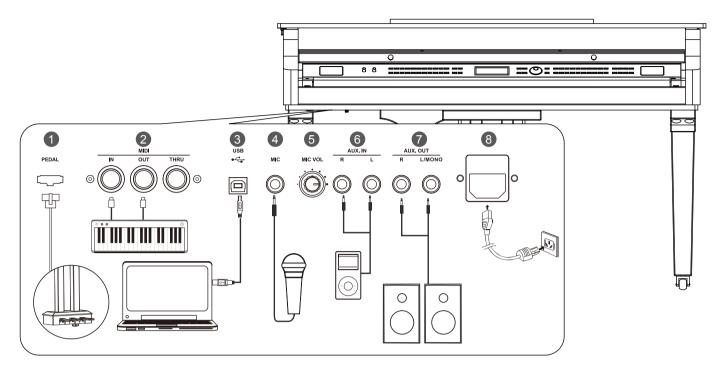
Press it to turn the DSP effect on or off. Press and hold it to enter the DSP setting menu.

# LCD Display



- 1. Function Indicators
- 2. 192x16 Dot Matrix LCD
- 3. Function Indicators
- 4. Chord
- 5. Transpose

- 7. Measure/Beat/Time
- 8. During playback, shows the MIDI Channel Volume When playback stops, shows the track Volume
- 9. Tempo
- 10. Memory/O.T.S.
- 11. Function Indicators



#### 1. PEDAL JACK

Connect the pedal component.

#### 2. MIDI OUT, MIDI IN, MIDI THRU Jacks

Use a standard MIDI cable to connect the MIDI OUT jack of the instrument to the MIDI IN jack of an external device. The instrument will transmit MIDI messages to the external device and work as a MIDI controller.

Use a standard MIDI cable to connect the MIDI IN jack of the instrument to the MIDI OUT jack of an external device. The instrument will receive MIDI messages from the external device and work as a sound source.

Use a standard MIDI cable to connect the MIDI THRU jack of the instrument to the MIDI IN jack of an external device. The instrument will relay the MIDI messages it has received from its MIDI IN to the next device.

#### 3. USB Jack

Use a standard USB cable to connect the USB jack of the instrument to the USB port of a computer. With USB, you can save a keyboard performance to the computer or use the instrument to play back music played on the computer. *Note:* 

Do not set the USB MIDI device to be both input and output simultaneously when configuring the software on your computer. Otherwise, the sound will be overlapped when playing the keyboard.

#### 4. MIC Jack

Before connecting or disconnecting a microphone, set the master volume level to minimum. Plug the microphone into the MIC jack, then adjust the master volume to an appropriate level. *Note:* 

Please unplug the microphone when it is not in use.

#### 5. MIC Volume Knob

Rotate it to adjust the input volume of the microphone.

#### 6. AUX IN Jack

The AUX IN jacks receive audio signals from an external audio source such as an MP3 or a CD player. Connect the AUX IN jacks of the instrument to the OUTPUT jack of an MP3/CD player. The instrument's speakers will play the music transmitted from the external player, and you can play along.

#### 7. AUX OUT Jack

The AUX OUT jacks deliver the output of the instrument to external audio equipment such as a keyboard amplifier, stereo sound system, mixing console, or recording interface. Connect the AUX OUT jacks of the instrument to the INPUT jack of the external audio equipment. Use the R and L jacks for stereo output or just the L jack for mono output.

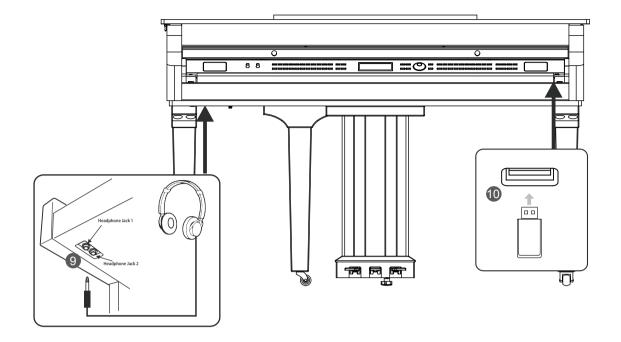
#### Notes:

**1.** Turn off the power to all devices before connecting or disconnecting external equipment.

**2.** To avoid damaging the speakers, set the master volume level to minimum before turning on the power.

#### 8. AC POWER INLET

Connect the AC power cable to this inlet.



#### 9. PHONES Jack

Plug a pair of standard stereo headphones into the PHONES jack for private practice or late-night playing. When headphones are connected, the internal speakers will be muted, and the sound can only be heard from the headphones.

#### Note:

To avoid the risk of hearing loss, do not use headphones at high volume level for a long period of time.

#### 10. USB Port

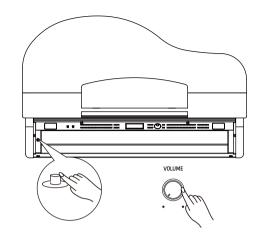
Connect a USB flash drive to the instrument to save the data you've created to the USB flash drive. You can also load files from a USB flash drive to the instrument, or use the instrument to play back files saved on USB flash drive. *Note:* 

To avoid errors or damaging the USB flash drive, do not remove it when reading or writing is in progress.

- **1.** Before connecting the power supply, please set the [POWER] switch to "OFF" and set the master volume level to minimum.
- 2. Connect the AC power cable to AC power supply jack on the rear panel.
- 3. Plug the AC power cable into an appropriate AC outlet.
- **4.** Press the [POWER] switch. The LCD will light up and display the welcome interface, indicating the instrument is powered on.
- **5.** When you are ready to turn the instrument off, press and hold the [POWER] switch for a second. The LCD light will turn off.

#### Notes:

- In order to save energy, the instrument will automatically shut down after 30 minutes when not in use. (see *Auto Power Off*).
- For your safety, please unplug the instrument when it is not in use or during a thunderstorm.



# **Adjusting the Master Volume**

Rotate the [VOLUME] knob clockwise to increase the master volume or counter-clockwise to decrease it. Adjust to set the desired volume level.

#### Note:

If the speakers do not produce sound, check if the master volume is set too low or if headphones are plugged into the PHONES jack. VOLUME



Use the [BRILLIANCE] knob to adjust the overall brilliance level. The brilliance is set to medium by default. Rotate the knob clockwise to brighten the sound, or counter-clockwise to mellow the sound.

BRILLIANCE



# **Playing the Demos**

The instrument features several professional demos. Please refer to the *Demo List* for details.

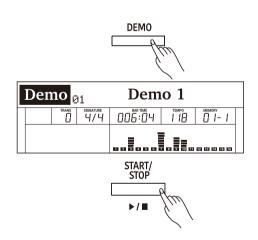
1. Start playing the demo.

Press the [DEMO] button to enter Demo mode and start playing the demos in a continuous loop. The LCD shows the current demo number and name.

- Select a demo. Use the data dial or [+/Yes]/[-/No] buttons to select a desired demo.
- **3.** Stop playing the demo. Press the [START/STOP] button to stop playing and exit Demo mode.

#### Note:

During demo playback, playing the keyboard will not produce sound.



The instrument features a variety of realistic voices. Please refer to the *Voice List* for details.

# **Playing a Voice**

1. Enter the voice mode.

Press the [VOICE] button or one of the VOICE select buttons to enter Voice mode. The "R1" indicator appears and the LCD shows the current voice number and name.

- Select a voice to play. Use the data dial or [+/Yes]/[-/No] buttons to select a desired voice. You can also use the VOICE select buttons to select a preset voice.
- **3.** Play the selected voice. Play the keyboard to use the selected voice for performance.

# **Playing Two Voices Simultaneously**

The Dual function allows two different voices to be layered together, creating a more full and rich sound. Turn this function on and select a voice for the dual voice "R2".

1. Turn on the dual function.

Press the [DUAL] button to turn on the Dual function. The "R2" indicator appears and the LCD shows the current dual voice number and name.

- Select a dual voice. Use the data dial or [+/Yes]/[-/No] buttons to select a dual voice. You can also use the VOICE select buttons to select a preset voice.
- 3. Play the voices.

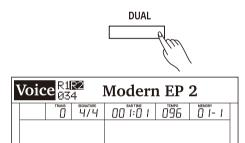
Play the keyboard and you will hear two different voices playing together, just like two different instruments being played at the same time.

**4.** Turn off the dual function.

Press the [DUAL] button again to turn off the Dual function.

VOICE
ρ <sub>τ</sub>
1 lud
`
Crand Diana

100			Grand I	Piano	o 1
		signature 4/4		096	мемоry []  -
			00.0.	000	0



# **Playing Different Voices with Both Hands**

The Lower function splits the keyboard into two areas so as to create different voices for each of your hands. The left hand voice is the lower voice "L".

**1.** Turn on the lower function.

Press the [LOWER] button to turn on the Lower function. The "L" indicator appears. The LCD shows the current lower voice number and name.

2. Select a lower voice.

Use the data dial or [+/Yes]/[-/No] buttons to select a lower voice. You can also use the VOICE select buttons to select a preset voice.

3. Play the voices.

Play the keyboard with both hands and you will hear two different voices from the left and right hand areas.

4. Set the lower split.

Press and hold the [LOWER] buttons to enter the lower split setting menu, then use the [+/Yes]/[-/No] buttons or press a key on the keyboard to assign the lower split.

Press [+/YES] and [-/NO] at the same time to restore the default lower split.

5. Turn off the lower function.

Press the [LOWER] button again to turn off the lower function.

#### Switch between Voice R1 / R2 / L

The voice "R1" is turned on by default, and cannot be turned off. The dual voice "R2" and lower voice "L" can be turned on/off as desired. In voice mode, when the R1, R2, and L voices are all in use, you can press the [VOICE] button repeatedly to switch between different voice layers.

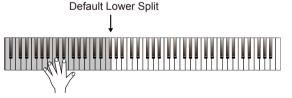
#### Lower Split

The key that splits the keyboard into the left and right hand areas is called "Lower Split". The default lower split is F#3 (34), however, you can assign it to any other key. Please refer to the *Function Menu* for details.

#### Notes:

- 1. When the Lower and Dual functions are in use, only the right hand area will play the dual voices.
- You can adjust the volume for voice R1/ R2/ L separately in the Mixer. Please refer to *Mixer* for details.

Func	LOV	NER SF	PLIT	F#3
	signature 4/4		096	





Voice <sup>R1R2L</sup> 026				Electri	c Gra	and 3
			signature 4/4		096	

### Transpose

The transpose function allows the overall pitch of the instrument to be transposed up or down by a maximum of one octave in semitone steps.

- Enter the transpose setting interface. Press the [TRANSPOSE+] / [TRANSPOSE-] buttons to edit the transpose setting. The LCD shows the current transpose value.
- 2. Adjust the transpose value. Use the data dial, [+/Yes]/ [-/No] buttons or [TRANSPOSE+] / [TRANSPOSE-] to adjust the transpose value.
- **3.** Reset the transpose to default. Press the [TRANSPOSE+] and [TRANSPOSE-] buttons at the same time to reset the value to default.

#### Notes:

- **1.** For example, if you set the transpose value to -05 or 007, you will hear "G" pitch when playing the "C" keys.
- 2. Transpose setting applies to the accompaniment and the entire keyboard voice.

TRANSP	OSE
<	>
	- Jud

Voice Gan Grand Piano 1								
(+1) SIGNATURE		096						

# **Piano Mode**

Piano Mode is specially designed for piano players. It recreates the voice and touch of a real acoustic piano. By pressing the [PIANO] button, the instrument replicates a concert grand voice. All parameters become optimized for concert piano performance.

Press the [PIANO] button to enter or exit Piano Mode.

#### Note:

In Piano Mode, the Dual and Lower functions will not be available.



Concert Grand									
		signature 4/4		096	мемоку [] [- ]				

The Twinova function splits the keyboard into two areas with the same pitch and voice, for the convenience of playing together with a friend or instructor.

**1.** Turn on the Twinova function.

Press the [TWINOVA] button to turn on the function. The default split point is E3.

**2.** Set the Split Point for Twinova.

Press and hold [TWINOVA] to enter the setting menu. Use the data dial to select "TWINOVA SPLIT", then use the [+/YES]/[-/NO] buttons to assign the split point. You can also tap a key on the keyboard to assign the split point to that key.

**3.** Set the Octave for Twinova.

Press and hold [TWINOVA] to enter the setting menu. Use the data dial to select "TWINOVA OCTAVE", then use the [+/Yes]/[-/No] buttons to adjust the octave range from -2 to +2.

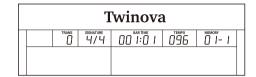
#### Pedal Function in Twinova

Left Pedal: notes played on the left hand area will have longer sustain. Middle Pedal: notes played on both areas will have longer sustain. Right Pedal: notes played on the right hand area will have longer sustain.

#### Note:

In Twinova mode, both the Dual and Lower functions will not be available.

TWINOVA 2



I	Func TWINOVA SPLIT E3								
			signature 4/4		078	MEMORY			

I	Func TWINOVA OCTAVE									
			signature 4/4		078					

The auto accompaniment function puts a full backing band at your fingertips. All you have to do is to play chords with your left hand, and the accompaniment will automatically play along, following the chords you play. With auto accompaniment, even a solo performer can enjoy the experience of playing with a full band or orchestra.

The instrument features a variety of styles. Please refer to the *Style List* for details.

# Playing Only the Rhythm Tracks

- Enter the style mode. Press the [STYLE] button to enter Style mode. The LCD shows the current style number and name.
- 2. Select a style to play.

Use the data dial or [+/Yes]/[-/No] buttons to select a desired style. You can also use the STYLE select buttons to select a preset style.

**3.** Start playing auto accompaniment of the rhythm tracks. Press the [START/STOP] button to start playing the rhythm tracks. Alternatively, press the [SYNC START] button, then play the keyboard to start rhythm playback.

# Playing All Tracks of a Style

During rhythm playback, if you turn on the chord mode and then play a chord on the keyboard, it will start the chord part as well.

In chord mode, you can play chords in the following ways: Fingered, Multi-finger, Bass Invert and Full Range. Except for Full Range, the other three will divide the keyboard into two areas (same as in the Lower function).

Chord Type	Description
Fingered	Automatically detects Single Finger and Multi
	Finger chords.
Multi Finger	Detects only Multi Fingerchords.
Bass Invert	Detects Multi Finger chord inversion of bass track.
Full Range	Detects Multi Finger chords over the entire
	keyboard range and supports Bass Invert.

**1.** Turn on the A.B.C. function.

Press the [A.B.C.] button to turn on the A.B.C. Function. The LED button lights up. Press the button repeatedly to switch between "A.B.C."  $\rightarrow$  "FULL RANGE"  $\rightarrow$  "OFF".

To select a desired way to play chords, press and hold the [A.B.C.] button to enter the setting menu, then use the [+/YES]/[-/NO] buttons to select a chord type.

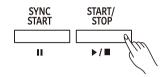
2. Start playing auto accompaniment of all tracks.

Press the [SYNC START] button to turn on the Sync Start function. The LED button lights up. When you play a chord in the chord section, it will start the auto accompaniment of all tracks. When you play a different chord, the accompaniment will change along with you.


Alternatively, press the [START/STOP] button to start rhythm playback. Then play a chord in the chord section, and the chord part will start as well.



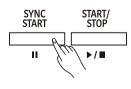
Style <sub>992</sub>			Pop Re	ock 1	
		signature 4/4		096	мемоку 01-1







Func CHORD				gered
	signature 4/4		078	MEMORY
	A.B.C.			
		TRANS SIGNATURE	TRANS SIGNATURE BAR TIME	TRANS SIGNATURE BARTIME TEMPO



### **Accompaniment Variations**

Specially created variation patterns can be added into the accompaniment, making your performance more professional and personalized.

#### INTRO

The Intro is the opening section of a song. When the Intro pattern is finished, it will automatically shift to the selected Main section. The length of the Intro section differs depending on the selected style.

#### MAIN

The Main is the principal section of a song. It will play and repeat the Main pattern until another section's button is pressed.

#### FILL IN

The Fill-in will automatically add a fill to your performance. When the Fill-in pattern is finished, it will shift to the related Main section.

#### ENDING

The Ending is the ending section of a song. When the Ending pattern is finished, the accompaniment will stop as well.

The length of the Ending section differs depending on the selected style.

#### Note:

During style playback, if you press and hold one of the MAIN [A]-[D] buttons, the Fill-in pattern will repeat until the button is released. Playback will then switch to the related Main section.

### **Chord Basics**

A chord, in music, is a harmonic set of three or more notes that are heard simultaneously. The most common type of chord is a triad. A triad is a set of three notes that can be stacked in thirds. When arranged this way, the triad's notes, from lowest pitched to highest, are called: the Root, the Third, and the Fifth.

#### **Triad Type**

The basic triad types are as follows:

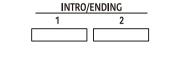
Major Triad	A root with a major third added above and a perfect fifth constitutes a "Major Triad".
Minor Triad	A root with a minor third added above and a perfect fifth
	constitutes a "Minor Triad".
Augmented	A root with a major third added above and an augment-
Triad	ed fifth constitutes an "Augmented Triad".
Diminished	A root with a minor third added above and a diminished
Triad	fifth constitutes a "Diminished Triad".

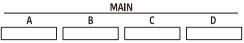
#### **Chord Inversion**


When a chord's root is not the lowest note in the triad, it is called an inversion chord. When the root note is the lowest note, it is called a root-position chord. If we put the Third and Fifth in the root position, it forms an "Inversion", so it is called an "Inverted Chord". A major triad and its inversion are illustrated on the right.


#### **Chord Name**

The chord name consists of two parts: Chord root and Chord type.











Major Triad Minor Triad



Diminished Triad Augmented Triad

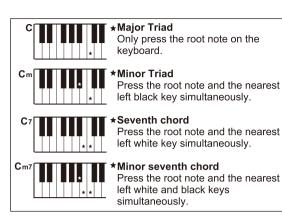


Root Position First Inversion Second Inversion



#### Single Finger

Single-finger makes it easy to produce major, seventh, minor and minor seventh chords by pressing a minimum number of keys on the auto accompaniment section.




#### Multi-finger

Multi-finger allows you to play chords in normal fingering. Try playing the 32 types of C chords listed on the right.

#### Full Range

In Full Range mode, it detects chords played in normal fingering (Multi-finger) over the entire keyboard range.



# **Adjusting the Tempo**

Each style is preset with a default or standard tempo, but you can change it as needed.

#### 1. Adjust the tempo.


Press the [TEMPO+]/[TEMPO-] buttons to edit the tempo setting. The tempo value will flash on the LCD. Use the data dial or [+/YES]/[-/NO] buttons to change the value.

**2.** Reset the tempo to default.

When the tempo value is flashing, press the [+/YES] and [-/NO] buttons at the same time to reset the tempo to default.

#### Note:

When style stops, changing the style will automatically reset the tempo. However, changing the style during style playback will not result in tempo change.



# One Touch Setting

When One Touch Setting is switched on, you can instantly recall all auto accompaniment related settings including voice selection and digital effects, all with the single touch of a button.

- **1.** Turn on the One Touch Setting function. Press the [O.T.S.] button to turn on the function. The "O.T.S" indicator lights up and the A.B.C. function will be turned on.
- **2.** Recall the settings in O.T.S. mode.

Press one of the [M1] - [M4] buttons. Various panel settings (including voice and effects) that match the current style will be recalled instantly. Each style has 4 preset settings.

#### Parameters in One Touch Setting:

Part on/off, voice number, voice volume, voice octave setting, voice reverb level, voice chorus level, voice pan.

#### Note:

In O.T.S. mode, the Performance Memory is not available.

### Metronome

The metronome provides a steady beat to help you practice at a preset tempo.

- Turn on the metronome.
   Press the [METRO] button to turn on the metronome. Beats on the LCD will flash in sync with the metronome sound.
- Turn off the metronome. Press the [METRO] button again to turn off the metronome.

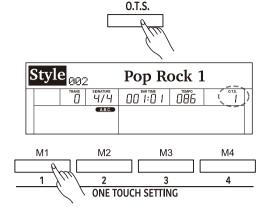
#### Notes:

- **1.** If you turn on the metronome during style playback, the metronome sound will start from the next beat and its time signature will match the current style.
- **2.** In MIDI Recording, if you turn on the metronome, the metronome sound will not be recorded.
- In Audio Recording, if you turn on the metronome, the metronome sound will be recorded.

# **Metronome Beat**

Press and hold the [METRO] button to enter the setting menu, then use the [+/YES]/[-/NO] buttons to change the metronome beat.

Func METRO 4/4							
		signature 4/4		096	мемоку [] ]- ]		





# Mixer

The Mixer function allows you to separately adjust the volume of each track, so as to keep an appropriate volume balance.

1. Enter the Mixer menu.


Press the [MIXER] button to enter the Mixer menu. The LCD shows the current parameter.

- **2.** Select a parameter. Use the data dial to select a parameter.
- **3.** Adjust the volume level.

Use the [+/YES]/ [-/NO] buttons to adjust the volume of the current item. Press [+/YES] and [-/NO] at the same time to switch between the default volume and muting the volume.

Detailed parameters and their volume ranges:

Parameter	LCD Display		Volume Range
Music volume	MUSIC VOL:	XXX	0 - 32
Voice R1 volume	R1 VOL:	XXX	0 - 32
Voice R2 volume	R2 VOL:	XXX	0 - 32
Voice L volume	L VOL:	XXX	0 - 32
Metronome volume	METRO VOL:	XXX	0 - 32
Mic volume	MIC VOL:	XXX	0 - 32
Rhythm sub. volume	RHYTHM_S VOL:	XXX	0 - 32
Rhythm master volume	RHYTHM_M VOL:	XXX	0 - 32
Bass volume	BASS VOL:	XXX	0 - 32
Chord 1 volume	CHORD1 VOL:	XXX	0 - 32
Chord 2 volume	CHORD2 VOL:	XXX	0 - 32
Chord 3 volume	CHORD3 VOL:	XXX	0 - 32
Phrase 1 volume	PHRASE1 VOL:	XXX	0 - 32
Phrase 2 volume	PHRASE2 VOL:	XXX	0 - 32



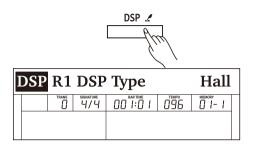
The DSP effects will add ambiance and depth to your performance in a variety of ways. They can be set to simulate sound from a real environment, making your tone more crystal and strong, or even give you distortion for a rougher edge. Experiment with the various effects to find the ones that work best for you.

#### Turn the DSP Effect on or off.

The DSP effect is turned on by default. You can press the [DSP] button to turn the function on or off.

#### Set the DSP Effect.

- 1. Press and hold the [DSP] button to enter the DSP settings menu.
- 2. Use the data dial to select a parameter.
- **3.** Use the [+/YES]/ [-/NO] buttons to change the settings of the selected parameter.



DSP effect parameters and their ranges:			
Parameter	Display		Range
Voice R1 DSP Effect Type	R1 DSP TYPE	XXX	Hall, Room, Crs.Dely, Tp.Delay, Tp.Echo, Chorus,
			Flanger, Phaser, Overdriv, Amp, Metl.Dst, Hard.Dst,
			Tremolo, Auto.Wah, Tp.Wah, None(Off)
Voice R1 DSP Effect Level	<b>R1 DSP LEVEL</b>	XXX	0-32
Voice R1 Global Reverb Level Send	R1 G.REV SEND	XXX	0-32
Voice R1 Global Chorus Level Send	R1 G.CHR SEND	XXX	0-32
Voice R2 DSP Effect Type	R2 DSP TYPE	XXX	Hall, Room, Crs.Dely, Tp.Delay, Tp.Echo, Chorus,
			Flanger, Phaser, Overdriv, Amp, Metl.Dst, Hard.Dst,
			Tremolo, Auto.Wah, Tp.Wah, None(Off)
Voice R2 DSP Effect Level	R2 DSP LEVEL	XXX	0-32
Voice R2 Global Reverb Level Send	R2 G.REV SEND	XXX	0-32
Voice R2 Global Chorus Level Send	R2 G.CHR SEND	XXX	0-32
Voice L DSP Effect Type	L DSP TYPE	XXX	Hall, Room, Crs.Dely, Tp.Delay, Tp.Echo, Chorus,
			Flanger, Phaser, Overdriv, Amp, Metl.Dst, Hard.Dst,
			Tremolo, Auto.Wah, Tp.Wah, None(Off)
Voice L DSP Effect Level	L DSP LEVEL	XXX	0-32
Voice L Global Reverb Level Send	L G.REV SEND	XXX	0-32
Voice L Global Chorus Level Send	L G.CHR SEND	XXX	0-32
Microphone DSP Effect Type	MIC DSP TYPE	XXX	Echo1, Echo2, Echo3, Phaser1, Phaser2, Enhanc,
			Wah, Overdv1, Overdv2, Lo-Fi, Comp, Gate, None(Off)
Microphone DSP Effect Level	MIC DSP LEVEL	XXX	0-32
Microphone Global Reverb Level Send	MIC G.REV SEND	XXX	0-32
Microphone Global Chorus Level Send	MIC G.CHR SEND	XXX	0-32
Global Reverb Type	G.REV TYPE	XXX	Hall1, Hall2, Hall3, Hall4, Pno.Hall, Room1, Room2,
			Room3, Church, Garage, Std.Hall
Global Reverb Level	G.REV LEVEL	XXX	0-32
Global Chorus Type	G.CHR TYPE	XXX	Chorus1, Chorus2, Chorus3, Chorus4, GM.Chr1,
			GM.Chr2, Celeste1, Celeste2, Sympho1, Sympho2,
			Doubler, Std.Chr
Global Chorus Level	G.CHR LEVEL	XXX	0-32

#### DSP effect parameters and their ranges:

#### Note:

There may be a slight pause in the sound if you switch the DSP effect on/off while style or song is playing.

The harmony function will automatically add harmony effect to the notes you play in the right hand area, enriching your performance with more harmonic expression.

# **Playing with Harmony**

- **1.** Press the [HARMONY] button to turn on the function. The button LED lights up.
- **2.** Turn on the A.B.C. function, then play a chord in the left hand area. When you play in the right hand area, it will add harmony effect to the notes you play.
- **3.** Press the [HARMONY] button again to turn off the function. The LED light turns off.

# Setting the Harmony Type

**1.** Press and hold the [HARMONY] button to enter the settings menu.

2. Use the [+/YES]/[-/NO] buttons to change the harmony type.

#### Notes:

Harmony type "1+5" and "octave" are always available, but the rest will not respond until you turn on the A.B.C. function and then play a chord in the chord section.



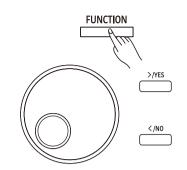
]	Func HARMONY Duet							
			signature 4/4		096			
	(A.B.C. )							

- Enter the function menu. Press the [FUNCTION] button to enter the function menu. The LCD shows the current parameter.
- **2.** Adjust the settings.

Use the data dial to select a parameter. Use the [+/YES]/[-/NO] buttons to change the setting of the selected item. Press [+/YES] and [-/NO] at the same time to restore the default setting.

#### Note:

It will exit the function menu if there is no operation in 10 seconds.



Detailed parameters	and their ranges:
---------------------	-------------------

No.	Parameter	LCD Display	Range	Default
1	Tune	TUNE	-50 ~ +50	0
2	Voice R1 Octave	OCTAVE R1	-2 ~ +2	0
3	Voice R2 Octave	OCTAVE R2	-2 ~ +2	0
4	Voice L Octave	OCTAVE L	-2 ~ +2	0
5	Touch Response	ТОИСН	Off, Soft2, Soft1, Medium1, Medium2,	Medium1
6	Chord Type	CHORD	Hard1, Hard2 Fingered, Multi, Bass Invert	Fingered
7	Lower Split Point	LOWER SPLIT	A0 ~ C8	F#3
8	Twinova Split Point	TWINOVA SPLIT	A0 ~ C8	E3
9	Twinova Octave	TWINOVA OCTAVE	-2 ~ 2	0
10	Harmony Type	HARMONY	Duet, Trio, Octave, 1+5, Country Duet,	Duet
			Block, 4 Close 1, 4 Close 2, 4 Open	
11	EQ	EQ	Piano, Pop, Classical, Rock, Jazz,R&B	Piano
12	String Resonance	STRING RES.	0 ~ 32	8
13	Soft Pedal	SOFT PEDAL	Soft, Play, Memory	Soft
14	Freeze	FREEZE	Style, Voice, Song	Style
15	Metronome Time Signature	METRO	2/2~12/8	4/4
16	Fade In/Out Time	FADE TIME	1 ~ 20	10
17	MIDI Out Channel	MIDI OUT CH	1 ~ 16	1
18	Song Looping	SONG LOOP	Single, All, Off	All
19	Auto Power Off	POWER OFF	Never, 30 min, 60 min	30 min
20	Bluetooth Auto Link	<b>BLUETOOTH AUTO</b>	On, Off	On
21	Restore Factory Setting	SYSTEM RESET	-	-

# Tune

This function adjusts the pitch of the entire keyboard in 2-cent increments over a range of  $\pm 50$  (100 cents).

- 1. In the function menu, use the data dial to select "TUNE".
- 2. Use the [+/YES]/[-/NO] buttons to change the tune value.

# Octave

This function will shift the pitch of the specified voice layer up or down by one octave.

- **1.** In the function menu, use the data dial to select "OCTAVE R1"/ "OCTAVE R2"/ "OCTAVE L".
- 2. Use the [+/YES]/[-/NO] buttons to change the octave value.

#### Note:

The default octave setting of each preset voice may differ.

# **Touch Response**

The touch response feature allows you to expressively control the voice level based on your playing dynamics, just as on an acoustic instrument.

- 1. In the function menu, use the data dial to select "TOUCH".
- 2. Use the [+/YES]/[-/NO] buttons to change the setting.

#### Note:

Your setting will be automatically saved when you press [POWER] to turn off the instrument.

# **Chord Type**

You can select a desired fingering type to play chords.

- 1. In the function menu, use the data dial to select "CHORD".
- 2. Use the [+/YES]/[-/NO] buttons to select a fingering type.

# **Lower Split Point**

This function assigns a key to split the entire keyboard into two areas. When the A.B.C. function is in use, the left hand area controls the playback of auto accompaniment. When A.B.C. is disabled, the left hand area plays the lower voice.

- 1. In the function menu, use the data dial to select "LOWER SPLIT".
- **2.** Use the [+/YES]/[-/NO] buttons or press any key on the keyboard to assign the split point.

# Twinova Split Point / Octave

You can adjust the split point and octave for Twinova mode.

- 1. In the function menu, use the data dial to select "TWINOVA SPLIT" / "TWINOVA OCTAVE".
- 2. Use the [+/YES]/[-/NO] buttons to change the setting.

Func TUNE 00								
		signature 4/4		096	мемору []  -			
		A.B.C.						

ł	Func OCTAVE R1 00						
			signature 4/4		096		
			A.B.C.				

I	Func TOUCH Medium1						
			signature 4/4		096		
			A.B.C.				

ł	Fune	<b>C</b>	HOR	D	Fing	gered
			signature 4/4		096	
			A.B.C.			

I	Fune	F#3		
		signature 4/4	096	

Func TWINOVA SPLIT E3							
		signature 4/4		078			
Func	יידי			ידיי א דייי			
Func			OVA OC				
Func	TRANS	WIN( signature 4/4		TAV) סווס	E O		
Func			BAR TIME				

# Harmony Type

In the function menu, use the data dial to select "HARMONY".
 Use the [+/Yes]/[-/No] buttons to select a harmony type.

#### Detailed harmony types:

Harmony Type	LCD Display
Duet	Duet
Trio	Trio
Octave	Octave
1+5	1+5
Country Duet	CountryDuet
Block	Block
4 Close 1	4Close1
4 Close 2	4Close2
4 Open	4Open

Fu	nc H	Duet			
		signature 4/4	096		

# EQ

An EQ controls the gain value of different frequency bands. Different gain settings will produce different sound effects.

1. In the function menu, use the data dial to select "EQ".

2. Use the [+/YES]/[-/NO] buttons to change the setting.

# Func EQ Piano 1 10 4/4 00 1:0 1 096 001-1

RANS SIGNATURE BAR TIME TEMPO

8

1- |

Func STRING RES.

# **String Resonance**

When a piano voice is selected, pressing the sustain pedal will add a string resonance effect to the notes you play. The string resonance effect faithfully recreates the resonance from the strings and sound-board of an acoustic grand piano.

1. In the function menu, use the data dial to select "STRING RES.".

2. Use the [+/YES]/[-/NO] buttons to change the setting.

#### Note:

Your setting will be automatically saved when you press [POWER] to turn off the instrument.

# Soft Pedal

You can assign other pedal functions to the soft pedal.

In the function menu, use the data dial to select "SOFT PEDAL".
 Use the [+/Yes]/[-/No] buttons to select a pedal function.

Detailed pedal functions:

<b>Pedal Function</b>	Description
Soft	Press the pedal to make notes played on the
	keyboard sound softer.
Play	Press the pedal to start or stop playing the style.
Memory	Press the pedal to switch between the memories.

Func SOFT PEDAL SOFT							
		signature 4/4	00 1:0 1	096	1- 1		

### Freeze

When Freeze function is in use, the selected parameter setting will remain unchanged when a performance memory is recalled.

- 1. In the function menu, use the data dial to select "FREEZE".
- 2. Use the [+/YES]/[-/NO] buttons to select a parameter.

#### Note:

The setting will be usable only when Freeze function is in use.

# **Metronome Beat**

In the function menu, use the data dial to select "METRO".
 Use the [+/YES]/[-/NO] buttons to change the Beat.

# Fade Time

Set the time length (in seconds) for Fade In/Out.

In the function menu, use the data dial to select "FADE TIME".
 Use the [+/YES]/[-/NO] buttons to change the time setting.

# **MIDI Out Channel**

Set the MIDI OUT channel for Voice R1.

In the function menu, use the data dial to select "MIDI OUT CH".
 Use the [+/YES]/[-/NO] buttons to change the MIDI Out channel.

#### Note:

Your setting will be automatically saved when you press [POWER] to turn off the instrument.

# Song Looping

You can play back songs in the following ways: looping all songs, looping a single song, or no looping (looping off).

1. In the function menu, use the data dial to select "SONG LOOP".

2. Use the [+/YES]/[-/NO] buttons to change the setting.

#### Note:

Your setting will be automatically saved when you press [POWER] to turn off the instrument.

# Auto Power Off

The instrument will automatically shut down after 30 minutes of inactivity, but you can disable this function or change the time setting.

- 1. In the function menu, use the data dial to select "POWER OFF".
- 2. Use the [+/YES]/[-/NO] buttons to change the time setting.

#### Note:

Your setting will be automatically saved when you press [POWER] to turn off the instrument.

I	Funo	FI	REEZ	Έ		Style	
			signature 4/4		096		
							1

FuncMETRO4/4							
		signature 4/4		096	MEMORY		

FuncFADE TIME10						
TRA	ans signature		096	MEMORY		

Func	Func MIDI OUT CH						
		signature 4/4		096	MEMORY		

FuncSONG LOOPAll							
		signature 4/4		096	I I - I		

Fun	C PO	OWE	R OFF	3	0 min
		signature 4/4		096	

# **Bluetooth Auto Link**

This function decides whether Bluetooth connection is automatically linked or not. Once a Bluetooth device is successfully paired, it will automatically establish a connection when the device is within range.

- **1.** In the function menu, use the data dial to select "BLUETOOTH AUTO".
- 2. Use the [+/YES]/[-/NO] buttons to change the setting.

# **Factory Reset**

- 1. In the function menu, use the data dial to select "SYSTEM RESET".
- 2. Press [+/YES]. The LCD will show "Reset all settings?"
- **3.** Press [+/YES] to confirm. Note: The operation will delete all user settings.
- 4. The LCD will show "Delete the user song?"
- **5.** Press [+/YES] to confirm. Note: The operation will delete all user songs.
- 6. The reset procedure may take several minutes to complete.

#### Note:

Do not turn off the power when factory reset is in progress, otherwise it may corrupt the internal data and cause malfunction.

ł	Fune	C BL	UET	OOTH .	AUT	O On	
			signature 4/4		096	мемоry [] ]- ]	

1	Func SYSTEM RESET								
			signature 4/4		096	мемоку [] ]- ]			

This function is designed to make your performance easy and efficient. It allows you to save virtually all panel settings to a single performance memory for instant recall.

#### Note:

To reset the performance memory to factory default, press and hold both the [STORE] and [M1] buttons, then turn on the power. The operation will delete all user memory.

# **Registering the Panel Settings**

Press and hold the [STORE] button, then press one of the [M1]-[M6] buttons. This will save the current panel settings to the selected memory.

#### Note:

This operation will overwrite any previous data.

# **Recalling the Memory Settings**

Press one of the [M1] - [M6] buttons to instantly recall the settings saved in that memory. This will reset the related parameters on the control panel.

#### Note:

Performance memory cannot be recalled when the O.T.S. function is in use.

# Selecting a Memory Bank

1. Press the [BANK] button. The LCD shows the current bank number.

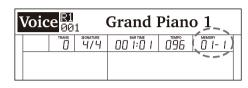
**2.** Use the data dial to select a memory bank. You can also press the [BANK] button repeatedly to select a bank.

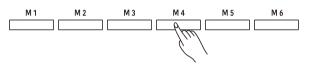
# **Freezing Specific Settings**

When Freeze function is in use, specified panel parameters will remain unchanged even when a performance memory is recalled.

- **1.** In memory mode, press the [FREEZE] button to turn on the function. The LED lights up.
- 2. Press the button again to turn off the function. The LED turns off.
- Press and hold [FREEZE] to enter the settings menu. You can select to freeze voice, style, or song settings. Please refer to the *Function Menu* for details.









V010	e	1	Grand	Pian	01
		signature 4/4		096	MEMORY  - )



You can record your performance in two ways: MIDI recording and Audio recording.

# **MIDI Recording**

In MIDI recording, you can record and save your keyboard performance as a user song on the instrument. You can then play it back and save it to a USB flash drive.

# **Prepare Recording**

**1.** Press the [REC] button to enter recording standby mode. The Record button LED and the "REC" indicator will blink.

#### Note:

If a USB flash drive has been inserted, press and hold the [REC] button to enter the Recording settings menu, then set the Record Type to "MIDI".You can select to save the MIDI recording to either the internal flash memory or the connected USB flash drive. Please refer to *Recording Settings* for details.

After configuring the settings, press the [REC] button to enter recording standby mode.

- **2.** In recording standby mode, you can set the instrument voice, song style, tempo and so on.
- **3.** In recording standby mode, press the [REC] button again to exit recording.

# **Start Recording**

In recording standby mode, press the [START/STOP] button or simply play the keyboard to start recording. The [REC] button LED and the "REC" indicator stop blinking and stay lit.

Alternatively, you can turn on the Sync Start function, then play the keyboard to start recording.

# **Stop Recording**

- **1.** During recording, press the [REC] button to stop recording. The Record button LED and the "REC" indicator will turn off.
- **2.** If the memory gets full during recording, recording will stop and be saved automatically.

# **Play back Recording**


- During recording, if you press the [REC] button to stop recording, it will enter Song mode and show the recorded song. Press the [START/STOP] button to play back the user song.
- In standby mode, press the [SONG] button to enter Song mode, then use the [+/YES]/[-/NO] buttons to select the user song. Press the [START/STOP] button to play back the song.

# **Recording Settings**

- 1. Press and hold the [REC] button to enter the Recording settings menu.
- 2. Use the data dial to select a parameter.
- 3. Use the [+/YES]/ [-/NO] buttons to change the settings.
- **4.** After configuring the settings, follow the normal procedures to enter Recording mode.

Song	161		User	Song	5
REC		signature 4/4		096	MEMORY
				7 18 9 10 11	12 13 14 15 16

Rec Record Type: MID						
REC		signature 4/4		096		



Parameter	LCD Display		Range
Record Type Setting	Record Type:	XXX	MIDI, MP3
MIDI Recording Channel 1	Ch1:R1	XXX	On, Off
MIDI Recording Channel 2	Ch2:R2	XXX	On, Off
MIDI Recording Channel 3	Ch3:L	XXX	On, Off
MIDI Recording Channel 4	Ch4:MIDI Ch4	XXX	On, Off
MIDI Recording Channel 5	Ch5:MIDICh5	XXX	On, Off
MIDI Recording Channel 6	Ch6:MIDICh6	XXX	On, Off
MIDI Recording Channel 7	Ch7:MIDICh7	XXX	On, Off
MIDI Recording Channel 8	Ch8:MIDICh8	XXX	On, Off
MIDI Recording Channel 9	Ch9:Rhythm_s	XXX	On, Off
MIDI Recording Channel 10	Ch10:Rhythm_m	XXX	On, Off
MIDI Recording Channel 11	Ch11:Bass	XXX	On, Off
MIDI Recording Channel 12	Ch12:Chord1	XXX	On, Off
MIDI Recording Channel 13	Ch13:Chord2	XXX	On, Off
MIDI Recording Channel 14	Ch14:Chord3	XXX	On, Off
MIDI Recording Channel 15	Ch15:Phrase1	XXX	On, Off
MIDI Recording Channel 16	Ch16:Phrase2	XXX	On, Off
Saving the MIDI Recording To	MIDI Save To:	XXX	Internal Flash, USB Flash

#### Note:

- 1. The settings of the first and the last items above cannot be changed until a USB flash drive is inserted. Please refer to Connecting USB Flash Drive for details.
- 2. If you have used the DSP effects during MIDI recording, when you play back the MIDI file, the preset DSP effects for voice R1/R2/L will be disabled and the relevant DSP Types will be set to OFF and cannot be changed. The DSP effects for the voice layers will work again only when you pause, stop or exit MIDI playback.
- **3.** If you use channel 4 8 for recording, connect an external MIDI keyboard or other MIDI device via either the USB jack or the MIDI jack, and then set the device's MIDI Out channels accordingly.

Audio recording will record your performance and save it to a USB flash drive as an MP3 file. During recording, the sounds and effects you hear from the instrument will all be recorded.

- **1.** Connect a USB flash drive to the instrument, then wait until the USB indicator appears on the LCD.
- Press the [REC] button to start recording. The Record button LED and "REC" indicator will light up.

#### Note:

If you want to switch to MIDI recording, press and hold the [REC] button to enter the Recording settings menu, then set the Record Type to "MIDI". Please refer to **Recording Settings** for details.

- **3.** During recording, you can play back style accompaniment, play the keyboard, play back songs or demos, play back music from the AUX IN jack, and sing through a microphone. All these sounds will be recorded.
- **4.** During recording, press the [REC] button to stop recording. The recording button LED and the "REC" indicator will turn off.
- **5.** The recorded song will be automatically saved as "AudioRec XXX". Press the [START/STOP] button to play back the song.

#### Note:

Do not remove the USB flash drive or turn off the power when song saving is in progress, otherwise it may cause damage to the audio files and the USB flash drive.

001	Grand I							
		096	мемоку [] ]- ]					
\`								
	REC 🖌							
- Jun								

I				AudioR	ec00	1
	D,		signature 4/4		096	

# Audio Recording

The instrument features several complete piano songs. Please refer to the **Song List** for details.

# **Play the Songs**

- **1.** Press the [SONG] button to enter Song mode. The LCD shows the current song number and name.
- 2. Use the data dial or [+/YES]/[-/NO] buttons to select a desired song.
- 3. Press the [START/STOP] button to start or stop song playback.

#### Notes:

- 1. You can set to playing a single song or all songs in a loop. Please refer to the *Function Menu* for details.
- 2. When Bluetooth connection is activated, press the [SONG] button once to enter Bluetooth mode, the press it again to switch to Song mode.

# **Control the Song Playback**

- **1.** Fast Forward, Rewind or Pause the Playback During song playback:
  - Press the [ ▶ ] button to fast forward the song.

Press the [  $\scriptstyle\rm II$  ] button to pause the song. Press it again to continue the playback.

2. Song Looping


Press [ 
 ] button when playing songs to play the current song in a loop.

Press [  $\bigodot$  ] button when playing songs to play all the songs in a loop.

# **Practice the Songs**

All the preset songs can be practiced with melody-off.

- Press the [LEFT] button to mute the left-hand melody. The "L-OFF" indicator will light up. You can then practice the left hand melody of the song.
- **2.** In the same way, press the [RIGHT] button to mute the right-hand melody. The "R-OFF" indicator will light up. You can then practice the right hand melody of the song



SONG/Ø





S	Song <sup>L-OFF</sup> Red River Valley									
			signature 4/4		095					
L										
_		_								

S	Song R-01F Red River Valley									
			signature 4/4		095					

# **Bluetooth Pairing**

- **1.** The Bluetooth function is turned on by default, with details as below: Bluetooth Name: PIANO-AUDIO.
- **2.** You can pair the instrument with an external mobile device. After it is paired, the instrument will remember that device and automatically pair it when the mobile device is within range. You can disable Bluetooth Auto Link in the function menu. Please refer to the *Function Menu* for details.

# Playing the Bluetooth Songs

- After the device is paired, the Bluetooth indicator will appear on the LCD. Press the [SONG/) button to enter Bluetooth mode.
- Press the [START/STOP] button to start or stop playing Bluetooth music.
- 3. Select a song to play over Bluetooth.
  Press [ → ] button to play the previous song.
  Press [ ◄ ] button to play the next song.
  In Bluetooth mode, you can also use the [+/YES]/[-/NO] buttons to select a desired song from your Bluetooth connected device.

# Disable the Bluetooth Connection

- Use the data dial to select "Disconnect", then press [+/YES]. The LCD will prompt "Disconnect Bluetooth?"
- 2. Press [+/YES] to confirm and disable the Bluetooth connection.

#### Note:

In Bluetooth mode, you can press the [SONG] button to switch to Song mode.

SIGNATURE

ñ

Song

SONG/Ø

**Buletooth Music** 

1 1-1

>	<b>∦Song</b>			Disconnect			
	0		signature 4/4		095		

The instrument recognizes USB flash drives (32M to 128G) in FAT32 format. It does not support multi-partitioned USB flash drives. We recommend formatting the USB flash drive on the instrument before using.

#### Note:

A USB flash drive in FAT32 format supports up to 512 files under its root directory. Exceeding this limit will make it unable to save or record to the USB flash drive.

# Playing

- Press the [USB] button to enter the USB Play menu. The LCD shows all MIDI and MP3 songs under the root directory of the USB flash drive.
- 2. Use the data dial or [+/YES]/[-/NO] buttons to select a song.
- **3.** Press the [START/STOP] button to start playback. You can set to loop play a single song or all songs. Please refer to the *Function Menu* for details.
- 4. Press the [START/STOP] button again to stop playback.

# Saving

- 1. Press and hold the [USB] button to enter the USB menu. Use the data dial to select "Save MIDI".
- 2. Press [+/YES] to save the user song to the root directory of the USB flash drive. The file will be saved as "UserSong00X\_NUB.MIDI". If the user song is empty, the LCD will prompt "NoFile!"
- **3.** After saving, the LCD will prompt "User song save successful!", then return to the USB menu.

#### File Name Description:

"UserSong00X" is the user song name and number (corresponds to the user song on the instrument).

"NUB" is the track number of the saved song (001~512).

# Loading

- **1.** Press and hold the [USB] button to enter the USB menu. Use the data dial to select "Load MIDI".
- Press [+/YES]. The LCD will show all MIDI files (\*.mid) under the root directory. Use the data dial to select one.
- **3.** Press the [+/YES] button. The LCD will prompt "Load MIDI Successful!". If the user song on the instrument is not empty, the LCD will prompt "Over-write the User Song?" Press the [+/YES] button to confirm loading or press [-/NO] to cancel.
- 4. After loading, the LCD will return to the USB menu.

### Note:

This operation will overwrite the previous user song on the instrument.

# Formatting

- **1.** Press and hold the [USB] button to enter the USB menu. Use the data dial to select "Format USB".
- Press [+/YES]. The LCD will prompt "Format USB Flash Drive?".
- 3. Press [+/YES] to format the flash drive or press [-/NO] to cancel.
- 4. After formatting, it will return to the USB menu.

#### Notes:

- 1. Formatting will delete all data on the USB flash drive!
- **2.** It may take several minutes to format a USB flash drive of large capacity.

			٢		<i>``</i> \		
Į	JSB	MP3 001		Audio	Rec0	01	
	_,		signature 4/4		096	мемору [] ]- ]	

USBMenu		Save MIDI			
D		signature 4/4		096	мемоку [] ]- ]

USBMenu			Load MIDI		
Ď		signature 4/4		096	мемоку 01-1

J	JSB	Me	nu	Format USB		
	D		signature 4/4		096	MEMORY

The MIDI function will expand your musical possibilities.

#### What's MIDI?

MIDI (short for Musical Instrument Digital Interface) allows a wide variety of electronic musical instruments, computers and other related devices to connect and communicate with one another. MIDI carries event messages that specify notation, pitch and velocity, controls signals for parameters such as volume, vibrato, audio panning, and programs change information to change the voice selections.

The instrument can output real-time playback information via MIDI messages and control external MIDI devices. The instrument can also accept incoming MIDI messages and generate sound accordingly.

#### Troubleshooting

Problem	Possible Cause and Solution
The speakers produce a pop sound whenever the power is turned ON/OFF.	This is normal and is no cause for alarm.
Speakers do not produce sound when the keyboard is played.	<ol> <li>Check if the master volume is set too low.</li> <li>Check if headphones are plugged into the PHONES jack.</li> <li>Check if the R1/R2/L1 voice volume is set too low (in the Mixer).</li> </ol>
There is noise when I use a mobile phone.	Using a mobile phone in close proximity to the instrument may produce interference. To prevent this, turn off the mobile phone or keep it away from the instrument when in use.
The auto accompaniment does not play back even when Sync is in standby and a key is pressed.	You may be playing keys in the right hand range of the keyboard. To start the accompaniment with Sync Start, make sure to play keys in the left-hand range.
Certain notes seem to be in the wrong pitch.	Make sure that the tune value is set to 0. Hold down the [+/YES] and [-/NO] buttons and turn on the power to restore factory settings.
When connecting to computer, the instrument cannot be recognized.	Check if the USB cable is firmly connected. Try connecting another USB port on the computer. This instrument is plug and play and should work without installing a driver.
The pedal does not respond.	Check if the pedal cable is firmly connected.
It cannot read/save to the USB flash drive.	Make sure your USB flash drive is in FAT32 format and not multi-parti- tioned.
It shuts down after a period of time.	The auto power off function will turn off the instrument after a preset period of time when the instrument is not in use. You can adjust the auto-off function in the Function Menu.

Keyboard & Display	
Keyboard	88 Graded Hammer-Action Keys with Triple Sensors
Touch Response	6 types, Off
Display	Multi-functional LCD
Voices	
Polyphony (max.)	256
Voices	1200 panel, 13 drum kits
Layer	Left, Right1, Right2
Split	Yes
Duo (Twinova)	Yes
Styles	
Styles	270 presets
Style Control	Start / Stop
	Sync start
	Sync stop
	Intro 1 / Ending 1
	Intro 2 / Ending 2
	Main A / Fill in A
	Main B / Fill in B
	Main C / Fill in C
	Main D / Fill in D
	A.B.C.
	Fade in/out
Style Creator	_
O.T.S.	Yes
Chord Types	32
Effects	
Effects	DSP on / off;
	Second-generation Acoustic Piano String Resonance Simulation
Master EQ	6 types
Reverb	11 types
Chorus	12 types
Voice Effect	15 types
Performance Enhance	
Harmony	9 types
Song & Recording	
Music Library	90 preset songs; L / R hand learning
Sequencer	1 user song (16 tracks)
Demo Song	3
Audio Playback	MP3
Audio Recorder	MP3
Score Display	_
Pitch Adjustment	
Transpose	-12 ~ +12
Octave	-2 ~ +2
Tuning	-50 ~ +50
Other Functions	
Mixer	Yes (14 tracks)
Performance Memory	32 preset banks x 6
Assignable Controllers	Soft pedal
Pitch Bend	
Modulation	
Metronome	Yes
Тетро	30 ~ 280
Other control	Piano mode;
	Brilliance;
	Bluetooth Audio/MIDI
I	

Connections				
Interaction & Expansion	USB MIDI, USB Audio, Bluetooth			
External Drive	USB flash drive (128G max)			
Microphone	YES (Mic effect:12 types)			
Phones	2 Standard Stereo			
Pedals	Sustain, Soft, Sostenuto			
MIDI	In, Out, Thru			
USB	USB Audio & MIDI			
Input	2 Standard mono			
Output	2 Standard mono			
Power Supply				
Power	AC 220V			
Power Off Protection	Yes			
Amplifiers & Speakers				
Amplifiers	100W x 2			
Speakers	40W x 2, 20W x 2			
Dimensions & Weight				
Dimensions LWH (mm)	1476 x 947 x 932			
Weight (kg)	101			

\* All specifications and appearances are subject to change without notice.

No.	Voice Name	LCD Name	54	Clavi 1	Clavi 1
Pian	0		55	Wah Clavi 1	Wah Clavi 1
1	Acoustic Grand Piano 1	Grand Piano 1	56	Clavi 2	Clavi 2
2	Acoustic Grand Piano 2	Grand Piano 2	57	Wah Clavi 2	Wah Clavi 2
3	Bright Acoustic Piano (wide) 1	Bright Pno/Wide 1	58	Massiness Electric Piano	Massiness EP
4	Acoustic Grand Piano (dark) 1	Grand Piano/Dark 1	59	Wah Electric Piano	Wah EP
5	Rock Piano	Rock Piano	60	Bright Electric Piano	Bright EP
6	Honky Tonk Piano (wide) 1	Honky Tonk/Wide 1	61	Dark Electric Piano	Dark EP
7	Octave Grand Piano 1	Octave Piano 1	62	Wire Electric Piano	Wire EP
8	Octave Grand Piano 2	Octave Piano 2	63	Aah Electric Piano	Aah EP
9	Grand Piano/Live	Grand Piano/Live	64	Overdriven Electric Piano	Overdriven EP
10	Bright Acoustic Piano 1	Bright Piano 1	65	Modern Jazz Electric Piano	Modern Jazz EP
11	Grand Piano (Warm)	Grand Piano/Warm	66	Jump Electric Piano	Jump EP
12	Octave Grand Piano 3	Octave Piano 3	67	Warm Jump Electric Piano	Warm Jump EP
13	Octave Grand Piano 4	Octave Piano 4	68	Metallic Electric Piano 1	Metallic EP 1
14	Honky Tonk Piano 1	Honky Tonk 1	69	Metallic Electric Piano 2	Metallic EP 2
15	Harpsichord (Live)	Harpsichord/Live	70	Rock Electric Piano	Rock EP
16	Harpsichord (Octave) 1	Harpsi/Octave 1	70	Pop Electric Piano	
17	Harpsichord 1	Harpsichord 1	72	Crysta Electric Piano	Crysta EP
18	Electric Grand Piano 1	Electric Grand 1	72	Crysta Jazz Electric Piano	Crysta Jazz EP
10	Electric Grand Plano 1	Electric Grand 2	73	Rock Electric Clavi	Rock Elec Clavi
20	Pop Piano	Pop Piano	74	Jazz Electric Clavi	Jazz Elec Clavi
20	Piano & Strings 1	Piano&Strings 1	75		Pop Elec Clavi
21	ů – – – – – – – – – – – – – – – – – – –	Piano&Pad 1	70	Pop Electric Clavi	
	Piano & Pad 1			Aahs Electric Clavi	Aahs Elec Clavi
23	Piano & Choir 1	Piano&Choir 1	78	Bright Electric Clavi	Bright Elec Clavi
24	Piano & EP 1	Piano&EP 1	79	Warm Electric Clavi	Warm Elec Clavi
25	Piano & EP 2	Piano&EP 2	80	Echo Electric Clavi	Echo Elec Clavi
26	Electric Grand Piano 3	Electric Grand 3	81	Dark Electric Clavi	Dark Elec Clavi
27	Harpsichord (Octave) 2	Harpsi/Octave 2	Org		Dura Cara 4
28	Harpsichord & Strings	Harpsi&Strings	82	Drawbar Organ 1	Draw Org 1
29	Electric Grand Piano 4	Electric Grand 4	83	Percussive Organ 1	Perc Org 1
	tric Piano	E Diana 4	84	Rock Organ 1	Rock Org 1
30	Electric Piano 1	E.Piano 1	85	Church Organ 1	Church Org 1
31	Electric Piano 2	E.Piano 2	86	Detuned Church Organ 1	Det Church Org 1
32	Modern Electric Piano 1	Modern EP 1	87	Percussive Organ 2	Perc Org 2
33	Jazz Electric Piano 1	Jazz EP 1	88	Detuned Percussive Organ 1	Det Prec Org 1
34	Modern Electric Piano 2	Modern EP 2	89	Rotary Organ 1	Rotary Org 1
35	Jazz Electric Piano 2	Jazz EP 2	90	Church Organ (octave mix) 1	ChurchOrg/Octave 1
36	Phase Electric Piano 1	Phase EP 1	91	Rock Organ 2	Rock Org 2
37	Vintage Electric Piano 1	Vintage EP 1	92	Detuned Organ	Detuned Org
38	Funk EP 1	Funk EP 1	93	Rotary Organ 2	Rotary Org 2
39	Vintage Electric Piano 2	Vintage EP 2	94	Pop Organ	Pop Org
40	Classic Electric Piano 1	Classic EP 1	95	Classic Organ 1	Classic Org 1
41	Electric Piano 3	E.Piano 3	96	Jazz Organ 1	Jazz Org 1
42	Tremolo EP 1	Tremolo EP 1	97	Rock Organ 3	Rock Org 3
43	Funk EP 2	Funk EP 2	98	Rotary Organ 3	Rotary Org 3
44	60's Electric Piano 1	60's EP 1	99	Classic Organ 2	Classic Org 2
45	Vintage Electric Piano 3	Vintage EP 3	100	•	Detuned DrawOrg
46	Warm Electric Piano	Warm EP	101		60's Org 1
47	Tremolo EP 3	Tremolo EP 3		Rock Organ 4	Rock Org 4
48	Electric Piano 4	E.Piano 4	103	Percussive Organ 3	Perc Org 3
49	Modern Electric Piano 3	Modern EP 3	104	0	Drawbar Org 2
			105	Classic Organ 3	Classic Org 3
50	Tremolo EP 2	Tremolo EP 2	105		
50 51	Tremolo EP 2 Classic Electric Piano 2	Classic EP 2		Italian 60's Organ 2	60's Org 2
				Italian 60's Organ 2	-

400		
109	Vintage Organ 2	Vintage Org 2
110	Detuned Church Organ 2	Det Church Org 2
111	Mellow Organ 1	Mellow Org 1
112	Mellow Organ 2	Mellow Org 2
113	Mellow Organ 3	Mellow Org 3
114	Mellow Organ 4	Mellow Org 4
115	Organ 1	Organ 1
116	Organ 2	Organ 2
117	Organ 3	Organ 3
118	Reed Organ 1	Reed Org 1
119	Puff Organ 1	Puff Org 1
120	Dark Drawbar Organ	Dark Drawbar Organ
121	Soft Drawbar Organ	Soft Drawbar Org
122	Soft 60's Organ	Soft 60's Org
123	Bright 60's Organ	Bright 60's Org
124	Detuned Classic Organ	Det Classic Org
125	Mellow Rotary Organ	Mellow Rot Org
126	Dark Rotary Organ	Dark Rotary Org
127	Bright Rotary Organ	Bright Rot Org
128	Bright Percussive Organ	Br Perc Org
129	Jazz Percussive Organ	Jazz Perc Org
130	Rock Percussive Organ	Rock Perc Org
131	Octave Percussive Organ	Octave Perc Org
132	Mellow Percussive Organ	Mellow Perc Org
133	Puff Percussive Organ	Puff Perc Org
134	Pop Percussive Organ	Pop Perc Org
135	Reed Percussive Organ	Reed Perc Org
136		
	Vintage Rock Organ	Vintage Rock Org
137	Dark Rock Organ	Dark Rock Org
138	Mellow Rock Organ	Mellow Rock Org
139	Soft Rock Organ	Soft Rock Org
140	Reed Rock Organ	Reed Rock Org
141	Rotary Rock Organ	Rotary Rock Org
142	Wah Rock Organ	Wah Rock Org
143	Puff Rock Organ	Puff Rock Org
144	Bright Vintage Organ	Bright Vintage Org
145	Dark Vintage Organ	Dark Vintage Org
146	Mellow Vintage Organ	Mellow Vintage Org
147	Rotary Vintage Organ	Rotary Vintage Org
148	Rock Vintage Organ	Rock Vintage Org
149	Pop Vintage Organ	Pop Vintage Org
150	Soft Vintage Organ	Soft Vintage Org
151	Percussive Vintage Organ	Per Vintage Org
152	Dark Reed Organ	Dark Reed Org
153	Jazz Reed Organ	Jazz Reed Org
154	Pop Reed Organ	Pop Reed Org
155	Puff Reed Organ	Puff Reed Org
156	Rock Reed Organ	Rock Reed Org
157	Rotary Puff Organ	Rot Puff Org
158	Jazz Puff Organ	Jazz Puff Org
159	Pop Puff Organ	Pop Puff Org
160	Musette	Musette
161	Accordion 1	Accordion 1
162	Tango Accordion 1	Tango Accordion 1
163	Accord It Solo 1	Accord It Solo 1 Tango Accordion 2
164	Tango Accordion 2	

	Chorus Accordion	Chorus Accordion
	Accordion 2	Accordion 2
	Accord It Solo 2	Accord It Solo 2
168	Harmonica 1	Harmonica 1
169	Harmonica 2	Harmonica 2
170	Wah Harmonica	Wah Harmonica
171	Dark Musette	Dark Musette
172	Bright Musette	Bright Musette
173	Chorus Musette	Chorus Musette
174	Musette 2	Musette 2
175	Aah & Musette	Aah & Musette
176	Voice Oohs & Musette	Voice Ohs & Musette
177	Voice Oohs & Dark Musette	Ohs & Dk Muset
178	Dark Harmonica	Dark Harmonica
179	Bright Harmonica	Bright Harmonica
180	Chorus Harmonica	Chorus Harmonica
181	Harmonica 3	Harmonica 3
182	Aah & Harmonica	Aah & Harmonica
183	Voice Oohs & Harmonica	Voice Ohs & Harm
184	Voice Oohs & Dark Harmonica	Vc Ohs & Dk Harm
185	Dark Accordion	Dark Accordion
186	Bright Accordion	Bright Accordion
187	Chorus Accordion	Chorus Accordion
188	Aah & Accordion	Aah & Accordion
189	Voice Oohs & Accordion	Voice Oohs & Acd
	Voice Oohs & Dark Accordion	Vc Ohs & Dk Acd
	Accordion 3	Accordion 3
Guit	ar & Bass	
	Nylon Guitar	Nylon Guitar
	Steel Guitar 1	Steel Guitar 1
	Jazz Guitar 1	Jazz Guitar 1
195	Clean Guitar 1	Clean Guitar 1
196	Steel Guitar 2	Steel Guitar 2
197	Mandolin	Mandolin
198	Funk Guitar 1	Funk Guitar 1
	Velocity Clean Guitar	Velocity CleanGtr
	Lead Guitar 1	Lead Guitar 1
201	Velocity Lead Guitar	Velocity LeadGtr
	Lead Guitar 2	Lead Guitar 2
	Overdriven Guitar 1	OverdrivenGtr 1
204	Tremolo clean Guitar	Tremolo cleanGtr
205	12-String Guitar	12String Guitar
206	Steel Guitar 3	Steel Guitar 3
200	Clean Guitar 2	Clean Guitar 2
	Feedback Guitar 1	Feedback Guitar 1
200	5th Distortion	5th Distortion
203	Velocity Steel Guitar	Velocity SteelGtr
211	Delay Guitar 1	Delay Guitar 1
212	Vintage Guitar 1	Vintage Guitar 1
212	Jazz Guitar 2	Jazz Guitar 2
213	Rhythm Guitar	Rhythm Guitar
214	Jazz Lead 1	Jazz Lead 1
215	Vintage Guitar 2	Vintage Guitar 2
210	Classic Guitar	Classic Guitar
217	Jazz Lead 2	Jazz Lead 2
210	Vintage Guitar 3	Vintage Guitar 3
213		Autriage Outer 0

	Folk Guitar	Folk Guitar
221	Chorus Guitar 1	Chorus Guitar 1
222	Muted Guitar 1	Muted Guitar 1
223	Pedal Guitar	Pedal Guitar
224	Distortion Guitar 1	DistortionGtr 1
225	Chorus Guitar 2	Chorus Guitar 2
226	Tremolo Guitar 1	TremoloGuitar 1
227	Octave Guitar	OctaveGuitar
228	Chorus Guitar 3	Chorus Guitar 3
229	Tremolo Guitar 2	TremoloGuitar 2
230	Metal Guitar	Metal Guitar
231	Clean Guitar 3	Clean Guitar 3
232	Wah Guitar	Wah Guitar
233	Jazz Guitar & EP	JazzGtr&EP
234	Distortion Guitar 2	DistortionGtr 2
235	12-String Electric Guitar	12StrE.Guitar
236	Feedback Guitar 2	Feedback Guitar 2
237	12-String Guitar 1	12String Guitar 1
238	Muted Guitar 2	Muted Guitar 2
239	Funk Guitar 2	Funk Guitar 2
240	Overdriven Guitar 2	OverdrivenGtr 2
241	12-String Guitar 2	12String Guitar 2
242	Nylon Guitar & Acoustic Bass	NyGt&AcBass
243	Steel Guitar & Finger Bass	SteGt&FgBass
244	Chorus Steel Guitar	Chorus Ste Gt
245	Soft Chorus Steel Guitar	Soft Cho Ste Gt
246	Dark Chorus Steel Guitar	Dk Cho Ste Gt
247	Nylon Guitar & Steel Guitar	Ny Gt & Ste Gt
248	Jazz Guitar & Steel Guitar	Jazz Gt & Ste Gt
249	Distortion Steel Guitar	Dt Steel Guitar
250	Dark Steel Guitar	Dark Steel Gt
251	Warm Steel Guitar	Warm Steel Gt
252	Chorus Jazzy Guitar	Chorus Jazzy Gt
253	Bright Jazzy Guitar	Bright Jazzy Gt
254	Overdriven Jazzy Guitar	Over Jazzy Gt
255	Distortion Jazzy Guitar	Dist Jazzy Gt
256	Overdriven Octave Guitar	Over Octave Gt
257	Wah Octave Guitar	Wah Octave Gt
258	Jazz Octave Guitar	Jazz Octave Gt
259	Chorus Octave Guitar	Cho Octave Gt
260	Chorus Vintage Guitar	Cho Vintage Gt
261	Vintage Funk Guitar	Vintage Funk Gt
	-	
262	Overdriven Funk Guitar	Ovrdriv Funk Gt
262	Overdriven Funk Guitar Chorus Wah Guitar	Ovrdriv Funk Gt Chorus Wah Gt
<u> </u>	Chorus Wah Guitar	Chorus Wah Gt
263		
263 264	Chorus Wah Guitar Clean Vintage Guitar Dark Vintage Guitar	Chorus Wah Gt Clean Vintage Gt Dark Vintage Gt
263 264 265	Chorus Wah Guitar Clean Vintage Guitar	Chorus Wah Gt Clean Vintage Gt
263 264 265 266	Chorus Wah Guitar Clean Vintage Guitar Dark Vintage Guitar Bright Vintage Guitar	Chorus Wah Gt Clean Vintage Gt Dark Vintage Gt Brt Vintage Gt
263 264 265 266 267 268	Chorus Wah Guitar Clean Vintage Guitar Dark Vintage Guitar Bright Vintage Guitar Soft Vintage Guitar Dark Mute Guitar	Chorus Wah Gt Clean Vintage Gt Dark Vintage Gt Brt Vintage Gt Soft Vintage Gt Dark Mute Gt
263 264 265 266 267 268 269	Chorus Wah Guitar Clean Vintage Guitar Dark Vintage Guitar Bright Vintage Guitar Soft Vintage Guitar Dark Mute Guitar Chorus Mute Guitar	Chorus Wah Gt Clean Vintage Gt Dark Vintage Gt Brt Vintage Gt Soft Vintage Gt Dark Mute Gt Chorus Mute Gt
263 264 265 266 267 268 269 270	Chorus Wah Guitar Clean Vintage Guitar Dark Vintage Guitar Bright Vintage Guitar Soft Vintage Guitar Dark Mute Guitar Chorus Mute Guitar Overdrive Mute Guitar	Chorus Wah Gt Clean Vintage Gt Dark Vintage Gt Brt Vintage Gt Soft Vintage Gt Dark Mute Gt Chorus Mute Gt Overdrive Mute Gt
263 264 265 266 267 268 269 270 271	Chorus Wah Guitar Clean Vintage Guitar Dark Vintage Guitar Bright Vintage Guitar Soft Vintage Guitar Dark Mute Guitar Chorus Mute Guitar Overdrive Mute Guitar Distortion Mute Guitar	Chorus Wah Gt Clean Vintage Gt Dark Vintage Gt Brt Vintage Gt Soft Vintage Gt Dark Mute Gt Chorus Mute Gt Overdrive Mute Gt Dist Mute Gt
263 264 265 266 267 268 269 270 271 272	Chorus Wah Guitar Clean Vintage Guitar Dark Vintage Guitar Bright Vintage Guitar Soft Vintage Guitar Dark Mute Guitar Chorus Mute Guitar Overdrive Mute Guitar Distortion Mute Guitar Wah Mute Guitar	Chorus Wah Gt Clean Vintage Gt Dark Vintage Gt Brt Vintage Gt Soft Vintage Gt Dark Mute Gt Chorus Mute Gt Overdrive Mute Gt Dist Mute Gt Wah Mute Gt
263 264 265 266 267 268 269 270 271 272 273	Chorus Wah Guitar Clean Vintage Guitar Dark Vintage Guitar Bright Vintage Guitar Soft Vintage Guitar Dark Mute Guitar Chorus Mute Guitar Overdrive Mute Guitar Distortion Mute Guitar Wah Mute Guitar Pulse Mute Guitar	Chorus Wah Gt Clean Vintage Gt Dark Vintage Gt Brt Vintage Gt Soft Vintage Gt Dark Mute Gt Chorus Mute Gt Overdrive Mute Gt Dist Mute Gt Pulse Mute Gt
263 264 265 266 267 268 269 270 271 272	Chorus Wah Guitar Clean Vintage Guitar Dark Vintage Guitar Bright Vintage Guitar Soft Vintage Guitar Dark Mute Guitar Chorus Mute Guitar Overdrive Mute Guitar Distortion Mute Guitar Wah Mute Guitar	Chorus Wah Gt Clean Vintage Gt Dark Vintage Gt Brt Vintage Gt Soft Vintage Gt Dark Mute Gt Chorus Mute Gt Overdrive Mute Gt Dist Mute Gt Wah Mute Gt

276Dark Overdrive GuitarDark Over Gt277Bright Overdrive GuitarBright Over Gt278Soft Overdrive GuitarSoft Over Gt279Delay Overdrive GuitarDelay Over Gt280Delay Feedback GuitarDelay Feedback Gt281Chorus Feedback GuitarCho Feedback Gt282Wah Overdrive GuitarWah Over Gt283Dark Wah Overdrive GuitarDark Wah Over Gt284Chorus Distortion GuitarDark Dist Gt285Dark Distortion GuitarDark Dist Gt286Wah Distortion GuitarWah Dist Gt287Velocity Lead Guitar 3Velocity Lead Gt 3288Soft Distortion GuitarSoft Dist Gt289Bright Lead Guitar 3Bright Lead Gt 3290Modern Distortion GuitarDelay Dist Gt291Delay Distortion GuitarDelay Dist Gt292Finger Bass 1Finger Bass 1293Acoustic Bass 1Acoustic Bass 1
277Bright Overdrive GuitarBright Over Gt278Soft Overdrive GuitarSoft Over Gt279Delay Overdrive GuitarDelay Over Gt280Delay Feedback GuitarDelay Feedback Gt281Chorus Feedback GuitarCho Feedback Gt282Wah Overdrive GuitarWah Over Gt283Dark Wah Overdrive GuitarDark Wah Over Gt284Chorus Distortion GuitarDark Wah Over Gt285Dark Distortion GuitarDark Dist Gt286Wah Distortion GuitarWah Dist Gt287Velocity Lead Guitar 3Velocity Lead Gt 3288Soft Distortion GuitarSoft Dist Gt289Bright Lead Guitar 3Bright Lead Gt 3290Modern Distortion GuitarDelay Dist Gt291Delay Distortion GuitarDelay Dist Gt292Finger Bass 1Finger Bass 1
279Delay Overdrive GuitarDelay Over Gt280Delay Feedback GuitarDelay Feedback Gt281Chorus Feedback GuitarCho Feedback Gt282Wah Overdrive GuitarWah Over Gt283Dark Wah Overdrive GuitarDark Wah Over Gt284Chorus Distortion GuitarChorus Dist Gt285Dark Distortion GuitarDark Dist Gt286Wah Distortion GuitarWah Dist Gt287Velocity Lead Guitar 3Velocity Lead Gt 3288Soft Distortion GuitarSoft Dist Gt289Bright Lead Guitar 3Bright Lead Gt 3290Modern Distortion GuitarDelay Dist Gt291Delay Distortion GuitarDelay Dist Gt292Finger Bass 1Finger Bass 1
279Delay Overdrive GuitarDelay Over Gt280Delay Feedback GuitarDelay Feedback Gt281Chorus Feedback GuitarCho Feedback Gt282Wah Overdrive GuitarWah Over Gt283Dark Wah Overdrive GuitarDark Wah Over Gt284Chorus Distortion GuitarChorus Dist Gt285Dark Distortion GuitarDark Dist Gt286Wah Distortion GuitarWah Dist Gt287Velocity Lead Guitar 3Velocity Lead Gt 3288Soft Distortion GuitarSoft Dist Gt289Bright Lead Guitar 3Bright Lead Gt 3290Modern Distortion GuitarDelay Dist Gt291Delay Distortion GuitarDelay Dist Gt292Finger Bass 1Finger Bass 1
280Delay Feedback GuitarDelay Feedback Gt281Chorus Feedback GuitarCho Feedback Gt282Wah Overdrive GuitarWah Over Gt283Dark Wah Overdrive GuitarDark Wah Over Gt284Chorus Distortion GuitarDark Dist Gt285Dark Distortion GuitarDark Dist Gt286Wah Distortion GuitarWah Dist Gt287Velocity Lead Guitar 3Velocity Lead Gt 3288Soft Distortion GuitarSoft Dist Gt289Bright Lead Guitar 3Bright Lead Gt 3290Modern Distortion GuitarDelay Dist Gt291Delay Distortion GuitarDelay Dist Gt292Finger Bass 1Finger Bass 1
281Chorus Feedback GuitarCho Feedback Gt282Wah Overdrive GuitarWah Over Gt283Dark Wah Overdrive GuitarDark Wah Over Gt284Chorus Distortion GuitarChorus Dist Gt285Dark Distortion GuitarDark Dist Gt286Wah Distortion GuitarWah Dist Gt287Velocity Lead Guitar 3Velocity Lead Gt 3288Soft Distortion GuitarSoft Dist Gt289Bright Lead Guitar 3Bright Lead Gt 3290Modern Distortion GuitarModern Dist Gt291Delay Distortion GuitarDelay Dist Gt292Finger Bass 1Finger Bass 1
283Dark Wah Overdrive GuitarDark Wah Over Gt284Chorus Distortion GuitarChorus Dist Gt285Dark Distortion GuitarDark Dist Gt286Wah Distortion GuitarWah Dist Gt287Velocity Lead Guitar 3Velocity Lead Gt 3288Soft Distortion GuitarSoft Dist Gt289Bright Lead Guitar 3Bright Lead Gt 3290Modern Distortion GuitarModern Dist Gt291Delay Distortion GuitarDelay Dist Gt292Finger Bass 1Finger Bass 1
284Chorus Distortion GuitarChorus Dist Gt285Dark Distortion GuitarDark Dist Gt286Wah Distortion GuitarWah Dist Gt287Velocity Lead Guitar 3Velocity Lead Gt 3288Soft Distortion GuitarSoft Dist Gt289Bright Lead Guitar 3Bright Lead Gt 3290Modern Distortion GuitarModern Dist Gt291Delay Distortion GuitarDelay Dist Gt292Finger Bass 1Finger Bass 1
285Dark Distortion GuitarDark Dist Gt286Wah Distortion GuitarWah Dist Gt287Velocity Lead Guitar 3Velocity Lead Gt 3288Soft Distortion GuitarSoft Dist Gt289Bright Lead Guitar 3Bright Lead Gt 3290Modern Distortion GuitarModern Dist Gt291Delay Distortion GuitarDelay Dist Gt292Finger Bass 1Finger Bass 1
286Wah Distortion GuitarWah Dist Gt287Velocity Lead Guitar 3Velocity Lead Gt 3288Soft Distortion GuitarSoft Dist Gt289Bright Lead Guitar 3Bright Lead Gt 3290Modern Distortion GuitarModern Dist Gt291Delay Distortion GuitarDelay Dist Gt292Finger Bass 1Finger Bass 1
287Velocity Lead Guitar 3Velocity Lead Gt 3288Soft Distortion GuitarSoft Dist Gt289Bright Lead Guitar 3Bright Lead Gt 3290Modern Distortion GuitarModern Dist Gt291Delay Distortion GuitarDelay Dist Gt292Finger Bass 1Finger Bass 1
288Soft Distortion GuitarSoft Dist Gt289Bright Lead Guitar 3Bright Lead Gt 3290Modern Distortion GuitarModern Dist Gt291Delay Distortion GuitarDelay Dist Gt292Finger Bass 1Finger Bass 1
289Bright Lead Guitar 3Bright Lead Gt 3290Modern Distortion GuitarModern Dist Gt291Delay Distortion GuitarDelay Dist Gt292Finger Bass 1Finger Bass 1
290     Modern Distortion Guitar     Modern Dist Gt       291     Delay Distortion Guitar     Delay Dist Gt       292     Finger Bass 1     Finger Bass 1
291Delay Distortion GuitarDelay Dist Gt292Finger Bass 1Finger Bass 1
292   Finger Bass 1   Finger Bass 1
294 Pick Bass 1 Pick Bass 1
295 Fretless Bass 1 Fretless Bass 1
296 Slap Bass 1 Slap Bass 1
297 Resonant Bass Resonant Bass
298 Attack Pulse Attack Pulse
299 Resonant Bass 2 Resonant Bass 2
300 Analog Bass 1 Analog Bass 1
301 Resonance SynBass Resonance SynBass
302 Rock Bass Rock Bass
303 Fretless Bass 2 Fretless Bass 2
304 Pick Bass 2 Pick Bass 2
305 Finger Slap Bass Finger Slap Bass
306 Acoustic Bass & Cymbal Bass & Cymbal
307   Analog Bass 2   Analog Bass 2
308 Resonant Slap Bass Resonant SlapBass
309Warm Synth Bass 1Warm Syn Bass 1
310 Hammer 1 Hammer 1
311Synth Bass (rubber)Synth Bass (rubber)
312 Power Slap Bass Power Slap Bass
313   Finger Bass 2   Finger Bass 2
314   Warm Synth Bass 2   Warm Syn Bass 2
315 Mute Pick Bass Mute Pick Bass
316   Attack Pulse 2   Attack Pulse 2
317 Bright Finger Bass Brt Finger Bass
318Overdriven Finger BassOver Finger Bass
319   Distortion Finger Bass   Dt Finger Bass
320 Distortion Guitar & Finger Bass Dt Gt & Fngr Ba
321 Wah Finger Bass Wah Finger Bass
322   Finger Slap Bass 2   Fngr Slap Bass 2
323 Soft Wah Slap Bass Soft Wah Slap Ba
324   Dark Slap Bass     Dark Slap Bass
325 Bright Pick Bass Bright Pick Bass
326 Dark Pick Bass Dark Pick Bass
327 Overdriven Pick Bass Over Pick Bass
328 Distortion Guitar&Pick Bass DtGt&Pick Bass
329 Wah Pick Bass Wah Pick Bass
330   Chorus Pick Bass   Cho Pick Bass
331   Warm Chorus Pick Bass   Warm Cho Pick Bas

332       Rock Bass 2       Rock Bass 2         333       Bright Fretless Bass       Over Fret Bass         334       Overdriven Fretless Bass       Dist Fret Bass         335       Distortion Fretless Bass       Wah Fret Bass         336       Mute Fretless Bass       Wah Fret Bass         337       Mute Fretless Bass       Dark Fret Bass         338       Dark Fretless Bass       Dark Slap Bass         340       Slap Fretless Bass       Slap Fret Bass         341       Dark Slap Bass       Dark Slap Bass         342       Chorus Slap Bass       Dist K Slap Bass         342       Chorus Slap Bass       Dist K Slap Bass         344       Bright Resonant Slap Bass       Dick K Slap Bass         345       Dark Resonant Slap Bass       Wah Rt Slap Bass         346       Chorus Resonant Slap Bass       Wah Rt Slap Bass         347       Wah Resonant Slap Bass       Dick Power Slap Bas         348       Warm Resonant Slap Bass       Dick Power Slap Bas         349       Dark Power Slap Bass       Dick Power Slap Bas         340       Dark Power Slap Bass       Dick Power Slap Bas         351       Distortion Guitar & Power Slap Bas       Dick Power Slap Bas	·		
334Over Fret BassOver Fret Bass335Distortion Fretless BassDist Fret Bass336Wah Fretless BassWah Fret Bass337Mute Fretless BassDark Fret Bass338Dark Fretless BassDark Fret Bass339Pick Mute Fretless BassDark Slap Bass340Slap Fretless BassSlap Fret Bass341Dark Slap BassSlap Fret Bass342Chorus Slap BassChorus Slap Bass343Distortion Guitar & Slap BassDtf & Slap Bass344Bright Resonant Slap BassDtf & Slap Bass345Dark Resonant Slap BassWah Rt Slap Bass346Chorus Resonant Slap BassWah Rt Slap Bass347Wah Resonant Slap BassWah Rt Slap Bass348Warm Resonant Slap BassDt Power Slap Ba350Bright Power Slap BassDt Power Slap Ba351Distortion Power Slap BassDt Power Slap Ba352Distortion Power Slap BassDt Power Slap Ba353Overdriven Guitar & Power Slap BassDark Analog Bass354Chorus Power Slap BassDark Analog Bass355Wah Power Slap BassWah Powr Slp Ba356Wah Power Slap BassWah Powr Slp Ba357Dark Analog BassDark Analog Bass360Wah Analog BassDark Analog Bass361Distortion Guitar & Analog BassDark Analog Bass362Overdriven Guitar & Analog BassDark Hammer Analog Bas363Bright Analog BassDark	332	Rock Bass 2	Rock Bass 2
335Dist offer test bassDist Fret Bass336Wah Fretless BassWuh Fret Bass337Mute Fretless BassDark Fret Bass338Dark Fretless BassDark Fret Bass339Pick Mut Fretless BassDark Slap Bass340Slap Fretless BassDark Slap Bass341Dark Slap BassDark Slap Bass342Chorus Slap BassDist Slap Bass343Distortion Guitar & Slap BassDist & Slap Bass344Bright Resonant Slap BassDist R Slap Bass345Dark Resonant Slap BassDix Rt Slap Bass346Chorus Resonant Slap BassWah Rt Slap Bass347Wah Resonant Slap BassWah Rt Slap Bass348Warm Resonant Slap BassDix Power Slap Bas350Bright Power Slap BassDi Power Slap Bas351Distortion Fower Slap BassDi Power Slap Bas352Distortion Power Slap BassDi Power Slap Bas353Overdriven Guitar & Power Slap BassOverl & PowrSlp Ba354Bright Power Slap BassDark Analog Bass355Wah Power Slap BassDark Analog Bass356Bright Analog BassBt Analog Bass357Dark Analog BassDark Analog Bass358Bright Analog BassDark Analog Bass359Chorus Power Slap BassDark Analog Bass360Wah Analog BassBright Analog Bass361Distortion Guitar & Analog BassDark Analog Bas362Overdriven Guitar & Analog Bass <td< td=""><td>333</td><td>Bright Fretless Bass</td><td>Brt Fret Bass</td></td<>	333	Bright Fretless Bass	Brt Fret Bass
336Wah Fret BassWah Fret Bass337Mute Fretless BassDark Fret Bass338Dick Mute Fret BassDark Fret Bass339Pick Mute Fret BassSlap Fret Bass340Slap Fretless BassDark Slap Bass341Dark Slap BassDark Slap Bass342Chorus Slap BassDrot Slap Bass343Distortion Guitar & Slap BassDrot Slap Bass344Bright Resonant Slap BassDr Slap Bass345Dark Resonant Slap BassDk Rt Slap Bass346Chorus Resonant Slap BassWah Rt Slap Bass347Wah Resonant Slap BassWah Rt Slap Bass348Warm Resonant Slap BassDk Power Slap Bas349Dark Power Slap BassDk Power Slap Bas350Bright Power Slap BassDk Power Slap Ba351Distortion Guitar & Power Slap BassDr Ower Slap Ba352Distortion Guitar & Power Slap BassOvGt & PowrSlpBa353Overdriven Guitar & Power Slap BassOvGt & PowrSlpBa354Warm Power Slap BassWarm Powr Slap Bas355Wah Power Slap BassDark Analog Bass356Warm Power Slap BassDark Analog Bass357Dark Analog BassDark Analog Bass368Ordriven Guitar & Analog BassDrof & Analog Bas369Chorus Analog BassDark Analog Bas360Wah Analog BassDark Analog Bas361Distortion Guitar & Analog BasOvGt & Analog Bas362Overdriven Guitar & Analog Ba	334	Overdriven Fretless Bass	Over Fret Bass
337Mute Fretless BassMute Fret Bass338Dark Fretless BassDark Fret Bass339Pick Mute Fretless BassPick Mu Fret Bass340Slap Fretless BassSlap Fret Bass341Dark Slap BassDark Slap Bass342Chorus Slap BassDark Slap Bass343Distortion Guitar & Slap BassDit & Slap Bass344Bright Resonant Slap BassDit & Slap Bass345Dark Resonant Slap BassDit & Slap Bass346Chorus Resonant Slap BassWah Rt Slap Bass347Wah Resonant Slap BassWah Rt Slap Bass348Warm Resonant Slap BassDit Power Slap Bas349Dark Power Slap BassDit Power Slap Bas349Dark Power Slap BassDit Power Slap Bas351Distortion Ower Slap BassDit Orour Slap Bas352Distortion Guitar & Power Slap BassOvGt & PowrSlpBa353Overdriven Guitar & Power Slap BassOvGt & PowrSlpBa354Chorus Power Slap BassDark Analog Bass355Wah Power Slap BassDark Analog Bass356Warm Power Slap BassDark Analog Bass357Dark Analog BassDark Analog Bass358Bright Analog BassDark Analog Bass369Chorus Analog BassDistortion Guitar & Analog Bass360Wah Analog BassDark Analog Bas361Distortion Guitar & Analog BassDist Analog Bas362Overdriven Guitar & Analog BasDist Analog Bas363Br	335	Distortion Fretless Bass	Dist Fret Bass
338Dark Fretless BassDark Fret Bass339Pick Mute Fretless BassPick Mu Fret Bass341Dark Slap BassDark Slap Bass342Chorus Slap BassChorus Slap Bass343Distortion Guitar & Slap BassDtf & Slap Bass344Bright Resonant Slap BassDt Rt Slap Bass345Dark Resonant Slap BassDt Rt Slap Bass346Chorus Slap BassDt Rt Slap Bass347Wah Resonant Slap BassWah Rt Slap Bass348Warm Resonant Slap BassWarm Rt Slap Bas349Dark Power Slap BassDt Power Slap Ba350Bright Power Slap BassDt Power Slap Ba351Distortion Power Slap BassDt Power Slap Ba352Distortion Guitar & Power Slap BassOvGt & PowrSlpBa353Overdriven Guitar & Power Slap BassOvGt & PowrSlpBa354Chorus Power Slap BassWarm Powr Slp Ba355Wah Power Slap BassWarm Powr Slp Ba356Warm Power Slap BassDark Analog Bass368Bright Analog BassDark Analog Bass369Dark Analog BassDark Analog Bass360Wah Analog BassDark Analog Bass361Distortion Guitar & Analog BassDroft & Analog Bas362Overdriven Guitar & Analog BassDark Analog Bas363Hammer Analog BassDark Analog Bas364Dark Hammer BasDark Hammer Analog Bas365Dirdt Hamer BasDark Hammer Ba366Pulse Attack Bas <td< td=""><td>336</td><td>Wah Fretless Bass</td><td>Wah Fret Bass</td></td<>	336	Wah Fretless Bass	Wah Fret Bass
339Pick Mut Fretless BassPick Mu Fret Bass340Slap Fretless BassSlap Fret Bass341Dark Slap BassDark Slap Bass342Chorus Slap BassChorus Slap Bass343Distortion Guitar & Slap BassDiGt & Slap Bass344Bright Resonant Slap BassDiK t Slap Bass345Dark Resonant Slap BassDik Rt Slap Bass346Chorus Resonant Slap BassWah Rt Slap Bass347Wah Resonant Slap BassWah Rt Slap Bass348Warm Resonant Slap BassDik Power Slap Bas349Dark Power Slap BassDik Power Slap Bas351Distortion Power Slap BassDit Power Slap Bas352Distortion Guitar & Power Slap BassDit Oft & PowrSlpBa353Overdriven Guitar & Power Slap BassOver Slap Bas354Wah Power Slap BassWah Powr Slp Ba355Wah Power Slap BassWah Powr Slp Ba356Warm Power Slap BassWarm Powr Slp Ba357Dark Analog BassDidt & Analog Bass368Bright Analog BassDidt & Analog Bass369Chorus Analog BassDidt & Analog Bass361Distortion Guitar & Analog BassDidt & Analog Bas362Nach Analog BassDidt & Analog Bas363Bright Analog BassDidt & Analog Bas364Dark Analog BassDidt & Analog Bas365Bright Analog BassDidt & Analog Bas366Distortion Guitar & Analog BassDidt & Analog Bas367Dar	337	Mute Fretless Bass	Mute Fret Bass
340Slap Fretless BassSlap Fret Bass341Dark Slap BassDark Slap Bass342Chorus Slap BassDtot & Slap Bass343Distorion Guitar & Slap BassDtGt & Slap Bass344Bright Resonant Slap BassBt Rt Slap Bass345Dark Resonant Slap BassDk Rt Slap Bass346Chorus Resonant Slap BassDk Rt Slap Bass347Wah Resonant Slap BassWah Rt Slap Bass348Warm Resonant Slap BassDk Power Slap Bas349Dark Power Slap BassDk Power Slap Ba350Bright Power Slap BassDt Power Slap Ba351Distortion Power Slap BassDt Power Slap Ba352Distortion Guitar & Power Slap BassDt Ot & PowrSlpBa353Overdriven Guitar & Power Slap BassOt & PowrSlpBa354Khorus Power Slap BassWah Powr Slp Ba355Wah Power Slap BassWarm Powr Slp Ba356Warm Power Slap BassWarm Powr Slp Ba357Dark Analog BassBt Analog Bass358Bright Analog BassDark Analog Bass360Wah Analog BassDto Analog Bass361Distortion Guitar & Analog BassDto K Analog Bas362Overdriven Guitar & Analog BassDto K Analog Bas363Dordriven Guitar & Analog BassDto K Analog Ba364Dark Hammer BaBright Attack Ba365Bright Attack BassBright Attack Ba366Pulse Attack BassBright Attack Ba367Drous Pulse Bass<	338	Dark Fretless Bass	Dark Fret Bass
341Dark Slap BassDark Slap Bass342Chorus Slap BassChorus Slap Bass343Distortion Guitar & Slap BassDtGt & Slap Bass344Bright Resonant Slap BassDk Rt Slap Bass345Dark Resonant Slap BassDk Rt Slap Bass346Chorus Resonant Slap BassChs Rt Slap Bass347Wah Resonant Slap BassDk Power Slap Bas348Warm Resonant Slap BassDk Power Slap Bas349Dark Power Slap BassDk Power Slap Ba350Bright Power Slap BassDt Power Slap Ba351Distortion Guitar & Power Slap BassDt Gt & PowrSlpBa352Distortion Guitar & Power Slap BassOver & Power Slap Ba353Overdriven Guitar & Power Slap BassOver & Power Slap Ba354Chorus Power Slap BassWah Power Slap Ba355Wah Power Slap BassWah Power Slap Ba356Warm Power Slap BassWarm Powr Slp Ba357Dark Analog BassDark Analog Bass368Bright Analog BassDark Analog Bass359Chorus Analog BassDark Analog Bass360Wah Analog BassDroft & Analog Bas361Distortion Guitar & Analog BassDroft & Analog Bas362Overdriven Guitar & Analog BassDroft & Analog Bas364Dark Hammer Analog BassDroft & Analog Bas365Bright Attack BassBright Pulse Bas366Pulse Attack BassPower Analog Ba367Bright Pulse BassDorte Analog Ba	339	Pick Mute Fretless Bass	Pick Mu Fret Bass
342Chorus Slap BassChorus Slap Bass343Distortion Guitar & Slap BassDtGt & Slap Bass344Bright Resonant Slap BassBt Rt Slap Bass345Dark Resonant Slap BassDk Rt Slap Bass346Chorus Resonant Slap BassWah Rt Slap Bass347Wah Resonant Slap BassWah Rt Slap Bass348Warm Resonant Slap BassWah Rt Slap Bass349Dark Power Slap BassDk Power Slap Ba350Bright Power Slap BassDt Power Slap Ba351Distortion Guitar & Power Slap BassDt Gt & PowrSlpBa352Distortion Guitar & Power Slap BassOverd & PowrSlpBa353Overdriven Guitar & Power Slap BassOver Slap Bas354Chorus Power Slap BassWah Powr Slp Ba355Wah Power Slap BassWah Powr Slp Ba356Warm Power Slap BassWah Powr Slp Ba357Dark Analog BassDark Analog Bass360Wah Analog BassCho Analog Bass361Distortion Guitar & Analog BassDtGt & Analog Bass362Overdriven Guitar & Analog BassDtGt & Analog Bas363Hammer Analog BassDtGt & Analog Bas364Dark Hammer BassDark Hammer Ba365Bright Attack BassBright Attack Ba366Dtave Analog BassOctave Analog Bas367Bright Pulse BassDerk Hammer Ba368Grateve Analog BassDerk Hammer Ba369Bright Pulse BassDerk Hammer Ba366Darke Analog	340	Slap Fretless Bass	Slap Fret Bass
343Distortion Guitar & Slap BassDtGt & Slap Bass344Bright Resonant Slap BassBt Rt Slap Bass345Dark Resonant Slap BassDk Rt Slap Bass346Chorus Resonant Slap BassWah Rt Slap Bass347Wah Resonant Slap BassWarm Rt Slap Bas348Warm Resonant Slap BassWarm Rt Slap Bas349Dark Power Slap BassDk Power Slap Ba350Bright Power Slap BassDt Power Slap Ba351Distortion Power Slap BassDt Power Slap Ba352Distortion Guitar & Power Slap BassOvGt & PowrSlpBa353Overdriven Guitar & Power Slap BassOvGt & PowrSlpBa354Chorus Power Slap BassOvGt & PowrSlpBa355Wah Power Slap BassOver Analog Bass356Warm Power Slap BassDark Analog Bass357Dark Analog BassBat Analog Bass358Bright Analog BassBt Analog Bass359Chorus Analog BassDtGt & Analog Bass360Wah Analog BassDtGt & Analog Bas361Distortion Guitar & Analog BassDtGt & Analog Bas362Overdriven Guitar & Analog BassDtGt & Analog Bas363Hammer Analog BassDtGt & Analog Bas364Dark Hammer BassDark Hammer Ba365Bright Attack BassBright Attack Ba366Pulse Attack BassDrdie Attack Ba367Bright Pulse BassPower Analog Bas368Octave Analog BassPower Analog Bas370Power Pulse	341	Dark Slap Bass	Dark Slap Bass
344Bright Resonant Slap BassBt Rt Slap Bass345Dark Resonant Slap BassDk Rt Slap Bass346Chorus Resonant Slap BassChs Rt Slap Bass347Wah Resonant Slap BassWarm Rt Slap Bass348Warm Resonant Slap BassWarm Rt Slap Bas349Dark Power Slap BassDk Power Slap Ba350Bright Power Slap BassDt Power Slap Ba351Distortion Power Slap BassDt Power Slap Ba352Distortion Guitar & Power Slap BassOtG & PowrSlpBa353Overdriven Guitar & Power Slap BassOtG & PowrSlpBa354Chorus Power Slap BassOtG & PowrSlpBa355Wah Power Slap BassWah Powr Slp Ba356Warm Power Slap BassWarm Powr Slp Ba357Dark Analog BassDark Analog Bass358Bright Analog BassBt Analog Bass360Wah Analog BassDtG Analog Bass361Distortion Guitar & Analog BassOtG & Analog Bas362Overdriven Guitar & Analog BassDtG & Analog Bas363Hammer Analog BassDtG & Analog Bas364Dark Hammer BassDark Hammer Ba365Bright Attack BasBright Attack Ba366Pulse Attack BassBright Attack Ba367Bright Attack BassBright Pulse Ba368Octave Analog BassOctave Analog Bas370Power Analog BassOctave Analog Ba371Wah Pulse BassPower Analog Ba372Chorus Pulse BassChorus Pul	342	Chorus Slap Bass	Chorus Slap Bass
345Dark Resonant Slap BassDk Rt Slap Bass346Chorus Resonant Slap BassChs Rt Slap Bass347Wah Resonant Slap BassWah Rt Slap Bass348Warm Resonant Slap BassDk Power Slap Bas349Dark Power Slap BassDk Power Slap Ba350Bright Power Slap BassDt Power Slap Ba351Distortion Power Slap BassDt Power Slap Ba352Distortion Guitar & Power Slap BassOvcf & PowrSlpBa353Overdriven Guitar & Power Slap BassOvcf & PowrSlpBa354Chorus Power Slap BassWah Powr Slp Ba355Wah Power Slap BassWah Powr Slp Ba356Warm Power Slap BassWarm Powr Slp Ba357Dark Analog BassDark Analog Bass360Wah Analog BassDark Analog Bass361Distortion Guitar & Analog BassOtf & Analog Bass362Overdriven Guitar & Analog BassDtf & Analog Bass363Bright Analog BassDtf & Analog Bass364Dark Hanlog BassDtf & Analog Bas365Bright Attack BassDark Hammer Analog Ba366Distortion Guitar & Analog BassDtf & Analog Ba367Dark Hammer BassDark Hammer Ba368Bright Attack BassBright Attack Ba369Power Analog BassOctave Analog Ba370Power Pulse BassOctave Analog Ba371Wah Pulse BassSolo Strings372Chorus Pulse BassSolo Strings374Slow Strings 1Slow	343	Distortion Guitar & Slap Bass	DtGt & Slap Bass
346Chorus Resonant Slap BassChs Rt Slap Bass347Wah Resonant Slap BassWah Rt Slap Bass348Warm Resonant Slap BassWarm Rt Slap Ba349Dark Power Slap BassDk Power Slap Ba350Bright Power Slap BassDt Power Slap Ba351Distortion Power Slap BassDtGt & PowrSlpBa353Overdriven Guitar & Power Slap BassOvGt & PowrSlpBa354Chorus Power Slap BassOvGt & PowrSlpBa355Wah Power Slap BassCho Powr Slp Ba356Warm Power Slap BassWarn Powr Slp Ba357Dark Analog BassBark Analog Bass358Bright Analog BassBt Analog Bass360Wah Analog BassCho Analog Bass361Distortion Guitar & Analog BassOvGt & Analog Bas362Overdriven Guitar & Analog BassDrok Analog Bas363Hammer Analog BassDrok Analog Bas364Dark Hammer BassDark Hammer Ba365Bright Attack BassDrok Hammer Ba366Pulse Attack BassDrok Hammer Ba367Bright Pulse BassOctave Analog Ba370Power Pulse BassOctave Analog Ba371Wah Pulse BassDotak Hammer Ba372Chorus Pulse BassPower Analog Ba374Otrave Analog BassOctave Analog Ba375Bright Pulse BassDotar Analog Ba376Power Pulse BassDotar Analog Ba371Wah Pulse BassPower Pulse Ba <trr<tr>372Chor</trr<tr>	344	Bright Resonant Slap Bass	Bt Rt Slap Bass
347Wah Resonant Slap BassWah Rt Slap Bass348Warm Resonant Slap BassDark Power Slap BassDk Power Slap Ba350Bright Power Slap BassDt Power Slap Ba351Distortion Power Slap BassDt Power Slap Ba352Distortion Guitar & Power Slap BassDt Gt & PowrSlpBa353Overdriven Guitar & Power Slap BassCho Powr Slp Ba354Chorus Power Slap BassCho Powr Slp Ba355Wah Power Slap BassWah Powr Slp Ba356Warm Power Slap BassWah Powr Slp Ba357Dark Analog BassDark Analog Bass358Bright Analog BassDark Analog Bass360Wah Analog BassDark Analog Bass361Distortion Guitar & Analog BassDift & Analog Bass362Overdriven Guitar & Analog BassDift & Analog Bas363Hammer Analog BassDift & Analog Bas364Dark Hammer BassDark Hammer Analog Ba365Bright Attack BassBright Attack Ba366Pulse Attack BassPulse Attack Ba370Power Analog BassOctave Analog Ba371Wah Pulse BassSolo Strings372Chorus Pulse BassPower Analog Ba374Slow Strings 1Slow Strings 1375Sweet CelloSweet Cello374Slow Strings 2Slow Strings 2375Slow Strings 3Slow Strings 3388Chorus Pulse BassSlow Strings 1375Sweet CelloSweet Cello <trr></trr>	345	Dark Resonant Slap Bass	Dk Rt Slap Bass
348Warm Resonant Slap BassWarm Rt Slap Ba349Dark Power Slap BassDk Power Slap Ba350Bright Power Slap BassDt Power Slap Ba351Distortion Power Slap BassDt Power Slap Ba352Distortion Guitar & Power Slap BassOvGt & PowrSlpBa353Overdriven Guitar & Power Slap BassOvGt & PowrSlpBa354Chorus Power Slap BassWah Powr Slp Ba355Wah Power Slap BassWah Powr Slp Ba356Warm Power Slap BassWah Powr Slp Ba357Dark Analog BassDark Analog Bass358Bright Analog BassDark Analog Bass369Chorus Analog BassCho Analog Bass360Wah Analog BassOtot & Analog Bass361Distortion Guitar & Analog BassDtGt & Analog Bas362Overdriven Guitar & Analog BassOtoft & Analog Bas363Hammer Analog BassDtGt & Analog Bas364Dark Hammer BassDark Hammer Ba365Bright Attack BassBright Attack Ba366Pulse Attack BassDistript Pulse Ba367Bright Pulse BassOctave Analog Ba368Octave Analog BassOctave Analog Ba379Power Analog BassOctave Analog Ba370Power Pulse BassOctave Analog Ba371Wah Pulse BassOctave Analog Ba372Chorus Pulse BassOctave Analog Ba373Solo StringsSolo Strings374Slow Strings 1Slow Strings 1375 <td>346</td> <td>Chorus Resonant Slap Bass</td> <td>Chs Rt Slap Bass</td>	346	Chorus Resonant Slap Bass	Chs Rt Slap Bass
348Warm Resonant Slap BassWarm Rt Slap Ba349Dark Power Slap BassDk Power Slap Ba350Bright Power Slap BassDt Power Slap Ba351Distortion Power Slap BassDt Power Slap Ba352Distortion Guitar & Power Slap BassOvGt & PowrSlpBa353Overdriven Guitar & Power Slap BassOvGt & PowrSlpBa354Chorus Power Slap BassWah Powr Slp Ba355Wah Power Slap BassWah Powr Slp Ba356Warm Power Slap BassWah Powr Slp Ba357Dark Analog BassDark Analog Bass358Bright Analog BassDark Analog Bass369Chorus Analog BassCho Analog Bass360Wah Analog BassOtot & Analog Bass361Distortion Guitar & Analog BassDtGt & Analog Bas362Overdriven Guitar & Analog BassOtoft & Analog Bas363Hammer Analog BassDtGt & Analog Bas364Dark Hammer BassDark Hammer Ba365Bright Attack BassBright Attack Ba366Pulse Attack BassDistript Pulse Ba367Bright Pulse BassOctave Analog Ba368Octave Analog BassOctave Analog Ba379Power Analog BassOctave Analog Ba370Power Pulse BassOctave Analog Ba371Wah Pulse BassOctave Analog Ba372Chorus Pulse BassOctave Analog Ba373Solo StringsSolo Strings374Slow Strings 1Slow Strings 1375 <td>347</td> <td>Wah Resonant Slap Bass</td> <td>Wah Rt Slap Bass</td>	347	Wah Resonant Slap Bass	Wah Rt Slap Bass
349Dark Power Slap BassDk Power Slap Ba350Bright Power Slap BassBt Power Slap Ba351Distortion Power Slap BassDt Power Slap Ba352Distortion Guitar & Power Slap BassDtGt & PowrSlpBa353Overdriven Guitar & Power Slap BassOvGt & PowrSlpBa354Chorus Power Slap BassOvGt & PowrSlp Ba355Wah Power Slap BassWah Powr Slp Ba356Warm Power Slap BassWah Powr Slp Ba357Dark Analog BassDark Analog Bass358Bright Analog BassDark Analog Bass359Chorus Analog BassCho Analog Bass360Wah Analog BassDistortion Guitar & Analog Bass361Distortion Guitar & Analog BassOvGt & Analog Bas362Overdriven Guitar & Analog BassOvGt & Analog Bas363Hammer Analog BassDork Hammer Analog Ba364Dark Hammer BassDark Hammer Ba365Bright Attack BassDistortion Guitar & Analog Bass366Pulse Attack BassPulse Attack Ba367Bright Pulse BassOctave Analog Ba368Octave Analog BassOctave Analog Ba371Vah Pulse BassOctave Analog Ba372Power Pulse BassOctave Analog Ba373Solo StringsSolo Strings374Slow Strings 1Slow Strings 1375Sweet CelloSweet Cello374Slow Strings 2Slow Strings 2380Contrabass 1Contrabass 1381 </td <td>348</td> <td>-</td> <td>Warm Rt Slap Ba</td>	348	-	Warm Rt Slap Ba
350Bright Power Slap BassBt Power Slap Ba351Distortion Power Slap BassDt Power Slap Ba352Distortion Guitar & Power Slap BassOvGt & PowrSlpBa353Overdriven Guitar & Power Slap BassOvGt & PowrSlpBa354Chorus Power Slap BassWah Powr Slp Ba355Wah Power Slap BassWah Powr Slp Ba356Warm Power Slap BassWarm Powr Slp Ba357Dark Analog BassDark Analog Bass358Bright Analog BassDark Analog Bass359Chorus Analog BassOvGt & Analog Bass360Wah Analog BassDtGt & Analog Bass361Distortion Guitar & Analog BassOvGt & Analog Bas362Overdriven Guitar & Analog BassOvGt & Analog Bas363Hammer Analog BassDark Hange Bas364Dark Hammer BassDark Hammer Ba365Bright Attack BassPulse Attack Ba366Pulse Attack BassPulse Attack Ba367Bright Pulse BassOctave Analog Bas370Power Analog BassOctave Analog Bas371Wah Pulse BassCho Pulse Bass372Chorus Pulse BassCho Pulse Bass374Slow Strings 1Slow Strings 1375Sweet ViolinSweet Violin376Sweet CelloSweet Cello377The Strings 1The Strings 1378Orchestra 1Orchestra 1379Slow Strings 2Slow Strings 3380Contrabass 1Contrabass 1 <td>349</td> <td></td> <td></td>	349		
351Distortion Power Slap BassDt Power Slap Ba352Distortion Guitar & Power Slap BassDtGt & PowrSlpBa353Overdriven Guitar & Power Slap BassOvGt & PowrSlpBa354Chorus Power Slap BassOvGt & Powr Slp Ba355Wah Power Slap BassWah Powr Slp Ba356Warm Power Slap BassWarm Powr Slp Ba357Dark Analog BassDark Analog Bass358Bright Analog BassBt Analog Bass360Wah Analog BassCho Analog Bass361Distortion Guitar & Analog BassOvGt & Analog Bas362Overdriven Guitar & Analog BassOvGt & Analog Bas363Hammer Analog BassOvGt & Analog Bas364Dark Hammer BassDark Hammer Analog Bas365Bright Attack BassPulse Attack Ba366Pulse Attack BassPulse Attack Ba367Bright Pulse BassOctave Analog Bas368Octave Analog BassOctave Analog Bas379Power Pulse BassPower Pulse Ba370Power Analog BassPower Pulse Ba371Wah Pulse BassCho Pulse Bass372Chorus Pulse BassCho Pulse Bass373Solo StringsSolo Strings374Slow Strings 1Slow Strings 1375Sweet CelloSweet Cello376Sweet CelloSweet Cello377The Strings 1The Strings 1378Orchestra 1Orchestra 1379Slow Strings 3Slow Strings 3 <tr< td=""><td></td><td></td><td></td></tr<>			
352Distortion Guitar & Power Slap BassDtGt & PowrSlpBa353Overdriven Guitar & Power Slap BassOvGt & PowrSlpBa354Chorus Power Slap BassWah Powr Slp Ba355Wah Power Slap BassWarm Powr Slp Ba356Warm Power Slap BassWarm Powr Slp Ba357Dark Analog BassDark Analog Bass358Bright Analog BassBt Analog Bass359Chorus Analog BassCho Analog Bass360Wah Analog BassWah Analog Bass361Distortion Guitar & Analog BassDtGt & Analog Bas362Overdriven Guitar & Analog BassOvGt & Analog Bas363Hammer Analog BassOvGt & Analog Bas364Dark Hammer BassDark Hammer Ba365Bright Attack BassBright Attack Ba366Pulse Attack BassPulse Attack Ba367Bright Pulse BassOctave Analog Bass370Power Analog BassOctave Analog Bas371Wah Pulse BassSolo Strings372Chorus Pulse BassPower Pulse Ba373Solo Strings 1Slow Strings 1374Slow Strings 1Slow Strings 1375Sweet CelloSweet Cello376Sweet CelloSweet Cello377The Strings 1The Strings 1378Orchestra 1Orchestra 1379Slow Strings 2Slow Strings 2380Contrabass 1Contrabass 1381Chamber MusicChamber Music382Strings &			
353Overdriven Guitar & Power Slap BassOvGt & PowrSlpBa354Chorus Power Slap BassCho Powr Slp Ba355Wah Power Slap BassWah Powr Slp Ba356Warm Power Slap BassWarm Powr Slp Ba357Dark Analog BassDark Analog Bass358Bright Analog BassDark Analog Bass360Wah Analog BassCho Analog Bass361Distortion Guitar & Analog BassOvGt & Analog Bass362Overdriven Guitar & Analog BassOvGt & Analog Bas363Bistortion Guitar & Analog BassOvGt & Analog Bas364Dark Hammer Analog BassOvGt & Analog Ba365Bright Attack BassBright Attack Ba366Pulse Attack BassBright Pulse Ba367Bright Pulse BassOctave Analog Bas370Power Analog BassPower Analog Ba371Wah Pulse BassSolo Strings372Chorus Pulse BassSolo Strings373Solo Strings 1Slow Strings 1374Slow Strings 1Slow Strings 1375Sweet CelloSweet Cello377The Strings 1The Strings 1378Orchestra 1Orchestra 1379Slow Strings 3Slow Strings 3383Strings 4Slow Strings 3384Strings & Brass 1Strings&Brass 1385Strings & Brass 1Strings&Brass 2384Strings & Brass 1Strings&Brass 2385Strings & Brass 1Strings&Brass 2			
354Chorus Power Slap BassCho Powr Slp Ba355Wah Power Slap BassWarm Powr Slp Ba356Warm Power Slap BassDark Analog Bass357Dark Analog BassDark Analog Bass358Bright Analog BassBt Analog Bass359Chorus Analog BassCho Analog Bass360Wah Analog BassWah Analog Bass361Distortion Guitar & Analog BassDtGt & Analog Bas362Overdriven Guitar & Analog BassOvGt & Analog Ba363Hammer Analog BassDark Hammer Analog Ba364Dark Hammer BassDark Hammer Ba365Bright Attack BassBright Attack Ba366Pulse Attack BassPulse Attack Ba367Bright Pulse BassOctave Analog Bas368Octave Analog BassOctave Analog Ba370Power Analog BassPower Analog Ba371Wah Pulse BassPower Pulse Bas372Chorus Pulse BassPower Pulse Bass374Slow Strings 1Slow Strings 1375Sweet CelloSweet Cello377The Strings 1The Strings 1378Orchestra 1Orchestra 1379Slow Strings 2Slow Strings 3383Strings 4 Brass 1Strings & Brass 1384Strings & Brass 1Strings & Brass 1385Strings & Brass 2Strings & Brass 2386Strings & Brass 1Strings & Brass 2386Strings & Brass 2Strings & Brass 2386Str			
355Wah Power Slap BassWah Powr Slp Ba356Warm Power Slap BassWarm Powr Slp Ba357Dark Analog BassDark Analog Bass358Bright Analog BassBt Analog Bass359Chorus Analog BassCho Analog Bass360Wah Analog BassWah Analog Bass361Distortion Guitar & Analog BassDtGt & Analog Bas362Overdriven Guitar & Analog BassDvGt & Analog Ba363Hammer Analog BassDark Hammer Analog Ba364Dark Hammer BassDark Hammer Ba365Bright Attack BassBright Attack Ba366Pulse Attack BassPulse Attack Ba367Bright Pulse BassOctave Analog Bas368Octave Analog BassOctave Analog Ba370Power Analog BassPower Analog Ba371Wah Pulse BassPower Pulse Ba372Chorus Pulse BassChorus Pulse Bass373Solo StringsSolo Strings374Slow Strings 1Slow Strings 1375Sweet CelloSweet Cello377The Strings 1The Strings 1378Orchestra 1Orchestra 1379Slow Strings 3Slow Strings 3383Strings & Brass 1Strings & Brass 1384Strings & Brass 2Strings & Brass 2385Strings & Brass 2Strings & Flute			
356Warm Power Slap BassWarm Powr Slp Ba357Dark Analog BassDark Analog Bass358Bright Analog BassBt Analog Bass359Chorus Analog BassCho Analog Bass360Wah Analog BassWah Analog Bass361Distortion Guitar & Analog BassDtGt & Analog Bas362Overdriven Guitar & Analog BassOvGt & Analog Ba363Hammer Analog BassDurk Hammer Analog Ba364Dark Hammer BassDark Hammer Ba365Bright Attack BassBright Attack Ba366Pulse Attack BassPulse Attack Ba367Bright Pulse BassOctave Analog Ba368Octave Analog BassOctave Analog Ba370Power Analog BassPower Analog Ba371Wah Pulse BassWah Pulse Bass372Chorus Pulse BassChorus Pulse Bass373Solo StringsSolo Strings374Slow Strings 1Slow Strings 1375Sweet CelloSweet Cello377The Strings 1The Strings 1378Orchestra 1Orchestra 1379Slow Strings 3Slow Strings 3383Strings & Brass 1Strings&Brass 1384Strings & Brass 2Strings & Flute385Strings & FluteStrings & Flute			
357Dark Analog BassDark Analog Bass358Bright Analog BassBt Analog Bass359Chorus Analog BassCho Analog Bass360Wah Analog BassWah Analog Bass361Distortion Guitar & Analog BassDtGt & Analog Bas362Overdriven Guitar & Analog BassOvGt & Analog Ba363Hammer Analog BassDark Hammer Analog Ba364Dark Hammer BassDark Hammer Ba365Bright Attack BassBright Attack Ba366Pulse Attack BassBright Pulse Ba367Bright Pulse BassOctave Analog Ba368Octave Analog BassOctave Analog Ba370Power Analog BassPower Analog Ba371Wah Pulse BassChorus Pulse Ba372Chorus Pulse BassCho Pulse Bass373Solo StringsSolo Strings374Slow Strings 1Slow Strings 1375Sweet CelloSweet Cello377The Strings 1The Strings 1378Orchestra 1Orchestra 1379Slow Strings 3Slow Strings 3383Strings & Brass 1Strings&Brass 1384Strings & Brass 1Strings & Flute385Strings & FluteStrings & Flute			
358Bright Analog BassBt Analog Bass359Chorus Analog BassCho Analog Bass360Wah Analog BassWah Analog Bass361Distortion Guitar & Analog BassDtGt & Analog Bas362Overdriven Guitar & Analog BassOvGt & Analog Ba363Hammer Analog BassDark Hammer Ba364Dark Hammer BassDark Hammer Ba365Bright Attack BassBright Attack Ba366Pulse Attack BassBright Attack Ba367Bright Pulse BassBright Pulse Ba368Octave Analog BassOctave Analog Ba369Power Analog BassPower Analog Ba370Power Analog BassPower Analog Ba371Wah Pulse BassPower Pulse Ba372Chorus Pulse BassWah Pulse Bass373Solo StringsSolo Strings374Slow Strings 1Slow Strings 1375Sweet CelloSweet Cello377The Strings 1The Strings 1378Orchestra 1Orchestra 1379Slow Strings 3Slow Strings 3383Strings & Brass 1Strings&Brass 1384Strings & Brass 1Strings&Brass 2385Strings & FluteStrings & Flute			
359Chorus Analog BassCho Analog Bass360Wah Analog BassWah Analog Bass361Distortion Guitar & Analog BassDtGt & Analog Ba362Overdriven Guitar & Analog BassOvGt & Analog Ba363Hammer Analog BassDark Hammer Analog Ba364Dark Hammer BassDark Hammer Ba365Bright Attack BassPulse Attack Ba366Pulse Attack BassPulse Attack Ba367Bright Pulse BassOctave Analog Ba368Octave Analog BassOctave Analog Ba370Power Analog BassPower Analog Ba371Wah Pulse BassPower Pulse Ba372Chorus Pulse BassCho Pulse Bass373Solo StringsSolo Strings374Slow Strings 1Slow Strings 1375Sweet ViolinSweet Cello377The Strings 1The Strings 1378Orchestra 1Orchestra 1379Slow Strings 2Slow Strings 3383Strings & Slow Strings 3Slow Strings 3383Strings & Brass 1Strings&Brass 1384Strings & Brass 2Strings & Slow Strings 2385Strings & Brass 2Strings & Slow Strings 3383Strings & Brass 2Strings & Slow Strings 3384Strings & Brass 1Strings & Flute385Strings & FluteStrings & Flute			
360Wah Analog BassWah Analog Bass361Distortion Guitar & Analog BassDtGt & Analog Bas362Overdriven Guitar & Analog BassOvGt & Analog Ba363Hammer Analog BassHammer Analog Ba364Dark Hammer BassDark Hammer Ba365Bright Attack BassBright Attack Ba366Pulse Attack BassPulse Attack Ba367Bright Pulse BassBright Pulse Ba368Octave Analog BassOctave Analog Ba370Power Analog BassPower Analog Ba371Wah Pulse BassPower Pulse Ba372Chorus Pulse BassChorus Pulse Bass373Solo StringsSolo Strings374Slow Strings 1Slow Strings 1375Sweet CelloSweet Cello377The Strings 1The Strings 1378Orchestra 1Orchestra 1379Slow Strings 2Slow Strings 3380Contrabass 1Contrabass 1381Chamber MusicChamber Music383Strings & Brass 1Strings&Brass 2384Strings & Brass 2Strings & Strings & Slow Strings 3385Strings & Brass 1Strings & Flute			
361Distortion Guitar & Analog BassDtGt & Analog Ba362Overdriven Guitar & Analog BassOvGt & Analog Ba363Hammer Analog BassHammer Analog Ba364Dark Hammer BassDark Hammer Ba365Bright Attack BassBright Attack Ba366Pulse Attack BassPulse Attack Ba367Bright Pulse BassBright Pulse Ba368Octave Analog BassOctave Analog Ba370Power Analog BassPower Analog Ba371Wah Pulse BassPower Pulse Ba372Chorus Pulse BassCho Pulse Bass373Solo StringsSolo Strings374Slow Strings 1Slow Strings 1375Sweet CelloSweet Cello377The Strings 1The Strings 1378Orchestra 1Orchestra 1379Slow Strings 2Slow Strings 2380Contrabass 1Contrabass 1381Chamber MusicChamber Music383Strings & Brass 2Strings&Brass 2384Strings & Brass 2Strings & Flute385Strings & FluteStrings & Flute		°	
362Overdriven Guitar & Analog BassOvGt & Analog Ba363Hammer Analog BassHammer Analog Ba364Dark Hammer BassDark Hammer Ba365Bright Attack BassBright Attack Ba366Pulse Attack BassPulse Attack Ba367Bright Pulse BassBright Pulse Ba368Octave Analog BassOctave Analog Ba369Power Analog BassPower Analog Ba370Power Pulse BassPower Pulse Ba371Wah Pulse BassVah Pulse Bass372Chorus Pulse BassCho Pulse Bass373Solo StringsSolo Strings374Slow Strings 1Slow Strings 1375Sweet ViolinSweet Cello377The Strings 1The Strings 1378Orchestra 1Orchestra 1379Slow Strings 2Slow Strings 2380Contrabass 1Contrabass 1381Chamber MusicChamber Music382Strings & Brass 2Strings & Brass 2383Strings & Brass 2Strings & Flute			-
363Hammer Analog BassHammer Analog Ba364Dark Hammer BassDark Hammer Ba365Bright Attack BassBright Attack Ba366Pulse Attack BassPulse Attack Ba367Bright Pulse BassBright Pulse Ba368Octave Analog BassOctave Analog Ba369Power Analog BassPower Analog Ba370Power Pulse BassPower Pulse Ba371Wah Pulse BassVah Pulse Bass372Chorus Pulse BassCho Pulse Bass373Solo StringsSolo Strings374Slow Strings 1Slow Strings 1375Sweet ViolinSweet Cello377The Strings 1The Strings 1378Orchestra 1Orchestra 1379Slow Strings 2Slow Strings 2380Contrabass 1Contrabass 1381Chamber MusicChamber Music382Strings & Brass 1Strings & Brass 2383Strings & Brass 2Strings & Flute			
364Dark Hammer BassDark Hammer Ba365Bright Attack BassBright Attack Ba366Pulse Attack BassPulse Attack Ba367Bright Pulse BassBright Pulse Ba368Octave Analog BassOctave Analog Ba369Power Analog BassPower Analog Ba370Power Pulse BassPower Pulse Ba371Wah Pulse BassPower Pulse Ba372Chorus Pulse BassCho Pulse Bass373Solo StringsSolo Strings374Slow Strings 1Slow Strings 1375Sweet ViolinSweet Violin376Sweet CelloSweet Cello377The Strings 1The Strings 1378Orchestra 1Orchestra 1379Slow Strings 2Slow Strings 2380Contrabass 1Contrabass 1381Chamber MusicChamber Music382Slow Strings 3Slow Strings 3383Strings & Brass 1Strings & Flute385Strings & FluteStrings & Flute			•
365Bright Attack BassBright Attack Ba366Pulse Attack BassPulse Attack Ba367Bright Pulse BassBright Pulse Ba368Octave Analog BassOctave Analog Ba369Power Analog BassPower Analog Ba370Power Pulse BassPower Pulse Ba371Wah Pulse BassVah Pulse Bass372Chorus Pulse BassCho Pulse Bass373Solo StringsSolo Strings374Slow Strings 1Slow Strings 1375Sweet ViolinSweet Violin376Sweet CelloSweet Cello377The Strings 1The Strings 1378Orchestra 1Orchestra 1379Slow Strings 2Slow Strings 2380Contrabass 1Contrabass 1381Chamber MusicChamber Music383Strings & Brass 1Strings&Brass 2384Strings & Brass 2Strings & Flute385Strings & FluteStrings & Flute			
366Pulse Attack BassPulse Attack Ba367Bright Pulse BassBright Pulse Ba368Octave Analog BassOctave Analog Ba369Power Analog BassPower Analog Ba370Power Pulse BassPower Pulse Ba371Wah Pulse BassWah Pulse Bass372Chorus Pulse BassCho Pulse Bass373Solo StringsSolo Strings374Slow Strings 1Slow Strings 1375Sweet ViolinSweet Violin376Sweet CelloSweet Cello377The Strings 1The Strings 1378Orchestra 1Orchestra 1379Slow Strings 3Slow Strings 3381Chamber MusicChamber Music382Slow Strings 3Slow Strings 3383Strings & Brass 1Strings&Brass 2385Strings & FluteStrings & Flute			
367Bright Pulse BassBright Pulse Ba368Octave Analog BassOctave Analog Ba369Power Analog BassPower Analog Ba370Power Pulse BassPower Pulse Ba371Wah Pulse BassWah Pulse Bass372Chorus Pulse BassCho Pulse Bass373Solo StringsSolo Strings374Slow Strings 1Slow Strings 1375Sweet ViolinSweet Violin376Sweet CelloSweet Cello377The Strings 1The Strings 1378Orchestra 1Orchestra 1379Slow Strings 2Slow Strings 2380Contrabass 1Contrabass 1381Chamber MusicChamber Music383Strings & Brass 1Strings & Brass 1384Strings & Brass 2Strings & Flute385Strings & FluteStrings & Flute		6	
368Octave Analog BassOctave Analog Ba369Power Analog BassPower Analog Ba370Power Pulse BassPower Pulse Ba371Wah Pulse BassWah Pulse Bass372Chorus Pulse BassCho Pulse Bass373Solo StringsSolo Strings374Slow Strings 1Slow Strings 1375Sweet ViolinSweet Violin376Sweet CelloSweet Cello377The Strings 1The Strings 1378Orchestra 1Orchestra 1379Slow Strings 2Slow Strings 2380Contrabass 1Contrabass 1381Chamber MusicChamber Music382Slow Strings 3Slow Strings 3383Strings & Brass 2Strings&Brass 2385Strings & FluteStrings & Flute			
369Power Analog BassPower Analog Ba370Power Pulse BassPower Pulse Ba371Wah Pulse BassWah Pulse Bass372Chorus Pulse BassCho Pulse Bass373Solo StringsSolo Strings374Slow Strings 1Slow Strings 1375Sweet ViolinSweet Violin376Sweet CelloSweet Cello377The Strings 1The Strings 1378Orchestra 1Orchestra 1379Slow Strings 2Slow Strings 2380Contrabass 1Contrabass 1381Chamber MusicChamber Music382Slow Strings 3Slow Strings 3383Strings & Brass 1Strings&Brass 1384Strings & FluteStrings & Flute		6	-
370Power Pulse BassPower Pulse Ba371Wah Pulse BassWah Pulse Bass372Chorus Pulse BassCho Pulse Bass373Solo StringsSolo Strings374Slow Strings 1Slow Strings 1375Sweet ViolinSweet Violin376Sweet CelloSweet Cello377The Strings 1The Strings 1378Orchestra 1Orchestra 1379Slow Strings 2Slow Strings 2380Contrabass 1Contrabass 1381Chamber MusicChamber Music382Slow Strings 3Slow Strings 3383Strings & Brass 1Strings&Brass 1384Strings & FluteStrings & Flute			
371Wah Pulse BassWah Pulse Bass372Chorus Pulse BassCho Pulse Bass373Solo StringsSolo Strings374Slow Strings 1Slow Strings 1375Sweet ViolinSweet Violin376Sweet CelloSweet Cello377The Strings 1The Strings 1378Orchestra 1Orchestra 1379Slow Strings 2Slow Strings 2380Contrabass 1Contrabass 1381Chamber MusicChamber Music382Slow Strings 3Slow Strings 3383Strings & Brass 1Strings&Brass 1384Strings & FluteStrings & Flute			-
372Chorus Pulse BassCho Pulse BassStrings373Solo StringsSolo Strings374Slow Strings 1Slow Strings 1375Sweet ViolinSweet Violin376Sweet CelloSweet Cello377The Strings 1The Strings 1378Orchestra 1Orchestra 1379Slow Strings 2Slow Strings 2380Contrabass 1Contrabass 1381Chamber MusicChamber Music382Slow Strings 3Slow Strings 3383Strings & Brass 1Strings&Brass 1384Strings & FluteStrings & Flute			
Strings373Solo StringsSolo Strings374Slow Strings 1Slow Strings 1375Sweet ViolinSweet Violin376Sweet CelloSweet Cello377The Strings 1The Strings 1378Orchestra 1Orchestra 1379Slow Strings 2Slow Strings 2380Contrabass 1Contrabass 1381Chamber MusicChamber Music382Slow Strings 3Slow Strings 3383Strings & Brass 1Strings&Brass 1384Strings & Brass 2Strings & Flute385Strings & FluteStrings & Flute			
373Solo StringsSolo Strings374Slow Strings 1Slow Strings 1375Sweet ViolinSweet Violin376Sweet CelloSweet Cello377The Strings 1The Strings 1378Orchestra 1Orchestra 1379Slow Strings 2Slow Strings 2380Contrabass 1Contrabass 1381Chamber MusicChamber Music382Slow Strings 3Slow Strings 3383Strings & Brass 1Strings & Brass 1384Strings & Brass 2Strings & Flute385Strings & FluteStrings & Flute			Cho Fuise Dass
374Slow Strings 1Slow Strings 1375Sweet ViolinSweet Violin376Sweet CelloSweet Cello377The Strings 1The Strings 1378Orchestra 1Orchestra 1379Slow Strings 2Slow Strings 2380Contrabass 1Contrabass 1381Chamber MusicChamber Music382Slow Strings 3Slow Strings 3383Strings & Brass 1Strings & Brass 1384Strings & Brass 2Strings & Flute			Solo Strings
375Sweet ViolinSweet Violin376Sweet CelloSweet Cello377The Strings 1The Strings 1378Orchestra 1Orchestra 1379Slow Strings 2Slow Strings 2380Contrabass 1Contrabass 1381Chamber MusicChamber Music382Slow Strings 3Slow Strings 3383Strings & Brass 1Strings & Brass 1384Strings & Brass 2Strings & Flute			
376Sweet CelloSweet Cello377The Strings 1The Strings 1378Orchestra 1Orchestra 1379Slow Strings 2Slow Strings 2380Contrabass 1Contrabass 1381Chamber MusicChamber Music382Slow Strings 3Slow Strings 3383Strings & Brass 1Strings&Brass 1384Strings & Brass 2Strings & Flute			
377The Strings 1The Strings 1378Orchestra 1Orchestra 1379Slow Strings 2Slow Strings 2380Contrabass 1Contrabass 1381Chamber MusicChamber Music382Slow Strings 3Slow Strings 3383Strings & Brass 1Strings&Brass 1384Strings & Brass 2Strings & Flute			
378Orchestra 1Orchestra 1379Slow Strings 2Slow Strings 2380Contrabass 1Contrabass 1381Chamber MusicChamber Music382Slow Strings 3Slow Strings 3383Strings & Brass 1Strings&Brass 1384Strings & Brass 2Strings & Flute385Strings & FluteStrings & Flute			
379Slow Strings 2Slow Strings 2380Contrabass 1Contrabass 1381Chamber MusicChamber Music382Slow Strings 3Slow Strings 3383Strings & Brass 1Strings & Brass 1384Strings & Brass 2Strings & Flute			
380Contrabass 1Contrabass 1381Chamber MusicChamber Music382Slow Strings 3Slow Strings 3383Strings & Brass 1Strings&Brass 1384Strings & Brass 2Strings&Brass 2385Strings & FluteStrings & Flute			
381Chamber MusicChamber Music382Slow Strings 3Slow Strings 3383Strings & Brass 1Strings&Brass 1384Strings & Brass 2Strings&Brass 2385Strings & FluteStrings & Flute			
382Slow Strings 3Slow Strings 3383Strings & Brass 1Strings&Brass 1384Strings & Brass 2Strings&Brass 2385Strings & FluteStrings & Flute			
383Strings & Brass 1Strings & Brass 1384Strings & Brass 2Strings & Brass 2385Strings & FluteStrings & Flute			
384     Strings & Brass 2     Strings&Brass 2       385     Strings & Flute     Strings & Flute			
385 Strings & Flute Strings & Flute		-	-
		-	-
386   Strings & Oboe   Strings & Oboe			-
	386	Strings & Oboe	Strings & Oboe

387	Arco Strings 1	Arco Strings 1
388	String Ensembles 1	Str Ensembles 1
389	Choir Aahs 1	Choir Aahs 1
390	Voice Oohs	Voice Oohs
391	Synth Voice	Synth Voice
392	Orchestra 2	Orchestra 2
393	Arco Strings 2	Arco Strings 2
394	The Strings 2	The Strings 2
395	Tremolo Strings	Tremolo Strings
396	Pizzicato Strings	Pizzicato Str
397	The Strings 3	The Strings 3
398	Synth Strings 1	Synth Strings 1
399	Synth Strings 2	Synth Strings 2
400	Synth Strings 3	Synth Strings 3
401	Orchestral Harp	Orchestral Harp
402	Violin	Violin
403	Viola	Viola
404	Cello	Cello
	Contrabass 2	Contrabass 2
405	Contrabass 2 Choir Aahs 2	Choir Aahs 2
400		
407	Humming	Humming
	Analog Voice	Analog Voice
409	Orchestra Hit	Orchestra Hit
410	Bass Hit Plus	Bass Hit Plus
411	6th Hit	6th Hit
412	Euro Hit	Euro Hit
413	Slow Sweet Violin	Slow Sweet Vin
414	Dark Sweet Violin	Dark Sweet Vin
415	Bright Sweet Violin	Bright Sweet Vin
416	Slow Violin	Slow Violin
417	Dark Violin	Dark Violin
418	Bright Violin	Bright Violin
	Chorus Violin	Chorus Violin
420	Sweet Violin 2	Sweet Violin 2
421	Slow Viola	Slow Viola
422	Dark Viola	Dark Viola
423	Bright Viola	Bright Viola
424	Volin & Viola	Volin & Viola
425	Chorus Viola	Chorus Viola
426	Harp & Viola	Harp & Viola
427	Cello & Viola	Cello & Viola
428	Aah & Viola	Aah & Viola
429	Slow Cello	Slow Cello
430	Dark Cello	Dark Cello
431	Bright Cello	Bright Cello
432	Chorus Cello	Chorus Cello
433	Violin & Cello	Violin & Cello
434	Aah & Cello	Aah & Cello
435	Harp & Cello	Harp & Cello
436	Contrabass & Cello	Contrbs & Cello
437	Dark Contrabass	Dark Contrabass
438	Bright Contrabass	Bright Contrbs
439	Chorus Contrabass	Chorus Contrbs
440	Slow Contrabass	Slow Contrabass
441	Violin & Contrabass	Vin & Contrbs
442	Viola & Contrabass	Viola & Contrbs
L	1	

			400		
443	Aah & Contrabass	Aah & Contrabass	498	Tuba & Trombone	Tuba & Trombone
	Harp & Contrabass	Harp & Contrbs	499	Soprano Sax & Trombone	Sp Sax & Trb
	Dark Tremolo Strings	Dark Trem Str	500 501	Alto Sax & Trombone	Alto Sax & Trb
	Bright Tremolo Strings	Brt Trem Str		Dark Tuba	Dark Tuba
	Slow Tremolo Strings	Slow Trem Str	502	Bright Tuba	Bright Tuba
	Cello & Tremolo Strings	Cello & Trem Str	503	Warm Tuba	Warm Tuba
	Violin & Tremolo Strings	Violin & Trem Str	504	Chorus Tuba	Chorus Tuba
	Aah & Tremolo Strings	Aah & Trem Str	505	Resonant Tuba	Resonant Tuba
	Harp & Tremolo Strings	Harp & Trem Str	506	Slow Tuba	Slow Tuba
	Chorus Tremolo Strings	Cho Trem Str	507	Soprano Sax & Tuba	Sprno Sax & Tuba
453	Dark Pizzicato Strings	Dark Pizz Str	508	Alto Sax & Tuba	Alto Sax & Tuba
454	Bright Pizzicato Strings	Bright Pizz Str	509	Dark Muted Trumpet	Dark Muted Trp
455	Bass Hit & Pizzicato Strings	BassH & Pizz Str	510	Bright Muted Trumpet	Bright Muted Trp
456	6th Hit & Pizzicato Strings	6th Hit&Pizz Str	511	Warm Muted Trumpet	Warm Muted Trp
457	Euro Hit & Pizzicato Strings	EuroHit & PizStr	512	Chorus Muted Trumpet	Chorus Muted Trp
458	Harp & Pizzicato Strings	Harp & PizzStr	513	Tuba & Muted Trumpet	Tuba & Muted Trp
459	Arco Strings & Pizzicato Strings	ArcoStr & PizzStr	514	French Horn & Muted Trumpet	FrHorn & MtTrp
460	Strings & Pizzicato Strings	St & Pizz Str	515	Soprano Sax & Muted Trumpet	SprnSax & MtTrp
461	Dark Harp	Dark Harp	516	Alto Sax & Muted Trumpet	AltoSax & MtTrp
462	Bright Harp	Bright Harp	517	Dark French Horn	Dark French Horn
463	Aah Harp	Aah Harp	518	Bright French Horn	Bright Fr Horn
464	String Harp	String Harp	519	Warm French Horn	Warm French Horn
465	Chorus Harp	Chorus Harp	520	Chorus French Horn	Chorus Fr Horn
466	Humming & Harp	Humming & Harp	521	Tuba & French Horn	Tuba & Fr Horn
	Euro Hit & Harp	Euro Hit & Harp	522	Soprano Sax & French Horn	SprnSax & FrHorn
	Synth Voice & Harp	Sy Voice & Harp	523	Alto Sax & French Horn	AltoSax & FrHorn
	s & Sax		524	Slow French Horn	Slow French Horn
	Trumpet 1	Trumpet 1	525	Dark Brass Section	Dark Br Section
470	Trombone 1	Trombone 1	526	Bright Brass Section	Brt Br Section
	Muted Trumpet 1	Muted Trumpet 1	527	Warm Brass Section	Warm Br Section
	French Horn 1	French Horn 1	528	Chorus Brass Section	Cho Br Section
	Dark Trumpet Soft	DarkTrump Soft	529	Resonant Brass Section	Reson Br Section
474	Tuba	Tuba	530	Slow Brass Section	Slow Br Section
	Trumpet 2	Trumpet 2	531	Funk Brass Section	Funk Br Section
	Trombone 2	Trombone 2	532	Jazz Brass Section	Jazz Br Section
	Muted Trumpet 2	Muted Trumpet 2		Dark Synth Brass	Dark Syn Brass
	Bright Trombone1	Bright Trombone1		Bright Synth Brass	Brt Syn Brass
	Dark Trombone 1	Dark Trombone 1		Warm Synth Brass	Warm Syn Brass
	Dark Trombone 2	Dark Trombone 2	536		Cho Syn Brass
	Resonant Trombone 1	Reson Trb 1		Resonant Synth Brass	Reson Syn Brass
					-
	Resonant Trombone 2 Brassband 1	Reson Trb 2 Brassband 1		Slow Synth Brass	Slow Syn Brass
	Brassband 1	Brassband 1	539	Rock Synth Brass	Rock Syn Brass
	French Horn 2	French Horn 2	540	Pop Synth Brass	Pop Synth Brass
	Warm Trumpet	Warm Trumpet	541	Dark Analog Synth Brass	Dk Ana Syn Br
	Bright Trumpet	Bright Trumpet	542		Brt Ana Syn Br
	Chorus Trumpet	Chorus Trumpet	543		Warm Ana Syn Br
	Trumpet 1 & Trumpet 2	Trp 1 & Trp 2	544	Chorus Analog Synth Brass	Cho Ana Syn Br
	Trombone & Trumpet	Tb & Trp		Resonant Analog Synth Brass	Reso Ana Syn Br
	Tuba & Trumpet	Tuba & Trumpet		Slow Analog Synth Brass	Slow Ana Syn Br
	Resonant Trumpet	Reson Trp		Rock Analog Synth Brass	Rock Ana Syn Br
	French Horn & Trumpet	Fr Horn & Trp	548		Wah Ana Syn Br
	Warm Trombone	Warm Trombone	549		Brass Section 1
494	Bright Trombone2	Bright Trombone2	550	Brass Section 2	Brass Section 2
495	Chorus Trombone	Chorus Trombone	551	Octave Brass Section	Oct Br Section
496 497	Trombone1 & Trombone2	Trb1 & Trb2	552	French Horn Live 1	Fr Horn Live 1

/		
	Brassband 2	Brassband 2
	Brass Section 3	Brass Section 3
	Dark Brass 1	Dark Brass 1
557	Synth Brass 1	Synth Brass 1
558	Bright Brass Section 1	Bright Brass 1
559	Sforzato Brass	Sforzato Brass
560	Brassband 3	Brassband 3
561	Club Brass Section	Club Brass
562	Bright Brass Section 2	Bright Brass 2
563	Soft Brass Section 1	Soft Brass 1
564	Synth Brass 2	Synth Brass 2
565	Soft Synth Brass 1	Soft Synth Brass 1
566	Soft Synth Brass 2	Soft Synth Brass 2
567	Jump Brass	Jump Brass
568	Soft Brass Section 2	Soft Brass 2
569	BigBand 1	BigBand 1
570	Solo Brass 1	Solo Brass 1
571	Bright Brass Section 3	Bright Brass 3
572	Synth Brass 3	Synth Brass 3
573	Solo Brass 2	Solo Brass 2
574	Soft Brass Section 3	Soft Brass 3
575	BigBand 2	BigBand 2
576	Synth Brass 4	Synth Brass 4
577	Brass Hit	Brass Hit
-	Analog Synth Brass 1	Ana Syn Br 1
579	Solo Brass 3	Solo Brass 3
580	Solo Brass 4	Solo Brass 4
	Analog Synth Brass 2	Ana Syn Br 2
	Funky Synth Brass 1	Funky Syn Br 1
583	Echo Brass	Echo Brass
	Analog Synth Brass 3	Ana Syn Br 3
585		Soft Syn Br
	Soft Synth Brass Funky Synth Brass 2	
		Funky Syn Br 2
587	Tenor Sax 1	Tenor Sax 1
588	Alto Sax 1	Alto Sax 1
589	Soprano Sax 1	Soprano Sax 1
	Baritone Sax 1	Baritone Sax 1
591	Sax Band 1	Sax Band 1
592	Sax Band 2	Sax Band 2
593	Sax & Clarinet	Sax & Clarinet
594	Sax Live 1	Sax Live 1
595	Sax Live 2	Sax Live 2
596	Soprano Sax 2	Soprano Sax 2
597	Tenor Sax 2	Tenor Sax 2
598	Alto Sax 2	Alto Sax 2
599	Baritone Sax 2	Baritone Sax 2
600	Slow Tenor Sax	Slow Tenor Sax
601	Soft Sax Band	Soft Sax Band
602	Super Sax Band	Super Sax Band
Flute	e & Wood Wind	
603	Flute 1	Flute 1
604	Clarinet 1	Clarinet 1
	Pan Flute 1	Pan Flute 1
605		1
	Oboe 1	Oboe 1
606		Oboe 1 Flute & Sax

609	Bassoon	Bassoon
610	Sweet Flute	Sweet Flute
611	Piccolo	Piccolo
612	Clarinet & Sax	Clarinet & Sax
613	Sweet Pan Flute	Sweet Pan Flute
614	Shakuhachi	Shakuhachi
615	Clarinet 2	Clarinet 2
616	Flute 2	Flute 2
617	Pan Flute 2	Pan Flute 2
618	Oboe 2	Oboe 2
619	Whistle	Whistle
620	Recorder	Recorder
621	Blown Bottle	Blown Bottle
622	Ocarina	Ocarina
623	Dark Piccolo	Dark Piccolo
	Bright Piccolo	Bright Piccolo
	Chorus Piccolo	Chorus Piccolo
-	Warm Piccolo	Warm Piccolo
627	Slow Piccolo	Slow Piccolo
	Whistle & Piccolo	Whistle & Picco
	Dark Flute	Dark Flute
	Bright Flute	Bright Flute
631	Chorus Flute	Chorus Flute
	Warm Flute	Warm Flute
	Slow Flute	Slow Flute
	Whistle & Flute	Whistle & Flute
	Piccolo & Recorder	Picco & Record
	Pan Flute & Recorder	Pan Flu & Record
637	Shakuhachi & Recorder	Shaku & Record
	Clarinet & Recorder	Clarine & Record
	Flute & Recorder	Flute & Record
-	Blown Bottle & Recorder	BlowBot & Record
	Dark Pan Flute	Dark Pan Flute
-	Bright Pan Flute	Bright Pan Flute
	Warm Pan Flute	Warm Pan Flute
644	Chorus Pan Flute	Chorus Pan Flute
	Whistle & Pan Flute	Whistle & PanFlu
646	Slow Pan Flute	Slow Pan Flute
	Dark Blown Bottle	Dk Blown Bottle
-	Bright Blown Bottle	Brt Blown Bottle
	Chorus Blown Bottle	Cho Blown Bottle
	Warm Blown Bottle	Warm Blow Bottle
651	Slow Blown Bottle	Slow Blow Bottle
652	Oboe & Blown Bottle	Obo & BlowBottle
	Dark Shakuhachi	Dark Shakuhachi
653 654		Bright Shaku
655	Bright Shakuhachi Chorus Shakuhachi	Chorus Shaku
656	Warm Shakuhachi	Warm Shaku
657	Slow Shakuhachi	Slow Shakuhachi
658 650	Piccolo & Shakuhachi	Piccolo & Shaku
659	Bright Whistle	Bright Whistle
660	Blown Bottle & Whistle	BlowBot & Whist
661	Shakuhachi & Whistle	Shaku & Whistle
	Oboe & Whistle	Oboe & Whistle
663	Piccolo & Ocarina	Picco & Ocarina
664	Pan Flute & Ocarina	Pan Flu & Ocari

665	Oboe & Ocarina	Oboe & Ocarina
666	Blown Bottle & Ocarina	BlowBott & Ocari
667	Shakuhachi & Ocarina	Shaku & Ocari
Lead	& Pad	
668	Sine Solo 1	Sine Solo 1
669	Sine Solo 2	Sine Solo 2
670	Corrie 1	Corrie 1
671	Wire Lead 1	Wire Lead 1
672	Wire Lead 2	Wire Lead 2
673	Big Lead 1	Big Lead 1
674	Wavy Sawtooth 1	Wavy Sawtooth 1
675	Bauble Lead	Bauble Lead
676	Super Analog	Super Analog
677	Big Lead 2	Big Lead 2
678	Wire Lead 3	Wire Lead 3
679	Massiness 1	Massiness 1
680	Massiness 2	Massiness 2
681	2Oscillators Lead 1	2Oscillator Ld 1
682	2Oscillators Lead 2	2Oscillator Ld 2
683	Square	Square
684	Sawtooth	Sawtooth
	Soft Big Lead 1	Soft Big Lead 1
686	Thick Saw 1	Thick Saw 1
687	Thick Saw 2	Thick Saw 2
688	Soft Sine 1	Soft Sine 1
	Wah Lead 1	Wah Lead 1
	Wah Lead 2	Wah Lead 2
691	Soft Wah Lead	Soft Wah Lead
	Corrie 2	Corrie 2
	Funky Lead	Funky Lead
	Delayed Lead 1	Delayed Lead 1
	Chiffer Lead	Chiffer Lead
	Octave Lead	Octave Lead
	Echo Drops 1	Echo Drops 1
	SynCalliope Soft 1	SynCaliop Soft 1
	Delayed Lead 2	Delayed Lead 2
	Massiness 3	Massiness 3
701	EchoBell 1	EchoBell 1
	SynCalliope Soft 2	SynCaliop Soft 2
703	Soft Sine 2	Soft Sine 2
704	Jazz Lead	Jazz Lead
	Soft Big Lead 2	Soft Big Lead 2
	EchoBell 2	EchoBell 2
	Echo Crystal 1	Echo Crystal 1 EchoBell 3
	EchoBell 3	
709	Echo Crystal 2	Echo Crystal 2
710 711	Rising Charang 1	Rising
711	-	Charang 1
712	Wavy Sawtooth 2	Wavy Sawtooth 2
713	Thick Square Wah Sine Solo 1	Thick Square Wah Sine Solo 1
	TremoloMatrix	TremoloMatrix
/16		
715	Dark/Miro	
716	DarkWire	DarkWire ChorusHip Lead 1
		ChorusHip Lead 1 ChorusHip Lead 2

	1	1
720	Bright Hop Lead	Bright Hop Lead
721	Wah Hop Lead	Wah Hop Lead
722	TremoloBauble Lead	TreBauble Lead
723	ChorusSoftMini	ChorusSoftMini
724	Soft Trance Lead	SoftTraLead
725	Chiffe Fire Wire	ChiFireWire
726	Soft Analogon	Soft Analogon
727	BrightAnalogon	BrightAnalogon
728	Tekkline Analogon	Tekkline Ana
729	Corrie Analogon	Corrie Analogon
730	CorrieCalliope 1	CorrieCalliope 1
731	WahCalliope	WahCalliope
732	BrightCalliope	BrightCalliope
733	AnalogonCalliope1	AlgnCalliope1
734	AnalogonCalliope2	AlgnCalliope2
735	AnalogonCalliope3	AlgnCalliope3
736	CorrieCalliope 2	CorrieCalliope 2
737	Wah Calliope	Wah Calliope
738	Soft Chiffer Lead	Soft Chiffer Ld
739	Bright Chiffer Lead	Brt Chiffer Ld
740	Tremolo Chiffer Lead	Trem Chiffer Ld
740	TrumpSaw Chiffer Lead	TrpSaw Chiff Ld
741	Analogon Chiffer Lead	Ana Chiffer Ld
743	Tekkline Chiffer Lead	Tekklin Chiff Ld
744	Corrie Chiffer Lead	Corrie Chiff Ld
745	Stardust Warp	Stardust Warp
	Soft Funky Lead 1	Soft Funky Ld 1
747	Soft Funky Lead 2	Soft Funky Ld 2
748	Wire Funky Lead	Wire Funky Lead
749	Soft Octave Lead	Soft Octave Lead
750	Bauble Octave Lead	Bauble Octave Ld
751	Tremolo Octave Lead	Tremolo Oct Ld
752	Calliope Octave Lead	Calliope Oct Ld
753	Big Octave Lead	Big Octave Lead
754	Bright Voice Lead	Bright Voice Ld
755	Soft Voice Lead	Soft Voice Lead
756	Delayed Voice Lead 1	Dely Voice Lead1
757	Delayed Voice Lead 2	Dely Voice Lead2
758	Funky Voice Lead1	Funky Voice Ld 1
759	Funky Voice Lead2	Funky Voice Ld 2
760	Jazz Voice Lead	Jazz Voice Lead
761	Big Voice Lead	Big Voice Lead
762	Soft Rising 1	Soft Rising1
763	Soft Rising 2	Soft Rising2
764	Bright Rising 1	Bright Rising 1
765	Bright Rising 2	Bright Rising 2
766	Wah Rising 1	Wah Rising 1
767	Wah Rising 2	Wah Rising 2
768	Wah Rising 3	Wah Rising 3
769	Wah Rising 4	Wah Rising 4
770	Soft Bass Lead 1	Soft Bass Lead 1
774	Soft Bass Lead 2	Soft Bass Lead 2
771		
772	Voice Bass Lead	Voice Bass Lead
	Voice Bass Lead Bright Bass Lead 1	Voice Bass Lead Bright Bass Ld 1
772		

776	Dright Dage Load 2	Dright Dago L d 2
	Bright Bass Lead 2	Bright Bass Ld 2
	Wah Bass Lead	Wah Bass Ld
	Bright Delayed Lead	Bright Delay Ld
	Soft Cry Eyes 1	Soft Cry Eyes 1
	Soft Cry Eyes 2	Soft Cry Eyes 2
781	Bright Cry Eyes	Bright Cry Eyes
	Square Cry Eyes	Square Cry Eyes
	Analogon Cry Eyes	Ana Cry Eyes
	Vox Cry Eyes	Vox Cry Eyes
	Space Voice Cry Eyes	Spa Vc Cry Eyes
<u> </u>	Soft Stardust 1	Soft Stardust 1
	Soft Stardust 2	Soft Stardust 2
	Bright Stardust 1	Brt Stardust 1
	Bright Stardust 2	Brt Stardust 2
	Wah Stardust 1	Wah Stardust 1
	Warm Stardust	Warm Stardust
	Wah Stardust 2	Wah Stardust 2
	Square Stardust	Square Stardust
	Space Voice 1	Space Voice 1
	Vox Pad 1	Vox Pad 1
	Vox Pad 2	Vox Pad 2
<u> </u>	Vox Pad 3	Vox Pad 3
	New Year Pad 1	New Year Pad 1
	New Year Pad 2	New Year Pad 2
	Soft Vox	Soft Vox
	Space Voice 2	Space Voice 2
	New Year Pad 3	New Year Pad 3
	New Year Pad 4	New Year Pad 4
	New Age Pad 1	New Age Pad 1
	New Age Pad 2	New Age Pad 2
	Soft Space Voice 1	Soft Space Vc 1
	Bright Space Voice 1	Brt Space Vc 1
	Bright Vox	Bright Vox
	Bright Space Voice 2	Brt Space Vc 2
810	Soft Space Voice 2	Soft Space Vc 2
811	Choir&Organ	Choir&Organ
	New Age Pad 3	New Age Pad 3
	New Age Pad 4	New Age Pad 4
	Warm Pad 1	Warm Pad 1
	PWM Pad	PWM Pad
	Warmly Pad 1	Warmly Pad 1
	Warm Pad 2	Warm Pad 2
	Sine Pad 1	Sine Pad 1
	Warm Pad 3	Warm Pad 3
	Sweep Pad 1	Sweep Pad 1
	Poly Synth 1	Poly Synth 1
	Dipolar Pad	Dipolar Pad
	Poly Synth 2	Poly Synth 2
	Poly Synth 3	Poly Synth 3
	New Age Pad 3	New Age Pad 3
826	Horn Pad	Horn Pad
827	Metallic Pad 1	Metallic Pad 1
	Metallic Pad 2	Metallic Pad 2
	Pan Pad 1	Pan Pad 1
	Congregate	Congregate
831	Pan Pad 2	Pan Pad 2

	Pan Pad 3	Pan Pad 3
	New Age Pad 4	New Age Pad 4
834	Itopia Pad 1	Itopia Pad 1
835	Itopia Pad 2	Itopia Pad 2
836	Metallic Pad 3	Metallic Pad 3
837	Metallic&Itopia	Metallic&Itopia
838	Sine Pad 2	Sine Pad 2
839	Sweep Pad 2	Sweep Pad 2
840	Analog Pad 1	Analog Pad 1
841	Analog Pad 2	Analog Pad 2
842	Bowed Pad 1	Bowed Pad 1
843	New Age&Bowed Pad 1	NewAge&Bow Pd 1
844	New Age&Bowed Pad 2	NewAge&Bow Pd 2
845	Halo Pad 1	Halo Pad 1
846	Halo&Bowed Pad	Halo&Bowed Pad
847	Poly Pad	Poly Pad
848	Slow Warm Pad	Slow Warm Pad
849	Bright New Age Pad	Brt New Age Pd
850	Warmly New Age Pad1	Warm New Age Pd1
851	Metallic New Age Pad	Metal New Age Pd
852	New Age Tune Pad	New Age Tune Pad
853	Choir New Age Pad	Choir New Age Pd
854	Warmly New Age Pad2	Warm New Age Pd2
855	Dipolar New Age Pad	Dipol New Age Pd
856	Wah New Age Pad	Wah New Age Pad
857	Warmly Pad	Warmly Pad
858	Warmly Pad 2	Warmly Pad 2
859	BigBand Pad	BigBand Pad
860	Organ Pad	Organ Pad
861	12-String Guitar Pad	12-String Gt Pd
862	Modern Pad	Modern Pad
863	Bright Pad 1	Bright Pad 1
864	Bright Pad 2	Bright Pad 2
865	Soft PolySy Pad	Soft PolySy Pad
866	Bright PolySy Pad	Bright PolySy Pd
867	Wah PolySy Pad	Wah PolySy Pad
	Vox PolySy Pad	Vox PolySy Pad
869	Calliope PolySy Pad	Callio PolySy Pd
870	Harmonica PolySy Pad	Harm PolySy Pd
871	Analogon PolySy Pad	Ana PolySy Pd
872	Square PolySy Pad	Square PolySy Pd
873	Wah Space Voice 1	Wah Space Vc 1
874	Wah Space Voice 2	Wah Space Vc 2
875	Soft Itopia Pad 1	Soft Itopia Pd 1
876	Square Itopia Pad	Squar Itopia Pd
877	Bright Itopia Pad 1	Brt Itopia Pd 1
878	Analogon Itopia Pad	Ana Itopia Pd
879	Bright Itopia Pad 2	Brt Itopia Pd 2
880	Soft Itopia Pad 2	Soft Itopia Pd 2
881	Bright Bowed Pad 1	Brt Bowed Pd 1
882	Soft Bowed Pad 1	Soft Bowed Pad 1
883	Wah Bowed Pad	Wah Bowed Pad
884	Corrie Bowed Pad	Corrie Bowed Pd
885	Congregate Bowed Pad	Cong Bowed Pd
886	Calliope Bowed Pad	Calliop Bowed Pd
887	Bright Bowed Pad 2	Brt Bowed Pd 2
001		Bit Bomour a 2

000		O off Down of Do d O
888	Soft Bowed Pad 2	Soft Bowed Pad 2
	Bright Metal Pad 1	Brt Metal Pd 1
890	Soft Metal Pad	Soft Metal Pad
891	Wah Metal Pad	Wah Metal Pad
892	Space Voice Metal Pad	Space Vc Met Pd
893	Modern Metal Pad	Modern Metal Pad
894	Congregate Metal Pad	Cong Metal Pd
895	Calliope Metal Pad	Calliop Metal Pd
896	Bright Metal Pad 2	Brt Metal Pd 2
897	Bright Halo Pad	Bright Halo Pad
898	Soft Halo Pad	Soft Halo Pad
899	Wah Halo Pad	Wah Halo Pad
	PWM Halo Pad	PWM Halo Pad
	Bowed Halo Pad	Bowed Halo Pad
	Congregate Halo Pad	Cong Halo Pd
903	Metal Halo Pad	Metal Halo Pad
904	Corrie Halo Pad	Corrie Halo Pad
905	Soft Dipolar Pad	Soft Dipolar Pad
906	Wah Dipolar Pad	Wah Dipolar Pad
907	Vox Dipolar Pad	Vox Dipolar Pad
908	Metallic Dipolar Pad	Metal Dipolar Pd
909	Warmly Dipolar Pad	Warm Dipolar Pd
910	Congregate Dipolar Pad	Cong Dipolar Pd
911	Calliope Dipolar Pad	Calli Dipolar Pd
912	Corrie Dipolar Pad	Corie Dipolar Pd
Synt	h FX & Sound Effects	
913	Guitar Fret Noise	GtFret Noise
	Guitar Cutting Noise	GtCutting Noise
915	Acoustic Bass String Slap	Bass String Slap
916	Breath Noise	Breath Noise
917	Flute Key Click	Flute Key Click
918	Seashore	Seashore
919	Rain	Rain
920	Thunder	Thunder
921	Wind 1	Wind 1
922	Stream	Stream
923	Bubble	Bubble
924	Bird Tweet 1	Bird Tweet 1
925	Dog	Dee
-		Dog
926	Horse Gallop	Horse Gallop
	Horse Gallop Bird Tweet 2	
926		Horse Gallop
926 927	Bird Tweet 2	Horse Gallop Bird Tweet 2
926 927 928	Bird Tweet 2 Telephone Ring 1	Horse Gallop Bird Tweet 2 Telephone Ring 1
926 927 928 929	Bird Tweet 2 Telephone Ring 1 Telephone Ring 2	Horse Gallop Bird Tweet 2 Telephone Ring 1 Telephone Ring 2
926 927 928 929 930	Bird Tweet 2 Telephone Ring 1 Telephone Ring 2 Door Creaking	Horse Gallop Bird Tweet 2 Telephone Ring 1 Telephone Ring 2 Door Creaking
926 927 928 929 930 931	Bird Tweet 2 Telephone Ring 1 Telephone Ring 2 Door Creaking Door	Horse Gallop Bird Tweet 2 Telephone Ring 1 Telephone Ring 2 Door Creaking Door
926 927 928 929 930 931 932	Bird Tweet 2 Telephone Ring 1 Telephone Ring 2 Door Creaking Door Scratch	Horse Gallop Bird Tweet 2 Telephone Ring 1 Telephone Ring 2 Door Creaking Door Scratch
926 927 928 929 930 931 932 933	Bird Tweet 2 Telephone Ring 1 Telephone Ring 2 Door Creaking Door Scratch Wind Chime	Horse Gallop Bird Tweet 2 Telephone Ring 1 Telephone Ring 2 Door Creaking Door Scratch Wind Chime
926 927 928 929 930 931 932 933 933	Bird Tweet 2 Telephone Ring 1 Telephone Ring 2 Door Creaking Door Scratch Wind Chime Helicopter	Horse Gallop         Bird Tweet 2         Telephone Ring 1         Telephone Ring 2         Door Creaking         Door         Scratch         Wind Chime         Helicopter
926 927 928 930 931 932 933 934 935	Bird Tweet 2 Telephone Ring 1 Telephone Ring 2 Door Creaking Door Scratch Wind Chime Helicopter Car Engine	Horse Gallop         Bird Tweet 2         Telephone Ring 1         Telephone Ring 2         Door Creaking         Door         Scratch         Wind Chime         Helicopter         Car Engine
926 927 928 930 931 932 933 933 934 935	Bird Tweet 2 Telephone Ring 1 Telephone Ring 2 Door Creaking Door Scratch Wind Chime Helicopter Car Engine Car Stop	Horse Gallop         Bird Tweet 2         Telephone Ring 1         Telephone Ring 2         Door Creaking         Door         Scratch         Wind Chime         Helicopter         Car Engine         Car Stop
926 927 928 930 931 932 933 933 934 935 936	Bird Tweet 2 Telephone Ring 1 Telephone Ring 2 Door Creaking Door Scratch Wind Chime Helicopter Car Engine Car Stop Car Pass	Horse GallopBird Tweet 2Telephone Ring 1Telephone Ring 2Door CreakingDoorScratchWind ChimeHelicopterCar EngineCar StopCar Pass
926 927 928 930 931 932 933 933 933 935 936 937	Bird Tweet 2 Telephone Ring 1 Telephone Ring 2 Door Creaking Door Scratch Wind Chime Helicopter Car Engine Car Stop Car Pass Car Crash	Horse GallopBird Tweet 2Telephone Ring 1Telephone Ring 2Door CreakingDoorScratchWind ChimeHelicopterCar EngineCar StopCar PassCar Crash

942StarshipStarship943Burst NoiseBurst Noise944ApplauseApplause945LaughingLaughing946ScreamingScreaming947PunchPunch948Heart BeatHeart Beat949FootstepsFootsteps950GunshotGunshot951Machine GunMachine Gun952LasergunLasergun953ExplosionExplosion854FiddleFiddle955SitarSitar956HackbrettHackbrett957BanjoBanjo958ShamisenShamisen959KotoKoto960KalimbaKalimba961ShanaiShanai962Bag PipeBag Pipe963Stereo Piano & StringsPiano&Strings964Stereo Piano & SweepPiano&Sueep965Foreinon & SweepHonk&Fifths966Honky Tonk Piano & SweepHonk&Sweep967Band (biraphoneRigid Vibraphone978Vibraphone 1Vibraphone979VibraphoneRigid Vibraphone974VibraphoneRigid Vibraphone975Steel Drums 1Steel Drums 1976Celesta 1Celesta 1977Vibraphone 2Vibraphone 2978Vibraphone 3Vibraphone 2979Music Box & FluteMusic Box 1974Vibraphone 3<
943Burst NoiseBurst Noise944ApplauseApplause945LaughingLaughing946ScreamingScreaming947PunchPunch948Heart BeatHeart Beat949FootstepsFootsteps950GunshotGunshot951Machine GunMachine Gun952LasergunLasergun953ExplosionExplosion954FiddleFiddle955SitarSitar956HackbrettHackbrett957BanjoBanjo958KotoKoto959KotoKoto960KalimbaKalimba961ShanaiShanai962Bag PipeBag Pipe963Stereo Piano & StringsPiano&Calliope964Stereo Piano & SweepPiano&Strings965Stereo Piano & SweepPiano&Sweep966Honky Tonk Piano & FifthsHonk&Sweep967E.Piano & SweepPiano&Sweep968FM Electric PianoFM E.Piano970E.Piano & SweepPiano&Sweep971P.Piano & SweepPiano&Sweep972Vibraphone (wide) 1Vibraphone 1973Rigid VibraphoneSteid Drums 1974Vibraphone 2Vibraphone 2975Steel Drums 1Steel Drums 2976Celesta 1Celesta 1977Vibraphone 3Vibraphone 3979Mu
944ApplauseApplause945LaughingLaughing946ScreamingScreaming947PunchPunch948Heart BeatHeart Beat949FootstepsFootsteps950GunshotGunshot951Machine GunMachine Gun952LasergunLasergun953ExplosionExplosionEthric & CombinedFiddle954FiddleFiddle955SitarSitar956HackbrettHackbrett957BanjoBanjo958ShamisenShamisen959KotoKoto960KalimbaKalimba961ShanaiShanai962Bag PipeBag Pipe963Stereo Piano & StringsPiano&Strings964Stereo Piano & CalliopePiano&Sweep965Stereo Piano & SweepPiano&Sweep966Honky Tonk Piano & FifthsHonk&Fifths967Honky Tonk Piano & SitersPiano968FM Electric PianoFM E.Piano970E.Piano & SweepE.Piano&Pad971Izpahone 1Vibraphone 1973Rigid Vibraphone 1Vibraphone 1974Vibraphone 1Sitera Drums 1975Steel Drums 1Steel Drums 1976Celesta 1Celesta 1977Vibraphone 3Vibraphone 3978Marimba 1Marimba 1980Marimba 1
945LaughingLaughing946ScreamingScreaming947PunchPunch948Heart BeatHeart Beat949FootstepsFootsteps950GunshotGunshot951Machine GunMachine Gun952LasergunLasergun953ExplosionExplosion854FiddleFiddle955SitarSitar956HackbrettHackbrett957BanjoBanjo958ShamisenShamisen959KotoKoto960KalimbaShanai961ShanaiShanai962Bag PipeBag Pipe963Stereo Piano & StringsPiano&Strings964Stereo Piano & SweepPiano&Sweep965Stereo Piano & SweepPiano&Sweep966Honky Tonk Piano & FifthsHonk&Sweep970E.Piano & PadE.Piano971Kipaphone (wide) 1Vibraphone972Vibraphone (wide) 1Vibraphone973Rigid VibraphoneRigid Vibraphone974Vibraphone 3Vibraphone 3975Seel Drums 1Steel Drums 1976Celesta 1Celesta 1977Vibraphone 3Vibraphone 3978Kolophone 3Vibraphone 3979Music Box & FluteMusic Box Rlute974Vibraphone 3Vibraphone 3975Seel Drums 1Steel Drums 19
946ScreamingScreaming947PunchPunch948Heart BeatHeart Beat949FootstepsFootsteps950GunshotGunshot951Machine GunLasergun952LasergunLasergun953ExplosionExplosionEthritKombinedFiddle954FiddleFiddle955SitarSitar956HackbrettHackbrett957BanjoBanjo958ShamisenShamisen959KotoKoto960KalimbaKalimba961ShanaiShanai962Bag PipeBag Pipe963Stereo Piano & StringsPiano&Calliope964Honky Tonk Piano & FifthsHonk&Fifths965Stereo Piano & SweepPiano&Sweep966Honky Tonk Piano & FifthsHonk&Sweep967Kenter Piano & SweepHonk&Sweep968FM Electric PianoFM E.Piano970E.Piano & PadE.Piano&Pad971I.Piano & PadKeild Vibraphone972Vibraphone (wide) 1Vibraphone1973Rigid VibraphoneRigid Vibraphone974Vibraphone 3Vibraphone 3975Steel Drums 1Steel Drums 1976Celesta 1Celesta 1977Vibraphone 3Vibraphone 2978Nusic Box & FluteMusic Box Relite980Marimba 1Marimba 1
947PunchPunch948Heart BeatHeart Beat949FootstepsFootsteps950GunshotGunshot951Machine GunMachine Gun952LasergunLasergun953ExplosionExplosionEthric & CombinedFiddle954FiddleFiddle955SitarSitar956HackbrettHackbrett957BanjoBanjo958ShamisenShamisen959KotoKoto960KalimbaKalimba961ShanaiShanai962Bag PipeBag Pipe963Stereo Piano & StringsPiano&Strings964Stereo Piano & CalliopePiano&Sweep965Stereo Piano & SweepPiano&Sweep966Honky Tonk Piano & SweepPiano&Sweep967Honky Tonk Piano & SweepHonk&Sweep968FM Electric PianoFM E.Piano979Vibraphone (wide) 1Vibraphone/Wide 1971E.Piano & SweepE.Piano&Pad972Vibraphone 1Vibraphone 1975Steel Drums 1Steel Drums 1976Celesta 1Celesta 1977Vibraphone 3Vibraphone 3978Wibraphone 3Vibraphone 3979Music Box & FluteMusic Box & Flute980Marimba 1Marimba 1981Xylophone 1Vibraphone 3974Vibraphone 2Steel Drums 2
948Heart BeatHeart Beat949FootstepsFootsteps950GunshotGunshot951Machine GunMachine Gun952LasergunLasergun953ExplosionExplosionEthric & CombinedFiddle954FiddleSitar955SitarSitar956HackbrettHackbrett957BanjoBanjo958ShamisenShamisen959KotoKoto960KalimbaKalimba961ShanaiShanai962Bag PipeBag Pipe963Stereo Piano & StringsPiano&Strings964Stereo Piano & CalliopePiano&Strings965Stereo Piano & SweepPiano&Sweep966Honky Tonk Piano & SweepPiano&Sweep967Honky Tonk Piano & SweepPiano&Sweep968FM Electric PianoFM E.Piano970E.Piano & PadE.Piano&Pad971E.Piano & SweepE.Piano&Pad972Vibraphone (wide) 1Vibraphone1973Rigid VibraphoneSilel Drums 1974Vibraphone 2Vibraphone 3975Steel Drums 1Steel Drums 1976Celesta 1Celesta 1977Vibraphone 3Vibraphone 3978Music Box & FluteMusic Box&Flute980Marimba 1Marimba 1981Xylophone 1Vibraphone 3975Steel Drums 2St
949FootstepsFootsteps950GunshotGunshot951Machine GunMachine Gun952LasergunLasergun953ExplosionExplosionEthn:-& CombinedFiddle954FiddleFiddle955SitarSitar956HackbrettHackbrett957BanjoBanjo958ShamisenShamisen959KotoKoto960KalimbaKalimba961ShanaiShanai962Bag PipeBag Pipe963Stereo Piano & StringsPiano&Calliope964Stereo Piano & CalliopePiano&Calliope965Stereo Piano & SweepPiano&Sweep966Honky Tonk Piano & SweepHonk&Fifths970E.Piano & PadE.Piano971I.Piano & SweepHonk&Sweep988FM Electric PianoFM E.Piano999Digital PianoDigital Piano970E.Piano & SweepE.Piano&Sweep971Vibraphone (wide) 1Vibraphone1972Vibraphone 1Vibraphone 2974Vibraphone 2Vibraphone 2975Steel Drums 1Steel Drums 1976Celesta 1Celesta 1977Vibraphone 3Vibraphone 3979Music Box & FluteMusic Box & Flute980Marimba 1Marimba 1981Xylophone 1Steel Drums 2983Celesta 2Celesta 2
950GunshotGunshot951Machine GunMachine Gun952LasergunLasergun953ExplosionExplosionEthnic & CombinedFiddle954FiddleFiddle955SitarSitar956HackbrettHackbrett957BanjoBanjo958ShamisenShamisen959KotoKoto960KalimbaKalimba961ShanaiShanai962Bag PipeBag Pipe963Stereo Piano & StringsPiano&Strings964Stereo Piano & CalliopePiano&Sueep965Storeo Piano & SweepPiano&Sweep966Honky Tonk Piano & SifthsHonk&Sweep967Honky Tonk Piano & SweepHonk&Sweep968FM Electric PianoFM E.Piano970E.Piano & PadE.Piano&Pad971E.Piano & SweepE.Piano&Sweep972Vibraphone (wide) 1Vibraphone/Wide 1973Rigid VibraphoneRigid Vibraphone974Vibraphone 2Vibraphone 2975Steel Drums 1Steel Drums 1976Celesta 1Celesta 1977Wibraphone 3Vibraphone 3979Music Box & FluteMusic Box & Flute980Marimba 1Marimba 1981Xylophone 1Sylophone 1982Steel Drums 2Steel Drums 2983Celesta 2Celesta 2984Glockens
951Machine GunMachine Gun952LasergunLasergun953ExplosionExplosionEthnic & CombinedFiddle954FiddleFiddle955SitarSitar956HackbrettHackbrett957BanjoBanjo958ShamisenShamisen959KotoKoto960KalimbaKalimba961ShanaiShanai962Bag PipeBag Pipe963Stereo Piano & StringsPiano&Strings964Stereo Piano & CalliopePiano&Strings965Stereo Piano & SweepPiano&Sweep966Honky Tonk Piano & SweepHonk&Sweep968FM Electric PianoFM E.Piano970E.Piano & SweepE.Piano&Pad971Vibraphone (wide) 1Vibraphone972Vibraphone (wide) 1Vibraphone973Rigid VibraphoneRigid Vibraphone974Vibraphone 1Vibraphone 1975Steel Drums 1Steel Drums 1976Celesta 1Celesta 1977Vibraphone 2Vibraphone 3979Music Box & FluteMusic Box & Flute980Marimba 1Marimba 1981Xylophone 1Xylophone 1982Steel Drums 2Celesta 2983Celesta 2Celesta 2984Glockenspiel 1Glockenspiel 1985Music Box 1Music Box 1986Music Box 1 </td
952LasergunLasergun953ExplosionExplosion954FiddleFiddle955SitarSitar956HackbrettHackbrett957BanjoBanjo958ShamisenShamisen959KotoKoto960KalimbaKalimba961ShanaiShanai962Bag PipeBag Pipe963Stereo Piano & StringsPiano&Strings964Stereo Piano & CalliopePiano&Strings965Stereo Piano & SweepPiano&Sweep966Honky Tonk Piano & FifthsHonk&Sweep967Honky Tonk Piano & SweepE.Piano968FM Electric PianoFM E.Piano970E.Piano & PadE.Piano&Pad971E.Piano & SweepE.Piano&Pad972Vibraphone (wide) 1Vibraphone/Wide 1973Rigid VibraphoneRigid Vibraphone974Vibraphone 1Vibraphone 1975Steel Drums 1Steel Drums 1976Celesta 1Celesta 1977Vibraphone 2Vibraphone 2978Vibraphone 3Vibraphone 3979Music Box & FluteMusic Box & Flute980Arimba 1Marimba 1981Aylophone 1Xylophone 1982Steel Drums 2Steel Drums 2983Celesta 2Celesta 2984Glockenspiel 1Glockenspiel 1985Music Box 1Music Box 1<
953ExplosionExplosionEthicCombined954FiddleFiddle955SitarSitar956HackbrettHackbrett957BanjoBanjo958ShamisenShamisen959KotoKoto960KalimbaKalimba961ShanaiShanai962Bag PipeBag Pipe963Stereo Piano & StringsPiano&Strings964Stereo Piano & CalliopePiano&Strings965Stereo Piano & SweepPiano&Sweep966Honky Tonk Piano & FifthsHonk&Fifths967Honky Tonk Piano & SweepHonk&Sweep968FM Electric PianoFM E.Piano970E.Piano & PadE.Piano&Pad971E.Piano & SweepE.Piano&Pad972Vibraphone (wide) 1Vibraphone/Wide 1973Rigid VibraphoneRigid Vibraphone974Vibraphone 1Vibraphone 1975Steel Drums 1Steel Drums 1976Celesta 1Celesta 1977Vibraphone 2Vibraphone 2978Vibraphone 3Vibraphone 3979Music Box & FluteMusic Box&Flute983Celesta 2Celesta 2984Glockenspiel 1Glockenspiel 1985Music Box 1Music Box 1984Glockenspiel 1Glockenspiel 1985Music Box 1Music Box 1986Tubular Bells 1Church Bell 1<
Ethnic & Combined954FiddleFiddle955SitarSitar956HackbrettHackbrett957BanjoBanjo958ShamisenShamisen959KotoKoto960KalimbaKalimba961ShanaiShanai962Bag PipeBag Pipe963Stereo Piano & StringsPiano&Strings964Stereo Piano & CalliopePiano&Calliope965Stereo Piano & SweepPiano&Sweep966Honky Tonk Piano & FifthsHonk&Fifths967Honky Tonk Piano & SweepHonk&Sweep968FM Electric PianoFM E.Piano969Digital PianoDigital Piano970E.Piano & PadE.Piano&Pad971E.Piano & SweepE.Piano&Sweep972Vibraphone (wide) 1Vibraphone1973Rigid VibraphoneRigid Vibraphone1974Vibraphone 2Vibraphone1975Steel Drums 1Steel Drums 1976Celesta 1Celesta 1977Vibraphone 3Vibraphone 3979Music Box & FluteMusic Box&Flute980Marimba 1Marimba 1981Xylophone 1Steel Drums 2983Celesta 2Celesta 2984Glockenspiel 1Glockenspiel 1985Music Box 1Music Box 1986Tubular Bells 1Tubular Bells 1987Church Bell 1Church Bell 19
954FiddleFiddle955SitarSitar956HackbrettHackbrett957BanjoBanjo958ShamisenShamisen959KotoKoto960KalimbaKalimba961ShanaiShanai962Bag PipeBag Pipe963Stereo Piano & StringsPiano&Strings964Stereo Piano & CalliopePiano&Calliope965Stereo Piano & SweepPiano&Sweep966Honky Tonk Piano & FifthsHonk&Fifths967Honky Tonk Piano & SweepHonk&Sweep968FM Electric PianoFM E.Piano970E.Piano & PadE.Piano&Pad971E.Piano & SweepE.Piano&Sweep972Vibraphone (wide) 1Vibraphone/Wide 1973Rigid VibraphoneRigid Vibraphone974Vibraphone 1Vibraphone 1975Steel Drums 1Steel Drums 1976Celesta 1Celesta 1977Vibraphone 2Vibraphone 2978Vibraphone 3Vibraphone 3979Music Box & FluteMusic Box & Flute980Marimba 1Marimba 1981Xylophone 1Xylophone 1982Steel Drums 2Steel Drums 2983Celesta 2Celesta 2984Glockenspiel 1Glockenspiel 1985Music Box 1Music Box 1986Tubular Bells 1Tubular Bells 1987Church Bell 1 <t< td=""></t<>
955SitarSitar956HackbrettHackbrett957BanjoBanjo958ShamisenShamisen959KotoKoto960KalimbaKalimba961ShanaiShanai962Bag PipeBag Pipe963Stereo Piano & StringsPiano&Strings964Stereo Piano & CalliopePiano&Sweep965Stereo Piano & SweepPiano&Sweep966Honky Tonk Piano & SweepHonk&Sweep967Honky Tonk Piano & SweepHonk&Sweep968FM Electric PianoFM E.Piano970E.Piano & PadE.Piano&Pad971E.Piano & SweepE.Piano&Sweep972Vibraphone (wide) 1Vibraphone/Wide 1973Rigid VibraphoneRigid Vibraphone974Vibraphone 1Vibraphone 1975Steel Drums 1Steel Drums 1976Celesta 1Celesta 1977Vibraphone 2Vibraphone 3979Music Box & FluteMusic Box&Flute980Marimba 1Marimba 1981Xylophone 1Steel Drums 2983Celesta 2Celesta 2984Glockenspiel 1Glockenspiel 1985Music Box 1Music Box 1986Tubular Bells 1Tubular Bells 1987Church Bell 1Church Bell 1988Carillon 1Carillon 1989Dulcimer 1Dulcimer 1980Timpani 1Tim
956HackbrettHackbrett957BanjoBanjo958ShamisenShamisen959KotoKoto960KalimbaKalimba961ShanaiShanai962Bag PipeBag Pipe963Stereo Piano & StringsPiano&Strings964Stereo Piano & CalliopePiano&Sweep965Stereo Piano & SweepPiano&Sweep966Honky Tonk Piano & SweepHonk&Sweep967Honky Tonk Piano & SweepHonk&Sweep968FM Electric PianoFM E.Piano970E.Piano & PadE.Piano&Pad971E.Piano & SweepE.Piano&Sweep972Vibraphone (wide) 1Vibraphone/Wide 1973Rigid VibraphoneRigid Vibraphone974Vibraphone 1Vibraphone 1975Steel Drums 1Steel Drums 1976Celesta 1Celesta 1977Vibraphone 2Vibraphone 3979Music Box & FluteMusic Box&Flute980Marimba 1Marimba 1981Xylophone 1Xylophone 1983Celesta 2Celesta 2984Glockenspiel 1Glockenspiel 1985Music Box 1Music Box 1986Tubular Bells 1Tubular Bells 1987Church Bell 1Church Bell 1988Carillon 1Carillon 1989Dulcimer 1Pulcimer 1980Timpani 1Timpani 1
957BanjoBanjo958ShamisenShamisen959KotoKoto960KalimbaKalimba961ShanaiShanai962Bag PipeBag Pipe963Stereo Piano & StringsPiano&Strings964Stereo Piano & CalliopePiano&Sweep965Stereo Piano & SweepPiano&Sweep966Honky Tonk Piano & FifthsHonk&Fifths967Honky Tonk Piano & SweepHonk&Sweep968FM Electric PianoFM E.Piano969Digital PianoDigital Piano970E.Piano & PadE.Piano&Pad971E.Piano & SweepE.Piano&Sweep972Vibraphone (wide) 1Vibraphone/Wide 1973Rigid VibraphoneRigid Vibraphone 1974Vibraphone 1Vibraphone 1975Steel Drums 1Steel Drums 1976Celesta 1Celesta 1977Vibraphone 2Vibraphone 2978Vibraphone 3Vibraphone 3979Music Box & FluteMusic Box & Flute980Marimba 1Marimba 1981Xylophone 1Steel Drums 2983Celesta 2Celesta 2984Glockenspiel 1Glockenspiel 1985Music Box 1Music Box 1986Tubular Bells 1Tubular Bells 1987Church Bell 1Church Bell 1988Carillon 1Dulcimer 1990Timpani 1Timpani 1
958ShamisenShamisen959KotoKoto960KalimbaKalimba961ShanaiShanai962Bag PipeBag Pipe963Stereo Piano & StringsPiano&Strings964Stereo Piano & CalliopePiano&Calliope965Stereo Piano & SweepPiano&Sweep966Honky Tonk Piano & FifthsHonk&Sweep967Honky Tonk Piano & SweepHonk & Sweep968FM Electric PianoFM E.Piano969Digital PianoDigital Piano970E.Piano & PadE.Piano&Pad971E.Piano & SweepE.Piano&Sweep972Vibraphone (wide) 1Vibraphone/Wide 1973Rigid VibraphoneRigid Vibraphone 1974Vibraphone (wide) 1Vibraphone 1975Steel Drums 1Steel Drums 1976Celesta 1Celesta 1977Vibraphone 2Vibraphone 2978Vibraphone 3Vibraphone 3979Music Box & FluteMusic Box&Flute980Marimba 1Marimba 1981Xylophone 1Xylophone 1983Celesta 2Steel Drums 2984Glockenspiel 1Glockenspiel 1985Music Box 1Music Box 1986Tubular Bells 1Tubular Bells 1987Church Bell 1Carillon 1988Carillon 1Carillon 1989Dulcimer 1Dulcimer 1990Timpani 1Timpani 1 </td
959KotoKoto960KalimbaKalimba961ShanaiShanai962Bag PipeBag Pipe963Stereo Piano & StringsPiano&Strings964Stereo Piano & CalliopePiano&Calliope965Stereo Piano & SweepPiano&Sweep966Honky Tonk Piano & FifthsHonk&Fifths967Honky Tonk Piano & SweepHonk&Sweep968FM Electric PianoFM E.Piano969Digital PianoDigital Piano970E.Piano & PadE.Piano&Pad971E.Piano & SweepE.Piano&Sweep972Vibraphone (wide) 1Vibraphone/Wide 1973Rigid VibraphoneRigid Vibraphone974Vibraphone 1Vibraphone 1975Steel Drums 1Steel Drums 1976Celesta 1Celesta 1977Vibraphone 3Vibraphone 3979Music Box & FluteMusic Box&Flute980Marimba 1Marimba 1981Xylophone 1Xylophone 1982Steel Drums 2Steel Drums 2983Celesta 2Celesta 2984Glockenspiel 1Glockenspiel 1985Music Box 1Music Box 1986Tubular Bells 1Tubular Bells 1987Church Bell 1Carillon 1989Dulcimer 1Dulcimer 1980Timpani 1Timpani 1
960KalimbaKalimba961ShanaiShanai962Bag PipeBag Pipe963Stereo Piano & StringsPiano&Strings964Stereo Piano & CalliopePiano&Calliope965Stereo Piano & SweepPiano&Sweep966Honky Tonk Piano & FifthsHonk&Fifths967Honky Tonk Piano & SweepHonk&Sweep968FM Electric PianoFM E.Piano969Digital PianoDigital Piano970E.Piano & PadE.Piano&Pad971E.Piano & SweepE.Piano&Sweep972Vibraphone (wide) 1Vibraphone/Wide 1973Rigid VibraphoneRigid Vibraphone974Vibraphone 1Vibraphone 1975Steel Drums 1Steel Drums 1976Celesta 1Celesta 1977Vibraphone 2Vibraphone 3979Music Box & FluteMusic Box&Flute980Marimba 1Marimba 1981Xylophone 1Steel Drums 2983Celesta 2Celesta 2984Glockenspiel 1Glockenspiel 1985Music Box 1Music Box 1986Tubular Bells 1Tubular Bells 1987Church Bell 1Carillon 1989Dulcimer 190990Timpani 1Timpani 1
961ShanaiShanai962Bag PipeBag Pipe963Stereo Piano & StringsPiano&Strings964Stereo Piano & CalliopePiano&Calliope965Stereo Piano & SweepPiano&Sweep966Honky Tonk Piano & FifthsHonk&Fifths967Honky Tonk Piano & SweepHonk&Sweep968FM Electric PianoFM E.Piano969Digital PianoDigital Piano970E.Piano & PadE.Piano&Pad971E.Piano & SweepE.Piano&Sweep972Vibraphone (wide) 1Vibraphone/Wide 1973Rigid VibraphoneRigid Vibraphone974Vibraphone 1Vibraphone 1975Steel Drums 1Steel Drums 1976Celesta 1Celesta 1977Vibraphone 2Vibraphone 2978Vibraphone 3Vibraphone 3979Music Box & FluteMusic Box&Flute980Marimba 1Marimba 1981Xylophone 1Steel Drums 2983Celesta 2Celesta 2984Glockenspiel 1Glockenspiel 1985Music Box 1Music Box 1986Tubular Bells 1Tubular Bells 1987Church Bell 1Church Bell 1989Dulcimer 190990Timpani 1Timpani 1
962Bag PipeBag Pipe963Stereo Piano & StringsPiano&Strings964Stereo Piano & CalliopePiano&Calliope965Stereo Piano & SweepPiano&Sweep966Honky Tonk Piano & FifthsHonk&Fifths967Honky Tonk Piano & SweepHonk&Sweep968FM Electric PianoFM E.Piano969Digital PianoDigital Piano970E.Piano & PadE.Piano&Pad971E.Piano & SweepE.Piano&Sweep972Vibraphone (wide) 1Vibraphone/Wide 1973Rigid VibraphoneRigid Vibraphone974Vibraphone 1Vibraphone 1975Steel Drums 1Steel Drums 1976Celesta 1Celesta 1977Vibraphone 2Vibraphone 3979Music Box & FluteMusic Box&Flute980Marimba 1Marimba 1981Xylophone 1Steel Drums 2983Celesta 2Celesta 2984Glockenspiel 1Glockenspiel 1985Music Box 1Music Box 1986Tubular Bells 1Tubular Bells 1987Church Bell 1Carillon 1989Dulcimer 190990Timpani 1Timpani 1
963Stereo Piano & StringsPiano&Strings964Stereo Piano & CalliopePiano&Calliope965Stereo Piano & SweepPiano&Sweep966Honky Tonk Piano & FifthsHonk&Fifths967Honky Tonk Piano & SweepHonk&Sweep968FM Electric PianoFM E.Piano969Digital PianoDigital Piano970E.Piano & PadE.Piano&Pad971E.Piano & SweepE.Piano&Sweep972Vibraphone (wide) 1Vibraphone/Wide 1973Rigid VibraphoneRigid Vibraphone974Vibraphone 1Vibraphone 1975Steel Drums 1Steel Drums 1976Celesta 1Celesta 1977Vibraphone 2Vibraphone 2978Vibraphone 3Vibraphone 3979Music Box & FluteMusic Box&Flute980Marimba 1Marimba 1981Xylophone 1Steel Drums 2983Celesta 2Celesta 2984Glockenspiel 1Glockenspiel 1985Music Box 1Music Box 1986Tubular Bells 1Tubular Bells 1987Church Bell 1Carillon 1989Dulcimer 1Dulcimer 1990Timpani 1Timpani 1
964Stereo Piano & CalliopePiano&Calliope965Stereo Piano & SweepPiano&Sweep966Honky Tonk Piano & FifthsHonk&Fifths967Honky Tonk Piano & SweepHonk&Sweep968FM Electric PianoFM E.Piano969Digital PianoDigital Piano970E.Piano & PadE.Piano&Pad971E.Piano & SweepE.Piano&Sweep972Vibraphone (wide) 1Vibraphone/Wide 1973Rigid VibraphoneRigid Vibraphone974Vibraphone 1Vibraphone 1975Steel Drums 1Steel Drums 1976Celesta 1Celesta 1977Vibraphone 2Vibraphone 2978Vibraphone 3Vibraphone 3979Music Box & FluteMusic Box&Flute980Marimba 1Marimba 1981Xylophone 1Steel Drums 2983Celesta 2Celesta 2984Glockenspiel 1Glockenspiel 1985Music Box 1Music Box 1986Tubular Bells 1Tubular Bells 1987Church Bell 1Carillon 1988Carillon 1Dulcimer 1990Timpani 1Timpani 1
965Stereo Piano & SweepPiano&Sweep966Honky Tonk Piano & FifthsHonk&Fifths967Honky Tonk Piano & SweepHonk&Sweep968FM Electric PianoFM E.Piano969Digital PianoDigital Piano970E.Piano & PadE.Piano&Pad971E.Piano & SweepE.Piano&SweepPerc/Drum972Vibraphone (wide) 1Vibraphone/Wide 1973Rigid VibraphoneRigid Vibraphone974Vibraphone 1Vibraphone 1975Steel Drums 1Steel Drums 1976Celesta 1Celesta 1977Vibraphone 2Vibraphone 3978Vibraphone 3Vibraphone 3979Music Box & FluteMusic Box&Flute980Marimba 1Xylophone 1982Steel Drums 2Steel Drums 2983Celesta 2Celesta 2984Glockenspiel 1Glockenspiel 1985Music Box 1Music Box 1986Tubular Bells 1Tubular Bells 1987Church Bell 1Church Bell 1988Carillon 1Dulcimer 1990Timpani 1Timpani 1
966Honky Tonk Piano & FifthsHonk&Fifths967Honky Tonk Piano & SweepHonk&Sweep968FM Electric PianoFM E.Piano969Digital PianoDigital Piano970E.Piano & PadE.Piano&Pad971E.Piano & SweepE.Piano&SweepPerc/Drum972Vibraphone (wide) 1Vibraphone/Wide 1973Rigid VibraphoneRigid Vibraphone974Vibraphone 1Vibraphone 1975Steel Drums 1Steel Drums 1976Celesta 1Celesta 1977Vibraphone 2Vibraphone 2978Vibraphone 3Vibraphone 3979Music Box & FluteMusic Box&Flute980Marimba 1Marimba 1981Xylophone 1Steel Drums 2983Celesta 2Celesta 2984Glockenspiel 1Glockenspiel 1985Music Box 1Music Box 1986Tubular Bells 1Tubular Bells 1987Church Bell 1Carillon 1988Carillon 1Dulcimer 1990Timpani 1Timpani 1
967Honky Tonk Piano & SweepHonk&Sweep968FM Electric PianoFM E.Piano969Digital PianoDigital Piano970E.Piano & PadE.Piano&Pad971E.Piano & SweepE.Piano&SweepPerc/Drum
968FM Electric PianoFM E.Piano969Digital PianoDigital Piano970E.Piano & PadE.Piano&Pad971E.Piano & SweepE.Piano&SweepPerc/Drum972Vibraphone (wide) 1Vibraphone/Wide 1973Rigid VibraphoneRigid Vibraphone974Vibraphone 1Vibraphone 1975Steel Drums 1Steel Drums 1976Celesta 1Celesta 1977Vibraphone 2Vibraphone 2978Vibraphone 3Vibraphone 3979Music Box & FluteMusic Box&Flute980Marimba 1Marimba 1981Xylophone 1Xylophone 1982Steel Drums 2Steel Drums 2983Celesta 2Celesta 2984Glockenspiel 1Glockenspiel 1985Music Box 1Music Box 1986Tubular Bells 1Tubular Bells 1987Church Bell 1Carillon 1989Dulcimer 1Dulcimer 1990Timpani 1Timpani 1
969Digital PianoDigital Piano970E.Piano & PadE.Piano&Pad971E.Piano & SweepE.Piano&SweepPerc/Drum
970E.Piano & PadE.Piano&Pad971E.Piano & SweepE.Piano&SweepPerc/Drum972Vibraphone (wide) 1Vibraphone/Wide 1973Rigid VibraphoneRigid Vibraphone974Vibraphone 1Vibraphone 1975Steel Drums 1Steel Drums 1976Celesta 1Celesta 1977Vibraphone 2Vibraphone 2978Vibraphone 3Vibraphone 3979Music Box & FluteMusic Box&Flute980Marimba 1Marimba 1981Xylophone 1Xylophone 1982Steel Drums 2Steel Drums 2983Celesta 2Celesta 2984Glockenspiel 1Glockenspiel 1985Music Box 1Music Box 1986Tubular Bells 1Tubular Bells 1987Church Bell 1Carillon 1989Dulcimer 1Dulcimer 1990Timpani 1Timpani 1
971E.Piano & SweepE.Piano&SweepPerc/Drum972Vibraphone (wide) 1Vibraphone/Wide 1973Rigid VibraphoneRigid Vibraphone974Vibraphone 1Vibraphone 1975Steel Drums 1Steel Drums 1976Celesta 1Celesta 1977Vibraphone 2Vibraphone 2978Vibraphone 3Vibraphone 3979Music Box & FluteMusic Box&Flute980Marimba 1Marimba 1981Xylophone 1Xylophone 1982Steel Drums 2Steel Drums 2983Celesta 2Celesta 2984Glockenspiel 1Glockenspiel 1985Music Box 1Music Box 1986Tubular Bells 1Tubular Bells 1987Church Bell 1Carillon 1989Dulcimer 1Dulcimer 1990Timpani 1Timpani 1
Perc/Drum972Vibraphone (wide) 1Vibraphone/Wide 1973Rigid VibraphoneRigid Vibraphone974Vibraphone 1Vibraphone 1975Steel Drums 1Steel Drums 1976Celesta 1Celesta 1977Vibraphone 2Vibraphone 2978Vibraphone 3Vibraphone 3979Music Box & FluteMusic Box&Flute980Marimba 1Marimba 1981Xylophone 1Xylophone 1982Steel Drums 2Steel Drums 2983Celesta 2Celesta 2984Glockenspiel 1Glockenspiel 1985Music Box 1Music Box 1986Tubular Bells 1Tubular Bells 1987Church Bell 1Church Bell 1988Carillon 1Carillon 1989Dulcimer 1Dulcimer 1990Timpani 1Timpani 1
Perc/Drum972Vibraphone (wide) 1Vibraphone/Wide 1973Rigid VibraphoneRigid Vibraphone974Vibraphone 1Vibraphone 1975Steel Drums 1Steel Drums 1976Celesta 1Celesta 1977Vibraphone 2Vibraphone 2978Vibraphone 3Vibraphone 3979Music Box & FluteMusic Box&Flute980Marimba 1Marimba 1981Xylophone 1Xylophone 1982Steel Drums 2Steel Drums 2983Celesta 2Celesta 2984Glockenspiel 1Glockenspiel 1985Music Box 1Music Box 1986Tubular Bells 1Tubular Bells 1987Church Bell 1Church Bell 1988Carillon 1Carillon 1989Dulcimer 1Dulcimer 1990Timpani 1Timpani 1
973Rigid VibraphoneRigid Vibraphone974Vibraphone 1Vibraphone 1975Steel Drums 1Steel Drums 1976Celesta 1Celesta 1977Vibraphone 2Vibraphone 2978Vibraphone 3Vibraphone 3979Music Box & FluteMusic Box&Flute980Marimba 1Marimba 1981Xylophone 1Xylophone 1982Steel Drums 2Steel Drums 2983Celesta 2Celesta 2984Glockenspiel 1Glockenspiel 1985Music Box 1Music Box 1986Tubular Bells 1Tubular Bells 1987Church Bell 1Carillon 1989Dulcimer 1Dulcimer 1990Timpani 1Timpani 1
973Rigid VibraphoneRigid Vibraphone974Vibraphone 1Vibraphone 1975Steel Drums 1Steel Drums 1976Celesta 1Celesta 1977Vibraphone 2Vibraphone 2978Vibraphone 3Vibraphone 3979Music Box & FluteMusic Box&Flute980Marimba 1Marimba 1981Xylophone 1Xylophone 1982Steel Drums 2Steel Drums 2983Celesta 2Celesta 2984Glockenspiel 1Glockenspiel 1985Music Box 1Music Box 1986Tubular Bells 1Tubular Bells 1987Church Bell 1Carillon 1989Dulcimer 1Dulcimer 1990Timpani 1Timpani 1
974Vibraphone 1Vibraphone 1975Steel Drums 1Steel Drums 1976Celesta 1Celesta 1977Vibraphone 2Vibraphone 2978Vibraphone 3Vibraphone 3979Music Box & FluteMusic Box&Flute980Marimba 1Marimba 1981Xylophone 1Xylophone 1982Steel Drums 2Steel Drums 2983Celesta 2Celesta 2984Glockenspiel 1Glockenspiel 1985Music Box 1Music Box 1986Tubular Bells 1Tubular Bells 1987Church Bell 1Carillon 1989Dulcimer 1Dulcimer 1990Timpani 1Timpani 1
975Steel Drums 1Steel Drums 1976Celesta 1Celesta 1977Vibraphone 2Vibraphone 2978Vibraphone 3Vibraphone 3979Music Box & FluteMusic Box&Flute980Marimba 1Marimba 1981Xylophone 1Xylophone 1982Steel Drums 2Steel Drums 2983Celesta 2Celesta 2984Glockenspiel 1Glockenspiel 1985Music Box 1Music Box 1986Tubular Bells 1Tubular Bells 1987Church Bell 1Carillon 1989Dulcimer 1Dulcimer 1990Timpani 1Timpani 1
976Celesta 1Celesta 1977Vibraphone 2Vibraphone 2978Vibraphone 3Vibraphone 3979Music Box & FluteMusic Box&Flute980Marimba 1Marimba 1981Xylophone 1Xylophone 1982Steel Drums 2Steel Drums 2983Celesta 2Celesta 2984Glockenspiel 1Glockenspiel 1985Music Box 1Music Box 1986Tubular Bells 1Tubular Bells 1987Church Bell 1Carillon 1989Dulcimer 1Dulcimer 1990Timpani 1Timpani 1
977Vibraphone 2Vibraphone 2978Vibraphone 3Vibraphone 3979Music Box & FluteMusic Box&Flute980Marimba 1Marimba 1981Xylophone 1Xylophone 1982Steel Drums 2Steel Drums 2983Celesta 2Celesta 2984Glockenspiel 1Glockenspiel 1985Music Box 1Music Box 1986Tubular Bells 1Tubular Bells 1987Church Bell 1Church Bell 1988Carillon 1Carillon 1989Dulcimer 1Dulcimer 1990Timpani 1Timpani 1
978Vibraphone 3Vibraphone 3979Music Box & FluteMusic Box & Flute980Marimba 1Marimba 1981Xylophone 1Xylophone 1982Steel Drums 2Steel Drums 2983Celesta 2Celesta 2984Glockenspiel 1Glockenspiel 1985Music Box 1Music Box 1986Tubular Bells 1Tubular Bells 1987Church Bell 1Church Bell 1988Carillon 1Dulcimer 1990Timpani 1Timpani 1
979Music Box & FluteMusic Box&Flute980Marimba 1Marimba 1981Xylophone 1Xylophone 1982Steel Drums 2Steel Drums 2983Celesta 2Celesta 2984Glockenspiel 1Glockenspiel 1985Music Box 1Music Box 1986Tubular Bells 1Tubular Bells 1987Church Bell 1Church Bell 1988Carillon 1Carillon 1989Dulcimer 1Dulcimer 1990Timpani 1Timpani 1
980Marimba 1Marimba 1981Xylophone 1Xylophone 1982Steel Drums 2Steel Drums 2983Celesta 2Celesta 2984Glockenspiel 1Glockenspiel 1985Music Box 1Music Box 1986Tubular Bells 1Tubular Bells 1987Church Bell 1Church Bell 1988Carillon 1Carillon 1989Dulcimer 1Dulcimer 1990Timpani 1Timpani 1
981Xylophone 1Xylophone 1982Steel Drums 2Steel Drums 2983Celesta 2Celesta 2984Glockenspiel 1Glockenspiel 1985Music Box 1Music Box 1986Tubular Bells 1Tubular Bells 1987Church Bell 1Church Bell 1988Carillon 1Carillon 1989Dulcimer 1Dulcimer 1990Timpani 1Timpani 1
982Steel Drums 2Steel Drums 2983Celesta 2Celesta 2984Glockenspiel 1Glockenspiel 1985Music Box 1Music Box 1986Tubular Bells 1Tubular Bells 1987Church Bell 1Church Bell 1988Carillon 1Carillon 1989Dulcimer 1Dulcimer 1990Timpani 1Timpani 1
983Celesta 2Celesta 2984Glockenspiel 1Glockenspiel 1985Music Box 1Music Box 1986Tubular Bells 1Tubular Bells 1987Church Bell 1Church Bell 1988Carillon 1Carillon 1989Dulcimer 1Dulcimer 1990Timpani 1Timpani 1
984Glockenspiel 1Glockenspiel 1985Music Box 1Music Box 1986Tubular Bells 1Tubular Bells 1987Church Bell 1Church Bell 1988Carillon 1Carillon 1989Dulcimer 1Dulcimer 1990Timpani 1Timpani 1
985Music Box 1Music Box 1986Tubular Bells 1Tubular Bells 1987Church Bell 1Church Bell 1988Carillon 1Carillon 1989Dulcimer 1Dulcimer 1990Timpani 1Timpani 1
986Tubular Bells 1Tubular Bells 1987Church Bell 1Church Bell 1988Carillon 1Carillon 1989Dulcimer 1Dulcimer 1990Timpani 1Timpani 1
987Church Bell 1Church Bell 1988Carillon 1Carillon 1989Dulcimer 1Dulcimer 1990Timpani 1Timpani 1
988Carillon 1Carillon 1989Dulcimer 1Dulcimer 1990Timpani 1Timpani 1
989Dulcimer 1Dulcimer 1990Timpani 1Timpani 1
990 Timpani 1 Timpani 1
991 Taiko Drum
992 Concert Bass Drum Concert Ba Drum
993 Melodic Tom 1 Melodic Tom 1
994 Melodic Tom 2 Melodic Tom 2
995 Synth Drum Synth Drum

996	Rhythm Box Tom	Rhythm Box Tom
	Electric Drum	Electric Drum
	Reverse Cymbal	Reverse Cymbal
999	Standard Set 1	Standard Set 1
1000	Standard Set 2	Standard Set 2
1001	Jazz Set	Jazz Set
1002	Brush Set	Brush Set
1003	Dance Set 1	Dance Set 1
1004	Room Set	Room Set
1005	Power Set	Power Set
1006	Electronic Set	Electronic Set
1007	Analog Set	Analog Set
1008	Dance Set 2	Dance Set 2
1009	Orchestra Set	Orchestra Set
1010	SFX Set	SFX Set
1011	Studio Set	Studio Set
GM		•
1012	Acoustic Grand Piano	Grand Piano
-	Acoustic Grand Piano (wide)	Grand Piano/Wide
	Acoustic Grand Piano (dark)	Grand Piano/Dark
	Bright Acoustic Piano	Bright Piano
	Bright Acoustic Piano (wide)	Bright Piano/Wide
1017		Electric Grand
	Electric Grand Piano (wide)	Elec.Grand/Wide
	Honky Tonk Piano	Honky Tonk
	Honky Tonk Piano (wide)	Honky Tonk/Wide
1020	Electric Piano 1	E.Piano 1
	Electric Piano 2	E.Piano 2
1022		Detuned EP 1
	Electric Piano 1 (velocity mix)	Velocity EP 1
1025	60's Electric Piano Detuned Electric Piano 2	60's EP Detuned EP 2
1026		
	Electric Piano 2 (velocity mix)	Velocity EP 2
	EP Legend	EP Legend
	Phase EP 1	Phase EP 1
	Harpsichord	Harpsichord
	Harpsichord (octave mix)	Harpsichord/Octave
1032	, ,, ,,	Harpsichord/Wide
1033		Harpsichord/KeyOff
1034		Clavi
1035		Pulse Clavi
1036		Celesta
1037	Glockenspiel I	Glockenspiel I
1038	Music Box	Music Box
1039	Vibraphone	Vibraphone
1040	Vibraphone (wide)	Vibraphone/Wide
1041	Marimba	Marimba
1042	Marimba (wide)	Marimba/Wide
1043	Xylophone	Xylophone
1044	Tubular Bells	Tubular Bells
1045	Church Bell	Church Bell
1046	Carillon	Carillon
1047	Dulcimer	Dulcimer
1048	Drawbar Organ	Drawbar Organ
1049	Detuned Drawbar Organ	Detuned DrawOrd
1049 1050	Detuned Drawbar Organ Italian 60's Organ	Detuned DrawOrg 60's Organ

		1
	Percussive Organ	Percussive Organ
	Detuned Percussive Organ	Detuned PercOrgan
1054	Percussive Organ 2	Percussive Organ 2
1055	Rock Organ	Rock Organ
1056	Church Organ	Church Organ
1057	Church Organ (octave mix)	ChurchOrg/Octave
1058	Detuned Church Organ	Detune ChurchOrg
1059	Reed Organ	Reed Organ
1060	Puff Organ	Puff Organ
1061	Accordion	Accordion
1062	Accordion 2	Accordion 2
1063	Harmonica	Harmonica
1064	Tango Accordion	Tango Accordion
1065	Acoustic Guitar (nylon)	Nylon Guitar
1066	Ukulele	Ukulele
1067	Acoustic Guitar (nylon + key off)	NylonGtr/KeyOff
1068	Acoustic Guitar (nylon 2)	Nylon Guitar 2
1069	Acoustic Guitar (steel)	Steel Guitar
1070	12-String Guitar	12String Guitar
1071	Mandolin	Mandolin
1072	Steel Guitar with Body Sound	SteelGtr/BodySd
1073	Electric Guitar (jazz)	Jazz Guitar
1074	Electric Guitar (pedal steel)	Pedal Guitar
1075	Electric Guitar (clean)	Clean Guitar
1076	Electric Guitar (detuned clean)	Detuned CleanGtr
1077	Mid Tone Guitar	Mid Tone Guitar
1078	Electric Guitar (muted)	Muted Guitar
1079	Electric Guitar (funky cutting)	Funk Guitar
1080	Electric Guitar (muted velo-sw)	Velocity MutedGtr
1081	Jazz Man	Jazz Man
1082	Overdriven Guitar	OverdrivenGtr
1083	Guitar Pinch	Guitar Pinch
1084	Distortion Guitar	DistortionGtr 1
1085	Distortion Guitar (with feedback)	Feedback Guitar
1086	Distorted Rhythm Guitar	Rhythm DistGtr
1087	Guitar Harmonics	Guitar Harmonics
1088	Guitar Feedback	Feedback Guitar 3
1089	Acoustic Bass	Acoustic Bass
1090	Electric Bass (finger)	Finger Bass
1091	Finger Slap Bass	Finger Slap Bass
1092	Electric Bass (pick)	Pick Bass
1093	Fretless Bass	Fretless Bass
1094	Slap Bass 1	Slap Bass 1
	Slap Bass 2	Slap Bass 2
	Synth Bass 1	Synth Bass 1
1097		Synth Bass 2
1098	,	Warm Synth Bass
1099		Resonance SynBass
1100		Clavi Bass
1101		Hammer
1102		Attack Bass
1103	, ,	Rubber Bass
	Attack Pulse	Attack Pulse
	Violin	Violin
	Violin (slow attack)	Slow Violin
1107	Viola	Viola
		1

1108	Cello	Cello
	Contrabass	Contrabass
	Tremolo Strings	Tremolo Strings
	Pizzicato Strings	Pizzicato Str
	Orchestral Harp	Orchestral Harp
	Yang Chin	Yang Chin
	Timpani 1	Timpani 1
	· · · · ·	
	String Ensembles 1 String Ensembles 2	String Ensembles 1
	Strings & Brass	String Ensembles 2
		Strings&Brass
	60's Strings	60's Strings
	Synth Strings 1	Synth Strings 1
	Synth Strings 2	Synth Strings 2
	Synth Strings 3	Synth Strings 3
	Choir Aahs	Choir Aahs
	Choir Aahs 2	Choir Aahs 2
	Voice Oohs	Voice Oohs
	Humming	Humming
	Analog Voice	Analog Voice
	Synth Voice	Synth Voice
	Orchestra Hit	Orchestra Hit
-	Bass Hit Plus	Bass Hit Plus
	6th Hit	6th Hit
-	Euro Hit	Euro Hit
	Trumpet	Trumpet
	Dark Trumpet Soft	DarkTrump Soft
	Trombone	Trombone
	Trombone 2	Trombone 2
	Bright Trombone	Bright Trombone
	Tuba	Tuba
	Muted Trumpet	Muted Trumpet
	Muted Trumpet 2	Muted Trumpet 2
-	French Horn	French Horn
	French Horn 2 (warm)	French Horn 2
	Brass Section	Brass Section
	Brass Section 2 (octave mix)	Brass Section 2
	Synth Brass 1	Synth Brass 1
	Synth Brass 2	Synth Brass 2
	Synth Brass 3	Synth Brass 3
	Synth Brass 4	Synth Brass 4
	Analog Synth Brass 1	Analog SynBrass 1
	Analog Synth Brass 2	Analog SynBrass 2
	Jump Brass	Jump Brass
	Soprano Sax	Soprano Sax
	Alto Sax	Alto Sax
	Tenor Sax	Tenor Sax
1154	Baritone Sax	Baritone Sax
1154 1155	Oboe	Oboe
1154 1155 1156	Oboe English Horn	Oboe English Horn
1154 1155 1156 1157	Oboe English Horn Bassoon	Oboe English Horn Bassoon
1154 1155 1156 1157 1158	Oboe English Horn Bassoon Clarinet	Oboe English Horn Bassoon Clarinet
1154 1155 1156 1157 1158 1159	Oboe English Horn Bassoon Clarinet Piccolo	Oboe       English Horn       Bassoon       Clarinet       Piccolo
1154 1155 1156 1157 1158 1159 1160	Oboe English Horn Bassoon Clarinet Piccolo Flute	Oboe       English Horn       Bassoon       Clarinet       Piccolo       Flute
1154 1155 1156 1157 1158 1159 1160 1161	Oboe English Horn Bassoon Clarinet Piccolo	Oboe       English Horn       Bassoon       Clarinet       Piccolo

		·
1163	Blown Bottle	Blown Bottle
1164	Shakuhachi	Shakuhachi
1165	Whistle	Whistle
1166	Ocarina	Ocarina
1167	FX 1 (rain)	FX 1 Rain
1168	FX 2 (soundtrack)	FX 2 SoundTrack
1169	FX 3 (crystal)	FX 3 Crystal
1170	FX 3a (synth mallet)	Synth Mallet
1171	FX 4 (atmosphere)	FX 4 Atmosphere
1172	FX 5 (brightness)	FX 5 Brightness
1173	FX 6 (goblins)	FX 6 Goblins
1174	FX 7 (echoes)	FX 7 Echoes
1175	FX 7a (echo bell)	Echo bell
1176	FX 7b (echo pan)	Echo pan
1177	FX 8 (sci-fi)	FX 8 Sci-Fi
1178	Sitar	Sitar
1179	Sitar 2 (bend)	Sitar 2/Bend
1180	Banjo	Banjo
1181	Shamisen	Shamisen
1182	Koto	Koto
1183	Taisho Koto	Taisho Koto
1184	Kalimba	Kalimba
1185	Bag Pipe	Bag Pipe
1186	Fiddle	Fiddle
1187	Shanai	Shanai
1188	Tinkle Bell	Tinkle Bell
1189	Agogo	Agogo
1190	Steel Drums	Steel Drums
1191	Woodblock	Woodblock
1192	Castanets	Castanets
1193	Taiko Drum	Taiko Drum
1194	ConcertBass Drum	ConBass Drum
1195	Melodic Tom	Melodic Tom
1196	Melodic Tom 2 (power)	Power Melodic Tom
1197	Synth Drum	Synth Drum
1198	Rhythm Box Tom	Rhythm Box Tom
1199	Electric Drum	Electric Drum
1200	Reverse Cymbal	Reverse Cymbal

	1
No.	Style Name
8BE	AT & 16BEAT
1	8Beat Pop 1
2	Pop Rock 1
3	8Beat Rock
4	8Beat Ballad
5	Pop Jazz
6	8Beat 1
7	8Beat Pop 2
8	Pop Funk 1
9	Rhythm&Beat 1
10	8Beat Disco 1
11	Guitar Pop 1
12	Guitar Pop 2
13	8Beat 2
14	Sweet Beat
15	8Beat Dance
16	8Beat Disco 2
17	Pop Funk 2
18	8Beat 3
19	60's 8Beat
20	Rhythm&Beat 2
21	16Beat 1
22	16Beat Funk 1
23	16Beat Ballad 1
24	16Beat R&B
25	16Beat Pop 1
26	16Beat Funk 2
27	16Beat Dance
28	16Beat Pop 2
29	16Beat 2
30	16Beat Pop 3
31	16Beat Pop 4
32	Modern 16Beat
33	16Beat Hot
34	16Beat Modern
35	16Beat Funk 3
36	16Beat 3
37	Cool Beat
38	16Beat Ballad 2
39	16Beat 4
40	Pop Shuffle
RO	СК
41	Blues Rock
42	Hard Rock
43	Rock
44	New Wave
45	80's metal
46	Ska
47	Pop Rock 2
48	Pop Rock 3
49	Standard Rock
50	Slow Rock
51	70's Rock&Roll
52	Folk Rock
53	Soft Rock
	I

54			
54	Old Rock		
55	Easy Rock		
56	New Shuffle		
57	Rock Hip Hop		
58	Rock&Roll 1		
59	Rock Shuffle		
60	Rock&Roll 2		
POF	P & BALLAD		
61	Sweet Ballad		
62	Piano Ballad		
63	BriPop 1		
64	6-8Ballad		
65	Unplugged		
66	Pop Rock 4		
67	Pop Dance 1		
68	Pop Fusion		
69	Analog Night 1		
70	6/8 Pop		
71	Brit. Pop 1		
72	Brit. Pop 2		
73	Pop Hit		
74	Fusion Shuffle		
74	Analog Night 2		
76	Guitar Pop 3		
77	Pop Beat		
78	Soft Beat		
79	60's Pop		
80	Sting Latin		
81	R&B Ballad 1		
82	Guitar Ballad		
83	Ballad Rock		
84	Piano Pop 1		
85	Soft Ballad		
86	Natural Ballad		
87	Love Ballad		
88	Easy Ballad		
89	Miami Folk		
90	Slow Ballad		
91	Folk Ballad		
92	Pop Ballad 1		
93	Pop Ballad 2		
94	EP Ballad		
95	New R&B Ballad		
BAL	LROOM		
96	Tango 1		
97	Spain Matador		
98	Twist 1		
99	Twist 2		
100	Big Band Fox		
101	Tango 2		
102	Tango 3		
102	Slow Fox		
103	Slow Waltz 1		
105	Swing Fox		
106	Salsa 1		
107	Pop Cha Cha		

#### Style List

100	
108	Cha Cha 1
109	Cha Cha 2
110	Beguine 1
111	Beguine 2
112	Rumba 1
113	Samba 1
114	Samba 2
115	Jive
116	Fox Trot
DAN	CE
117	Techno 1
118	Hip Hop 1
119	House 1
120	House 2
121	Pop Dance 2
122	Down Beat
123	Progressive House
124	Dubstep
125	Techno 2
126	Progressive
127	Rap 1
128	Rap 2
129	Disco
130	Soft Disco
131	Disco Party
132	70's Disco
133	70's Disco Funk
133	Club Dance
134	Euro Dance
L	
136	Hip Hop 2
137	Garage
	IL & FUNK Pop funk
138 139	New R&B
140	Pop R&B Neo-Soul
141	
142	Funk 1
143	Classic Funk
144	Jay R&B
145	Gospel Swing
146	Gospel
147	Funk 2
148	
149	Groove Funk
150	Rubber Funk
151	Cool Funky
152	Jazz Funk
153	Groove
154	Soul
155	Hip Hop Soul
156	Hip Hop Beat
157	R&B
158	Soul Beat
159	R&B Ballad 2
160	British Soul Pop
	NG & JAZZ
161	Modern Big Band
L	<b>v</b>

162	Gospel Swing			
163	Gospel Swing Piano Jazz			
164	Smooth Jazz			
-	Smooth Operator			
165				
166	Latin Jazz 1			
167	Big Band			
168	Dixieland 1			
169	Guitar Swing 1			
170	Broadway Big Band			
171	Swing			
172	Latin Jazz 2			
173	Fusion			
174	Acid Jazz			
175	Cool Jazz Ballad			
176	Swing Shuffle			
177	Big Band Medium			
178	Dixieland 2			
179	Acoustic Jazz			
180	Guitar Swing 2			
181	Ragtime			
182	Modern Jazz Ballad			
183	Swing Ballad			
184	Orchestra Swing			
	JNTRY			
185	Ballad Country 1			
186	70's Country Rock			
187	Ballad Country 2			
188	Modern Country 1			
189	Dixie Chicks			
190	Country Pop 1			
191	Bluegrass 1			
192	Bluegrass 2			
193	8Beat Country			
194	Modern Country 2			
195	Country Pop 2			
196	Country Pop 3			
197	Bluegrass 3			
198	2/4 Country			
199	Country Quick Steps			
200	Country Folk			
201	Country Shuffle			
	IN & LATIN DANCE			
202	Samba 3			
203	Bossa Nova			
204	Latin			
205	New Reggae			
206	Reggae Dance			
207	Paso Doble			
208	Lite Bossa			
209	Latin Rock			
210	Beguine 3			
211	Slow Bolero			
212	Disco Samba			
213	Mambo			
214	Meneito			
215	Rumba 2			
216	Rumba 3			

217	Tikitikita				
218	Lambada				
219	Pop Cha Cha 1				
220	Pop Cha Cha 2				
221					
WAL	WALTZ & TRADITIONAL				
222	Waltz				
223	Old Waltz				
224	English Waltz				
225	German Waltz				
226	Italian Mazurka				
227	Mexico Waltz				
228	Vienna Waltz				
229	Slow Waltz 2				
230	Jazz Waltz				
231	Polka				
232	6/8 March				
232					
233					
234	Army March				
235	March				
	US March				
237					
238	Musette				
239	French Musette				
	240 Mazurka				
WOR					
241	Enka Ballad				
242	Laendler				
243	Hawaiian				
244	Sirtake				
245	Dangdut				
246	6/8 Flipper				
247	New Age				
248	Tarantella				
249	Scottish				
250	Norteno				
PIAN					
251	Pianist 1				
252	Pianist 2				
253	Pianist 3				
254	Jazz 1				
255	Jazz 2				
256	Jazz Pub				
257	Piano Rock				
258	Pop Bossa				
259	March 1				
260	March 2				
261	Piano Beat				
262	Piano Bar				
263	Blues				
264	Pop Waltz				
265	Slow Waltz				
266	Ballad 1				
267	Ballad 2				
268	6/8 Ballad				
269	Pop 1				
270	Pop 2				
	-				

## Song List

Ne				
	English Name	LCD Name		
	FOLK & COUNTRY			
1	Red River Valley Troika	Red River Valley		
2	Oh! Susanna!	Oh! Susanna!		
3	Wave Of The Danube	Wave of Danube		
5	Long Long Ago	Long Long Ago		
6	Old Folks at Home	Old Folks at Home		
7	Jambalaya	Jambalaya		
8	Ding! Dong! Merrily On High	Ding! Dong!		
9	Battle Hymn Of The Republic	Battle Hymn		
10	The Old Gray Mare	The Old Gray Mare		
11	American Patrol	American Patrol		
	Christmas Is Coming	Christmas Coming		
	Sippin' Cider Through A Straw	Sipping Cider		
14	Christmas Sound	Christmas Sound		
	On London Bridge	On London Bridge		
	LDEN & POP	Lloupo of Disir -		
	House Of The Rising Sun	House of Rising		
17	The Blue Bells Of Scotland	The Blue Bells		
18	Beautiful Dreamer	Beautiful Dreamer		
19	It's Been A Long, Long Time	Been a Long Time		
20	O Sole Mio	O Sole Mio		
21	Der Deitcher's Dog	Der Deitcher's Dog		
22	Joy To The World	Joy to the World		
23	Silent Night	Silent Night		
24	Ave Maria	Ave Maria		
25	Five Hundred Miles	Five Hundred Mil		
	Happy New Year	Happy New Year		
27	It's Beginning To Look A Lot Like	Like Christmas		
	Christmas			
28	Jeanie With The Light Brown Hair	Jeanie		
29	Music Box Dancer	Music Box Dancer		
30	Go Tell It On The Mountain	Tell it on Mountain		
31	Entertainer	Entertainer		
32	Annie Laurie	Annie Laurie		
33	Rumba Romance	Rumba Romance		
34	The Last Rose Of Summer	Rose of Summer		
	The Old King Cole	The Old King Cole		
	Z & FUSION			
36	Samba In June	Samba in June		
37	Funk	Funk		
	I Can	I Can		
	Sea Shore	Sea Shore		
40	Guitar&Saxphone	Guitar&Saxphone		
41	The Hip Hop's Night	HipHop's Night		
42	Blue Lunch	Blue Lunch		
43	Cobweb	Cobweb		
44	Wine	Wine		
45	Jazz Old Man	Jazz Old Man		
46	Dark Eyes	Dark Eyes		
47	Carlos	Carlos		
48	Sad	Sad		
PIA	NO			
49	Lyrical Rondo	Lyrical Rondo		
50	Rialto Ripples (Rag)	Rialto Ripples (Rag)		
51	Neapolitan Song	Neapolitan Song		
52	Waltzes	Waltzes		
	Turkish March	Turkish March		
53				
53 54	Schos Doll's Dance No. 2	Doll's Dance No.2		

55	Minuet In D Major	Minuet in D Major	
56	Inquietude	Inquietude	
57	Italian Polka	Italian Polka	
58	Moment Musical	Moment Musical	
59	Prelude In C-Sharp Major	Prelude in C-Sharp Maj	
60	The Happy Farmer	The Happy Farmer	
61	The Rag-Time Dance	The Rag-Time Dance	
62	Piano Sonata In C Major, K.330. III	Sonata K.330.III	
63	Mazurka	Mazurka	
64	Prelude In E Major	Prelude in E Major	
65	Piano Sonata In A Major, K.331. I	Sonata K.331.I	
66	Waltz For Piano In g-Sharp Minor	Waltz in g-Sharp	
67	Gavotte	Gavotte	
68	L' Arabesque	L' Arabesque	
69	Austria Variation	Austria Variation	
70	Schos Doll's Dance No. 7	Doll's Dance No.7	
71	To A Wild Rose	To a Wild Rose	
72	Gavotte I	Gavotte I	
73	Waltz	Waltz	
74	Minuet In G Major (BWV Anh. 116)	Minuet in G 2	
75	Innocence	Innocence	
76	Tchaikovsky Waltz	Tchaikovsky Waltz	
77	Salut d' Amour	Salut d' Amour	
78	Barcarolle	Barcarolle	
79	Robot Doll	Robot Doll	
80	Consolation	Consolation	
81	2-Part Invention #13 In A Minor.B.W. lii	Invention A 2 Voix	
82	Minuet In G Major (BWV Anh. 114)	Minuet in G 1	
83	Barcarolle	Barcarolle	
84	Norwegian Dance No.2	Norwegian Dance No.2	
85	Moseta Dance	Moseta Dance	
86	The Small Gathering	The Small Gathering	
87	The Return	The Return	
88	The Wagtail	The Wagtail	
89	Bulie Dance	Bulie Dance	
90	Tender Blossom	Tender Blossom	

### Demo List

No.	Demo Name	LCD Name
1	Demo1	Demo1
2	Demo2	Demo2
3	Demo3	Demo3

Chord Name (Abbreviation)	Normal Voicing	Chord	Display
Major [M]	1-3-5	С	С
Major sixth [6]	1-(3)-5-6	C6	C6
Major seventh [M7]	1-3-(5)-7	CM7	CM7
Major seventh sharp eleventh [M7#11]	1-(2)-3-#4-(5)-7	CM7#11	CM7#11
Major add ninth [Madd9]	1-2-3-5	Cmadd9	CM(9)
Major ninth [M9]	1-2-3-(5)-7	CM9	CM7(9)
Major sixth add ninth [6 9]	1-2-3-(5)-6	C6 9	C6(9)
Augmented [aug]	1-3-#5	Caug	Caug
Minor [m]	1-b3-5	Cm	Cm
Minor sixth [m6]	1-b3-5-6	Cm6	Cm6
Minor seventh [m7]	1-b3-(5)-b7	Cm7	Cm7
Minor seventh flatted fifth [m7b5]	1-b3-b5-b7	Cm7b5	Cm7b5
Minor add ninth [madd9]	1-2-b3-5	Cmadd9	Cm(9)
Minor ninth [m9]	1-2-b3-(5)-b7	Cm9	Cm7(9)
Minor eleventh [m11]	1-(2)-b3-4-5-(b7)	Cm11	Cm7(11)
Minor major ninth [mM7]	1-b3-(5)-7	CmM7	CmM7
Minor major ninth [mM9]	1-2-b3-(5)-7	CmM9	CmM7(9)
Diminished [dim]	1-b3-b5	Cdim	Cdim
Diminished seventh [dim7]	1-b3-b5-6	Cdim7	Cdim7
Seventh [7]	1-3-(5)-b7	C7	C7
Seventh suspended fourth [7sus4]	1-4-5-b7	C7sus4	C7sus4
Seventh flatted fifth [7b5]	1-3-b5-b7	C7b5	C7b5
Seventh ninth [7 9]	1-2-3-(5)-b7	C7 9	C7(9)
Seventh sharp evelenth [7#11]	1-2-3-#4-(5)-b7 or 1-(2)-3-#4-5-b7	C7#11	C7(#11)
Seventh thirteenth [7 13]	1- 3-(5)-6-b7 or 2- 3-5-6-b7	C7 13	C7(13)
Seventh flatted ninth [7b9]	1-b2-3-(5)-b7	C7b9	C7(b9)
Seventh flatted thirteenth [7b13]	1-3-5-b6-b7	C7b13	C7(b13)
Seventh sharp ninth [7#9]	(1)-#2-3-(5)-b7	C7#9	C7(#9)
Major seventh augmented [M7aug]	1-3-#5-7	CM7aug	CM7aug
Seventh augmented [7aug]	(1)-3-#5-b7	C7aug	C7aug
Suspended fourth [sus4]	1-4-5	Csus4	Csus4
One plus two plus five [1+2+5]	1-2-5	C1+2+5	С

### **MIDI Implementation Chart**

Function		Transmitted	Recognized	Remarks
Basic	Default	1ch	ALL	
Channel	Changed	1-16ch	1-16ch	
	Default	×	3	
Mode	Messages	×	3	
	Altered	********	×	
Note	Note	0—127	0—127	
Number	:True voice	*******	0—127	
Velocity	Note on	○ 9nH,V=1-127	○ 9nH,V=1-127	
-	Note off	× (9nH,V=0)	○(9nH,V=0; 8nH,V=0-127)	
After	key's	×	×	
Touch	Ch's	×	×	
Pitch Bend		×	0	
Control	0	0	0	Bank Select
Change	1	×	0	Modulation
-	5	×	0	Portamento Time
	6	0	0	Data Entry
	7	0	0	Volume
	10	×	0	Pan
	11	×	0	Expression
	64	0	0	Sustain Pedal
	65	×	0	Portamento ON/OFF
	66	0	0	Sostenuto Pedal
	67	0	0	Soft Pedal
	80	×	×	Reverb Program
	81	×	×	Chorus Program
	91	0	0	Reverb Level
	93	0	0	Chorus Level
	120	×	0	All Sound Off
	121	×	×	Reset All Controllers
	123	0	0	All Notes Off
Program		0	0	
Change	:true	******	0-127	
System Exc	lusive	×	0	
System	:SongPosition	×	×	
Common	:Song Select	×	×	
	:Tune	×	×	
System	:Clock	0	×	
, Real Time	:Commands	×	×	
Aux	:LOCAL ON/OFF	×	×	
Messages	:Active sense	0	0	
	:Reset	×	0	
Notes:		1	1	

• Mode 1: OMNI ON, POLY

• Mode 3: OMNI OFF, POLY

Mode 2: OMNI ON, MONO

• Mode 4: OMNI OFF, MONO

∘: YES ×: NO

#### WEEE-Declaration / Disposal

Your product is designed and manufactured with materials and components of high quality, which are recyclable and can be reused. The symbol means that your product should be disposed of separately from household waste when it reaches its end of life. Please dispose of this equipment at your local collection point or recycling center. Please help to protect the environment in which we all live.

All specifications and appearances are subject to change without notice. All information was correct at time of printing. Musikhaus Kirstein GmbH does not guarantee for the accuracy or completeness of any description, photograph or statement contained in this manual. Printed colors and specifications may vary slightly from product. Products from Musikhaus Kirstein GmbH are only sold through authorized dealer. Distributors and dealers are not agents of Musikhaus Kirstein GmbH and have no authority to bind Musikhaus Kirstein GmbH legally in any way. This manual is protected by copyright. Any copying or reprint, even in excerpts, is only allowed with written consent of Musikhaus Kirstein GmbH. The same applies to reproduction or copying of images, even in altered

form.

SIMPLIFIED EU DECLARATION OF CONFORMITY

Herewith Musikhaus Kirstein GmbH declares that the device/radio unit [Classic Cantabile GP-A 810] is in compliance with the EU directive 2014/53/EU. You can download the EC declaration of conformity for this item under download link: http://www.kirstein.de/docs/Konformitaetserklaerung/CE\_Konformitaetserklaerung\_00055903.pdf

# **G KIRSTEIN.de**

Musikhaus Kirstein GmbH Bernbeurener Str. 11 86956 Schongau – Germany Telefon/Phone: 0049-8861-909494-0 Telefax/Fax: 0049-8861-909494-19

